# Basic Revenue Distribution
# Pre-Session
# Worksheet 101

Gene Hughes, State Controller's Office
Don Lowrie, Judicial Council

1

## Instruction Goals and Expectations

Provide information on basic concepts and terms regarding distributions necessary to complete distribution worksheets.

Using the distribution worksheet attendees will learn step-by-step how to:

| | |
|---|---|
| Work through a case study using a standard distribution. | Change information on the case to see the effect on the distribution. |

2

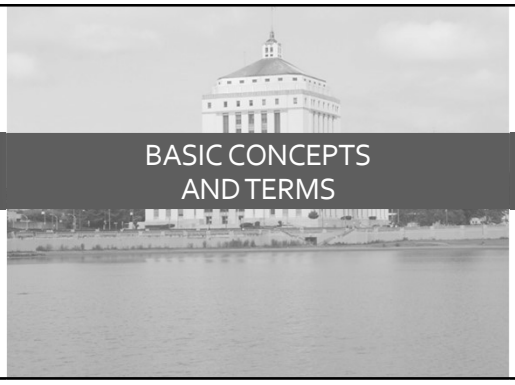

## BASIC CONCEPTS AND TERMS

3

## Standard Criminal/Traffic Fine Equation

Base Fine + Base Fine Enhancements
=
**Total Base Fine**
+
State and Local Penalties
=
**Initial Penalty**
+
Surcharge, Fees, and Assessments
=
**Total Bail or Fine**

4

## Base Fine or Base Bail

The amount from which the additional penalties and surcharge required by Penal Code § 1465.7 are calculated.

Total bail shall not exceed statutory limits and minimum statutory amounts must be imposed.

The 'fine' amount of the total bail shall not exceed the limitations specified by statute.
UB&PS Section IV, pg. vii

5

## Countywide Bail Schedules

The Council is not the only entity required to publish a bail schedule.

Each individual court is required to prepare, adopt and annually revise a uniform countywide schedule of bail for all bailable felony offenses and for all misdemeanor and infraction offenses, except Vehicle Code infractions.

Thus, while the Council is required to publish the traffic infraction schedule, the counties are responsible for all others.

Rule 4.102 additionally requires that, when performing those duties, counties "give consideration to the (UBPS) approved by the Judicial Council."

After adopting their countywide bail schedule, courts must send a copy of their countywide schedule to the Council "with a report stating how the revised schedule differs from the (UBPS)."

6

## Base Fine Enhancements

**Enhancement for Prior Vehicle Code (VC) Convictions**
UB&PS section VII, pg. viii

- $10 may be added to the base fine for each "prior" conviction within 36 months of the new offense. Both the current and "prior" offense must be a moving violation where a "point" was assigned per VC § 12810 or VC § 12810.2. The $10 prior enhancements are assessed for each prior violation on a single count (assessed only once per case). Prior enhancements do not apply to traffic school cases. (Distinguished from VC § 40508.6)

**Health & Safety Code (H&S) § 11372.5 - Criminal Lab Fee**
Trial Court Revenue Distribution Guidelines (*Guidelines*)

- Base fine enhancement of $50 for each violation of the H&S code under subdivision (b).

**H&S § 11372.7 - County Drug Program Fee**
*Guidelines*

- Base fine enhancement of up to $150 for each violation of Health &Safety Code sections 11350 through 11392 except H&S § 11357(b).

7

## 2% State Court Automation

- Government Code § 68090.8 - 2% State Court Automation *Guidelines*
  - Transferred from all fines, penalties, and forfeitures (not on surcharges or fees) collected in criminal cases.
  - So, referring to our equation, 2% applies to the:
    - Base fine
    - Base fine enhancement
    - State and local penalties

8

## State Surcharge

- PC § 1465.7 – 20% State Surcharge *Guidelines*
  - 20% state surcharge is calculated on total **base fines.**
  - The state surcharge is **NOT** calculated on State and local penalties (PC § 1464, GC § 70372, and GC § 76000.)
  - The GC § 68090.8 2% state court automation is **NOT** applicable to the state surcharge.

9

## State and Local Penalties

- These penalties are calculated using the "Per 10, or part of 10" factor from a **ROUNDED UP** base fine.
- State and Local Penalties UB&PS Section III A, pg. iii
  - PC § 1464 State penalty = $10 per 10
  - GC § 76104.6 County DNA Identification Fund penalty = $1 per 10
  - GC § 76104.7 state DNA Identification Fund additional penalty = $4 per 10
  - GC § 70372(a) state court facilities construction penalty = $5 per 10
  - GC § 76000(a) county penalty *per board of supervisors' resolution* = up to $7 per 10
  - GC § 76000.5 emergency medical services (EMS) additional penalty *per board of supervisors' resolution* = $2 per 10

10

## Board of Supervisors Resolution

Is there a list of assessments requiring a BOS resolution?

If I do not have one, should I assess?

How to obtain a BOS Resolution

11

## State and Local Penalties

**PC § 1464 - State Penalty** *Guidelines*

- A penalty of $10 per $10 (or part of $10) upon every fine, penalty, or forfeiture imposed - 70% goes to the State and 30% goes to the County.

**GC § 76000 (a) & (e) - County Penalties** *Guidelines*

- A penalty of up to $7 per $10 (or part of $10) upon every fine, penalty, or forfeiture imposed (BOS).
- Board resolution specifies distribution to the following local funds:
  GC § 76100 Courthouse Construction Fund;
  GC § 76101 Criminal Justice Facilities Fund;
  GC § 76102 Auto Fingerprint ID Fund;
  GC § 76103 Forensic Lab Fund;
  GC § 76104 EMS Fund;
  GC § 76104.5 DNA ID Fund; and/or
  GC § 76105 Special Purpose Fund.
- If responsibility for facilities transferred to State and **NO** bonded indebtedness remains, the penalty amount follows GC § 76000(e).

12

## Transfer/ No Bonded Indebtedness

- Bonded Indebtedness – this is a debt that is secured by an issued bond with the monies received to be used to pay for Court Facilities.
- If the responsibility for one or more facilities has not transferred to the state, the revenues collected in the County's Courthouse Construction Funds will shift proportionally based on the square footage of the space that the County has transferred to the State.
  - For Example: if 75% of the County's Court Facility space transfers to the state and the revenues is not tied to bonded indebtedness on any of the Court Facilities, then 75% of the local courthouse construction fund would also transfer to the state.
- When this occurs, this affects how funds are collected under GC § 76000(a) or GC § 76000(e).

Additional Information can be found under GC § 70375.

13

## Additional Penalties

**GC § 76104.6 - DNA Identification Penalty** *Guidelines*

- Additional penalty of $1 per $10 (or part of $10) for every fine, penalty, or forfeiture imposed.
- Assessed on all criminal offenses.
- County transfers 25% to State each quarter.

**GC § 76104.7 - DNA Identification Penalty** *Guidelines*

- Additional penalty of $4 per $10 (or part of $10) for every fine, penalty, or forfeiture imposed.
- Assessed on all criminal offenses (for violations after June 27, 2012.)
- County to transfer 100% to State.

14

## Additional Penalties

| | |
|---|---|
| GC § 70372 (a) - Court Construction Penalty *Guidelines* | Additional penalty of $5 per 10 (or part of $10) upon every fine, penalty, or forfeiture imposed. Distributed to the State CFCF. |
| GC § 76000.5 - Emergency Medical Services (EMS) *Guidelines* | Additional penalty assessment of $2 per 10 (or part of $10) of the base fine (board of supervisors' resolution). Distributed to the County Maddy EMS Fund. |

15

## Fees and Assessments

PC § 1465.8 – Court Operations Assessment *Guidelines*

- $40 assessed on every conviction for a criminal offense, including a traffic offense, except parking offenses as defined in subdivision (i) of Penal Code section 1463.
- "Conviction" includes the confidential conviction of a traffic violation on the condition that the defendant attend a court-ordered traffic violator school.
- 100% distribution to State TCTF.

GC § 70373 – Criminal Conviction Assessment *Guidelines*

- $30 assessed for each *felony/misdemeanor* conviction, **or**
- $35 assessed for each *infraction* conviction (including confidential conviction for completion of traffic school.)
- 100% distribution to State CFCF

16

## Fees and Assessments

- VC § 42006 -Night Court Special Assessment *Guidelines*
  - Vehicle Code or local ordinance adopted where the court conducts night or weekend court sessions for traffic offenses.
  - Court may levy a $1 special assessment per fine, forfeiture, and traffic violator school fee imposed.
  - When facilities have transferred w/o bonded indebtedness, the $1 special assessment goes to the State.
  - Non-parking violations

17

## Recap of the Standard Criminal/Traffic Fine Equation/Formula

Base Fine + Base Fine Enhancements
=
**Total Base Fine**
+
State and Local Penalties
=
**Initial Penalty**
+
Surcharge, Fees, and Assessments
=
**Total Bail or Fine**

18

## Preparing for Distributions

19

## Preparing for Distributions

1. **Gather case information:**
   - Codes violated
   - Violation date and conviction date
   - Arresting agency (county, city, CHP)
   - Disposition on each count (conviction, traffic school)
   - Base fine and enhancements *(how much was assessed)*
   - Prior violations
2. **Obtain County Board of Supervisors' resolutions**
3. **Determine other factors**

20

20

## Gathering Case Information

**Case Information**:

- Violation Date = 9/16/2024
- Disposition Date = 11/21/2024
- Arresting Agency = El Cajon Police Department
  *% Split between County and City*
  *(Refer to PC § 1463.002)*
- Violation = VC § 22349(b); 1-15 MPH Over 55 MPH Limit
- Violation Type = Infraction
- Disposition = Bail Forfeiture

**Local County BOS Penalties:**

- LCCF = $0.75
- LCJF = $0.75
- EMS = $5.00
- DNA = $0.00
- Auto Fingerprint = $0.50
- Additional EMS = $2

**Court Fees:**

- PC § 1465.8 – Court Ops Assessment = $40
- GC § 70373 – Criminal Conviction Assessment = $35
- Night Court Fee = $1

21

21

[redacted]

*Resources & Links*

DISTRIBUTION WORKSHEETS

[redacted]

Court & County SMEs

[redacted]

# RESOURCES

CROSSWALK

Breakout Sessions
Case studies/worksheets

JCC, SCO and FTB staff

**Uniform Bail & Penalty Schedules**

**PowerPoint Presentations**

**http://www.courts.ca.gov/revenue-distribution.htm**

22

## Uniform Bail & Penalty Schedule

Violation Code ⇩ Section

Violation Description ⇩ Offense

TRAFFIC INFRACTION FIXED PENALTY SCHEDULE
(*See Preface, Section III) (**See Preface, Section IV)
(Vehicle Code)

| Section | Notes | Offense | Base Fine Fee | State PA* | County PA*10 | DNA PA* | Court PA*10 | Surcharge* | EMS PA*10 | Fine Surcharge & PA Subtotal | Court OPS | Conv. Assess | Night Court | TAP Fee | Total Bail **Fee | Category | DMV Points |
|---|---|---|---|---|---|---|---|---|---|---|---|---|---|---|---|---|---|
| | | | 1.00 | 10.10 | 7 | | 5.10 | 5 | 20% | 2 | | 40 | 35 | 1 | 0 | | |
| 22349 | (b) | Speeding ≥ 26 MPH Over 55 MPH Limit | 100 | 100 | 70 | | 50 | 50 | 20 | 20 | 410 | 40 | 35 | 1 | 0 | 486 | 4a | 1 |
| 22349 | (b) | Speeding 1–15 MPH Over 55 MPH Limit | 35 | 40 | 28 | | 20 | 20 | 7 | 8 | 158 | 40 | 35 | 1 | 0 | 234 | 4a | 1 |
| 22349 | (b) | Speeding 16–25 MPH Over 55 MPH Limit | 70 | 70 | 49 | | 35 | 35 | 14 | 14 | 287 | 40 | 35 | 1 | 0 | 363 | 4a | 1 |

23

## Leginfo

24

## Guidelines



**Table 1 — General Distribution of Fines and Forfeitures under PEN 1463.001**

All criminal fines and forfeitures (except parking) without a specific distribution in statute are distributed pursuant to PEN 1463.001. Be advised that most statutes do not designate a specific distribution and are not separately listed in the Guidelines.

As stated in PEN 1463(l), "total fine or forfeiture" for purposes of distribution under PEN 1463.001 includes "the total amount of bail forfeited or deposited as cash bail subject to forfeiture."

The special distribution for bail increases, pursuant to PEN 1463.28, applies to city arrest violations, but does not apply to county arrest violations within the specified counties.

The California Attorney General's Office has clarified that changes in PEN 1214 do not allow a county to charge interest on delinquent and/or unpaid fines. In *People v. Sutter Street Ry. Co*, 129 Cal. 545 (1900), the California Supreme Court held that interest was not allowed because the fine was for the purpose of punishment rather than for compensating for loss or damage. Furthermore, the absence of a specific distribution for interest indicates that the Legislature did not intend criminal judgment fines to bear interest.

The following apply to the fines and forfeitures in Table 1:

- State and local penalties;
- 2% deposit for automation; and
- State surcharge.

25

## Guidelines



**Table 1**
**General Distribution of Fines and Forfeitures under PEN 1463.001**

| Code Section | Violation | Arresting Officer | Jurisdiction/ Highway Where the Violation Occurred | Distribution | Fund/ Identification | Applicable Code Section | Priority of Installment Payments |
|---|---|---|---|---|---|---|---|
| PEN 1463.001 — General Distribution of Base Fines and Forfeitures Collected for Crimes (no specific distribution)<br>*Also see PEN 1203.1* | Various | California Highway Patrol | Outside the limits of a City (i.e., "County arrest"). Immaterial. | 100% to the County. | Proper funds of the County. | PEN 1463.001(b)(2), RTC 19282 | 2 or N/A – For Forfeited Bail Bond Forfeitures |
| | | County officer or state officer | | | | | |
| | | California Highway Patrol | Within the limits of a City, District, Authority, or other local agency (i.e., "City arrest"). Immaterial. | To the County: Scheduled % from PEN 1463.002, pursuant to PEN 1463.28. | Proper funds of the County. | PEN 1463.001(b)(3), PEN 1463.002, PEN 1463.28, RTC 19282, VEH 42200* | |
| | | City officer (includes San Francisco), employee of a city, district, authority, or other local agency authorized to make arrests or issue notices to appear or notices of violation that may be filed in court. | | Balance to the City, District, Authority or other local agency. | City - Vehicle Code violations: Traffic Safety Fund. City - All other codes: not specified. District, Authority or other local agency: not specified. | *applies only to misdemeanors | |

26

## How does the Crosswalk work?

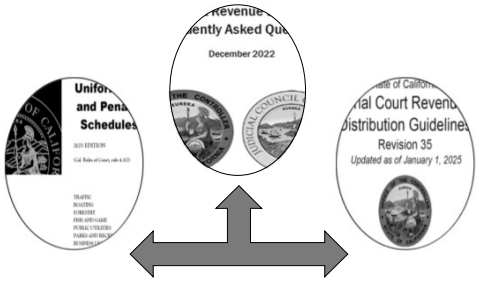


27

27

JUDICIAL COUNCIL OF CALIFORNIA

CROSSWALK BETWEEN TRIAL COURT REVENUE DISTRIBUTION GUIDELINES, THE UNIFORM BAIL & PENALTY SCHEDULES, AND FAQ's

The codes and any guidance contained in this document, Trial Court Revenue Distribution Guidelines, the Uniform Bail and Penalty Schedules, and distribution templates are subject to the effective dates as stated in the specific sections. Refer to the current code to ensure the most current language is implemented.

**Table 1 - General Distribution of Fines and Forfeitures Under PC 1463.001**

| Trial Court Revenue Distribution Guidelines (Rev 34) 1-1-2024 | | | | | | Uniform Bail & Penalty Schedules 2024 | |
|---|---|---|---|---|---|---|---|
| Index | | Code Section | Code Description | Violation | FAQ | Description | Pg. |
| 1.1 | 1 | PEN 1463.001 | Table 1 - General Distribution of Base Fines and Forfeitures Collected for Crimes | Various (no specific distribution) | A13, A21-22, A33, C8, C9, C10, C18, C32, C84 | Not listed | |

www.courts.ca.gov/revenue-distribution.htm

28

28

## FAQ Search: Jurisdiction

| | | | | | |
|---|---|---|---|---|---|
| A | 21 | Jurisdiction | April 1, 2013 | Q | When a police officer who is employed by one city writes a ticket in another city, which city has jurisdiction?<br>For example, when a police officer of City A writes a ticket in City B, which city gets the money—City A, as that officer's employer, or City B, in whose jurisdiction the officer wrote the ticket?<br>Please clarify whether we should distribute based on the location of an arrest when distributing per Penal Code section 1463.001. We have agencies that frequently do traffic enforcement in jurisdictions other than their own. |
| | | | | A | Unless otherwise specified by law, the arresting agency. In the example above, distribution would be to the arresting agency, City A (53 Ops.Cal.Atty.Gen. 29 (1969)). |

29

29

## Distribution Spreadsheets

**Disclaimer: All spreadsheets have been updated to reflect what we believe are the statutes in effect as of the date of recording.. Thus, they are subject to change based on laws that are effective after today's training. These spreadsheets are used for testing and review and not configuration work.**

**Be sure the fines, penalties, and fees reflect the statutes in effect for the period reviewed.**

30

30

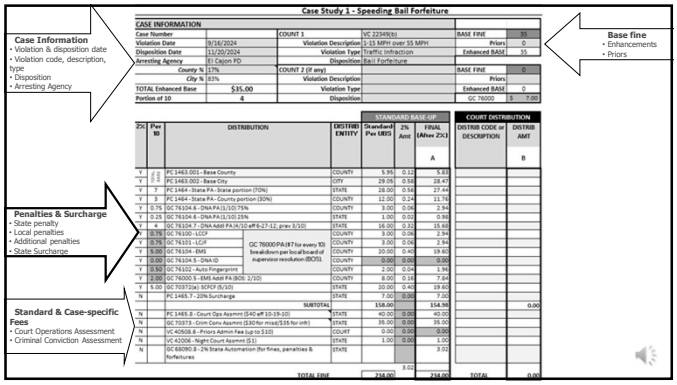


31

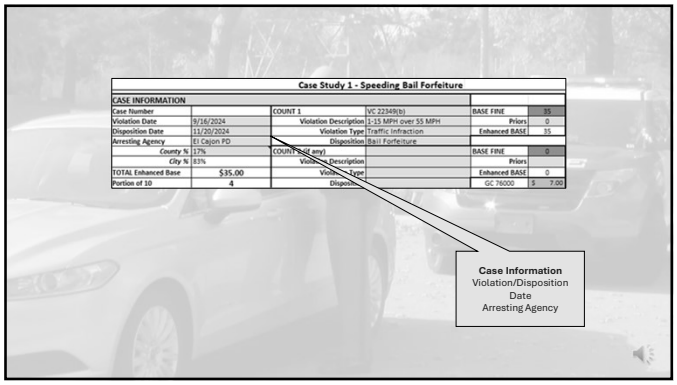


32

## County and City % Split Information

**Penal Code § 1463.002**

| San Diego | |
|---|---|
| Carlsbad | 8 |
| Chula Vista | 23 |
| Coronado | 25 |
| Del Mar | 8 |
| **El Cajon** | **17** |
| Escondido | 16 |
| Imperial Beach | 8 |
| La Mesa | 23 |
| Lemon Grove | 8 |
| National City | 14 |
| Oceanside | 15 |
| San Marcos | 8 |
| Vista | 8 |
| San Diego | 6 |
| County percentage | 25 |

33

## County and City % Split Information *Applied*

| | |
|---|---|
| **Case Number** | |
| **Violation Date** | 9/16/2024 |
| **Disposition Date** | 11/20/2024 |
| **Arresting Agency** | El Cajon PD |
| ***County %*** | 17% |
| ***City %*** | 83% |

**Enter the Percentage identified into the County Line*

34

## Base Fine and Enhancements

Enter Base Fine Here

Enter Violation Information Here

Enter Priors Here

| Case Study 1 - Speeding Bail Forfeiture | | | | | |
|---|---|---|---|---|---|
| CASE INFORMATION | | | | | |
| Case Number | | COUNT 1 | VC 22349(b) | BASE FINE | 35 |
| Violation Date | 9/16/2024 | Violation Description | 1-15 MPH over 55 MPH | Priors | 0 |
| Disposition Date | 11/20/2024 | Violation Type | Traffic Infraction | Enhanced BASE | 35 |
| Arresting Agency | El Cajon PD | Disposition | Bail Forfeiture | | |
| County % | 17% | COUNT 2 (if any) | | BASE FINE | 0 |
| City % | 83% | Violation Description | | Priors | |
| TOTAL Enhanced Base | $35.00 | Violation Type | | Enhanced BASE | 0 |
| Portion of 10 | 4 | Disposition | | GC 76000 | $ 7.00 |

**Base fine**
Bail amount from UB&PS Enhancements

35

TRAFFIC INFRACTION FIXED PENALTY SCHEDULE
(*See Preface, Section III) (**See Preface, Section IV)
(Vehicle Code)

| Section | Notes | Offense | Base Fine/ Fee | State PA* | County PA*10 | DNA PA* | Court PA*10 | Surcharge* | EMS PA*10 | Fine Surcharge & PA Subtotal | Court O/S | Crim. Assess | Night Court | TAP Fee | Total Bail **Fee | Category | DMV Points |
|---|---|---|---|---|---|---|---|---|---|---|---|---|---|---|---|---|---|
| | | | 1.00 | 10.10 | 7 | | 5.10 | 5 | 20% | 2 | | 40 | 35 | 1 | 0 | | |
| 22349 | (a) | Speeding ≥ 26 MPH Over 65 MPH Limit | 100 | 100 | 70 | | 50 | 50 | 20 | 20 | 410 | 40 | 35 | 1 | 0 | 486 | 4a | 1 |
| 22349 | (a) | Speeding 1–15 MPH Over 65 MPH Limit | 35 | 40 | 28 | | 20 | 20 | 7 | 8 | 158 | 40 | 35 | 1 | 0 | 254 | 4a | 1 |
| 22349 | (a) | Speeding 16–25 MPH Over 65 MPH Limit | 70 | 70 | 49 | | 35 | 35 | 14 | 14 | 287 | 40 | 35 | 1 | 0 | 363 | 4a | 1 |
| 22349 | (b) | Speeding ≥ 26 MPH Over 55 MPH Limit | 100 | 100 | 70 | | 50 | 50 | 20 | 20 | 410 | 40 | 35 | 1 | 0 | 486 | 4a | 1 |
| 22349 | (b) | Speeding 1–15 MPH Over 55 MPH Limit | 35 | 40 | 28 | | 20 | 20 | 7 | 8 | 158 | 40 | 35 | 1 | 0 | 254 | 4a | 1 |
| 22349 | (b) | Speeding 16–25 MPH Over 55 MPH Limit | 70 | 70 | 49 | | 35 | 35 | 14 | 14 | 287 | 40 | 35 | 1 | 0 | 363 | 4a | 1 |
| 22350 | | <2 Unsafe Speed for Prevailing Conditions ≥ 26 MPH Over Limit | 100 | 100 | 70 | | 50 | 50 | 20 | 20 | 410 | 40 | 35 | 1 | 0 | 486 | 4a | 1 |
| 22350 | | <2 Unsafe Speed for Prevailing Conditions 1–15 MPH Over Limit | 35 | 40 | 28 | | 20 | 20 | 7 | 8 | 158 | 40 | 35 | 1 | 0 | 254 | 4a | 1 |
| 22350 | | <2 Unsafe Speed for Prevailing Conditions 16–25 MPH Over Limit | 70 | 70 | 49 | | 35 | 35 | 14 | 14 | 287 | 40 | 35 | 1 | 0 | 363 | 4a | 1 |

Base fine used in worksheet to calculate additional penalties and surcharges

Subtotal includes base fine plus penalty assessments and surcharge

Total includes court operations, criminal conviction, and night court assessments

36




| 2% | Per 10 | DISTRIBUTION | | DISTRIB ENTITY | STANDARD BASE-UP Standard-Per UBS | 2% Amt | FINAL (After 2%) |
|---|---|---|---|---|---|---|---|
| Y | | PC 1463.001 - Base County | | COUNTY | 5.95 | 0.12 | 5.83 |
| Y | | PC 1463.002 - Base City | | CITY | 29.05 | 0.58 | 28.47 |
| Y | 7 | PC 1464 - State PA - State portion (70%) | | STATE | 28.00 | 0.56 | 27.44 |
| Y | 3 | PC 1464 - State PA - County portion (30%) | | COUNTY | 12.00 | 0.24 | 11.76 |
| Y | 0.75 | GC 76104.6 - DNA PA (1/10) 75% | | COUNTY | 3.00 | 0.06 | 2.94 |
| Y | 0.25 | GC 76104.6 - DNA PA (1/10) 25% | | STATE | 1.00 | 0.02 | 0.98 |
| Y | 4 | GC 76104.7 - DNA Addl PA (4/10 eff 6-27-12; prev 3/10) | | STATE | 16.00 | 0.32 | 15.68 |
| Y | 0.75 | GC 76100 - LCCF | GC 76000 PA ($7 for every 10) breakdown per local board of supervisor resolution (BOS). | COUNTY | 3.00 | 0.06 | 2.94 |
| Y | 0.75 | GC 76101 - LCJF | | COUNTY | 3.00 | 0.06 | 2.94 |
| Y | 5.00 | GC 76104 - EMS | | COUNTY | 20.00 | 0.40 | 19.60 |
| Y | 0.00 | GC 76104.5 - DNA ID | | COUNTY | 0.00 | 0.00 | 0.00 |
| Y | 0.50 | GC 76102 - Auto Fingerprint | | COUNTY | 2.00 | 0.04 | 1.96 |
| Y | 2.00 | GC 76000.5 - EMS Addl PA (BOS: 2/10) | | COUNTY | 8.00 | 0.16 | 7.84 |
| Y | 5.00 | GC 70372(a): SCFCF ($/10) | | STATE | 20.00 | 0.40 | 19.60 |
| N | | PC 1465.7 - 20% Surcharge | | STATE | 7.00 | 0.00 | 7.00 |
| | | | SUBTOTAL | | 158.00 | | 154.98 |
| N | | PC 1465.8 - Court Ops Assmnt ($40 eff 10-19-10) | | STATE | 40.00 | 0.00 | 40.00 |
| N | | GC 70373 - Crim Conv Assmnt ($30 for misd/$35 for infr) | | STATE | 35.00 | 0.00 | 35.00 |
| N | | VC 40508.6 - Priors Admin Fee (up to $10) | | COURT | 0.00 | 0.00 | 0.00 |
| N | | VC 42006 - Night Court Assmnt ($1) | | STATE | 1.00 | 0.00 | 1.00 |
| N | | GC 68090.8 - 2% State Automation (for fines, penalties & forfeitures | | STATE | | | 3.02 |
| | | | | | | 3.02 | |
| | | | TOTAL FINE | | 234.00 | | 234.00 |

37

## Local Penalty: Select County

| Please choose the county: | San Diego |
|---|---|
| Test for Local Penalties | |
| Has the county transferred responsibility for court facilities to the State? | Yes |
| Has county paid off all indebtedness for court facilities? | Yes |
| **GC 76000 Local Penalties for San Diego County** | **$ 7.00** |

| County | GC 76000 ($) |
|---|---|
| Riverside | $4.50 |
| Sacramento | $5.00 |
| San Benito | $5.00 |
| San Bernardino | $5.00 |
| **San Diego** | **$7.00** |
| San Francisco | $6.99 |
| San Joaquin | $5.75 |
| San Luis Obispo | $5.00 |
| San Mateo | $4.75 |
| Santa Barbara | $3.50 |
| Santa Clara | $5.50 |
| Santa Cruz | $7.00 |
| Shasta | $3.50 |

Local Penalties | Case 1 Speeding | Case 1.2 Speeding w Prior

Select the County from Drop-down List

38

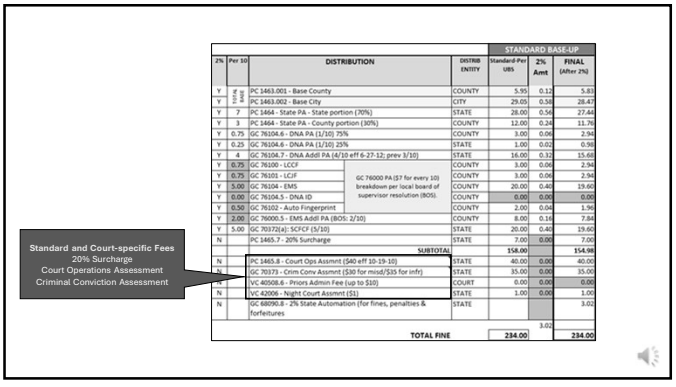


| 2% | Per 10 | DISTRIBUTION | | DISTRIB ENTITY | STANDARD BASE-UP Standard-Per UBS | 2% Amt | FINAL (After 2%) |
|---|---|---|---|---|---|---|---|
| Y | | PC 1463.001 - Base County | | COUNTY | 5.95 | 0.12 | 5.83 |
| Y | | PC 1463.002 - Base City | | CITY | 29.05 | 0.58 | 28.47 |
| Y | 7 | PC 1464 - State PA - State portion (70%) | | STATE | 28.00 | 0.56 | 27.44 |
| Y | 3 | PC 1464 - State PA - County portion (30%) | | COUNTY | 12.00 | 0.24 | 11.76 |
| Y | 0.75 | GC 76104.6 - DNA PA (1/10) 75% | | COUNTY | 3.00 | 0.06 | 2.94 |
| Y | 0.25 | GC 76104.6 - DNA PA (1/10) 25% | | STATE | 1.00 | 0.02 | 0.98 |
| Y | 4 | GC 76104.7 - DNA Addl PA (4/10 eff 6-27-12; prev 3/10) | | STATE | 16.00 | 0.32 | 15.68 |
| Y | 0.75 | GC 76100 - LCCF | GC 76000 PA ($7 for every 10) breakdown per local board of supervisor resolution (BOS). | COUNTY | 3.00 | 0.06 | 2.94 |
| Y | 0.75 | GC 76101 - LCJF | | COUNTY | 3.00 | 0.06 | 2.94 |
| Y | 5.00 | GC 76104 - EMS | | COUNTY | 20.00 | 0.40 | 19.60 |
| Y | 0.00 | GC 76104.5 - DNA ID | | COUNTY | 0.00 | 0.00 | 0.00 |
| Y | 0.50 | GC 76102 - Auto Fingerprint | | COUNTY | 2.00 | 0.04 | 1.96 |
| Y | 2.00 | GC 76000.5 - EMS Addl PA (BOS: 2/10) | | COUNTY | 8.00 | 0.16 | 7.84 |
| Y | 5.00 | GC 70372(a): SCFCF ($/10) | | STATE | 20.00 | 0.40 | 19.60 |
| N | | PC 1465.7 - 20% Surcharge | | STATE | 7.00 | 0.00 | 7.00 |
| | | | SUBTOTAL | | 158.00 | | 154.98 |
| N | | PC 1465.8 - Court Ops Assmnt ($40 eff 10-19-10) | | STATE | 40.00 | 0.00 | 40.00 |
| N | | GC 70373 - Crim Conv Assmnt ($30 for misd/$35 for infr) | | STATE | 35.00 | 0.00 | 35.00 |
| N | | VC 40508.6 - Priors Admin Fee (up to $10) | | COURT | 0.00 | 0.00 | 0.00 |
| N | | VC 42006 - Night Court Assmnt ($1) | | STATE | 1.00 | 0.00 | 1.00 |
| N | | GC 68090.8 - 2% State Automation (for fines, penalties & forfeitures | | STATE | | | 3.02 |
| | | | | | | 3.02 | |
| | | | TOTAL FINE | | 234.00 | | 234.00 |

39

## Add Local Penalties & Court Fees

GC § 76000
Local (BOS) Penalties

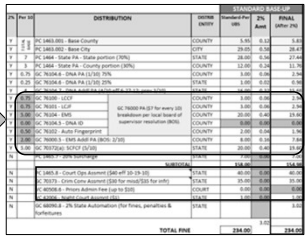

| 2% | Per 10 | DISTRIBUTION | DISTRIB ENTITY | STANDARD BASE-UP: Standard Per Vehicle | 2% Amt | FINAL (After 2%) |
|---|---|---|---|---|---|---|
| Y | 4.85 | PC 1463.001 - Base County | COUNTY | 5.95 | 0.12 | 5.83 |
| Y | | PC 1463.002 - Base City | CITY | 29.05 | 0.58 | 28.47 |
| Y | 7 | PC 1464 - State PA - State portion (70%) | STATE | 28.00 | 0.56 | 27.44 |
| Y | 3 | PC 1464 - State PA - County portion (30%) | COUNTY | 12.00 | 0.24 | 11.76 |
| Y | 0.75 | GC 76104.6 - DNA PA (1/10) 75% | COUNTY | 3.00 | 0.06 | 2.94 |
| Y | 0.25 | GC 76104.6 - DNA PA (1/10) 25% | STATE | 1.00 | 0.02 | 0.98 |
| Y | 4 | GC 76104.7 - DNA Add'l PA (4/10 eff 6-27-12, prev 3/10) | STATE | 16.00 | 0.32 | 15.68 |
| Y | 0.75 | GC 76100 - LCCF | COUNTY | 3.00 | 0.06 | 2.94 |
| Y | 5.00 | GC 76101 - LCJF | COUNTY | 20.00 | 0.40 | 19.60 |
| Y | 5.00 | GC 76104 - EMS | COUNTY | 20.00 | 0.40 | 19.60 |
| Y | 0.00 | GC 76104.3 - DNA ID | COUNTY | 0.00 | 0.00 | 0.00 |
| Y | 0.50 | GC 76102 - Auto Fingerprint | COUNTY | 2.00 | 0.04 | 1.96 |
| Y | 2.00 | GC 76000.5 - EMS Add'l PA (BOS: 2/10) | COUNTY | 8.00 | 0.16 | 7.84 |
| Y | 5.00 | GC 70372(a): SCFCF (5/10) | STATE | 20.00 | 0.40 | 19.60 |
| N | | PC 1465.7 - 20% Surcharge | STATE | 7.00 | 0.00 | 7.00 |
| | | | SUBTOTAL | 158.00 | | 154.98 |
| N | | PC 1465.8 - Court Ops Assmnt ($40 eff 10-19-10) | STATE | 40.00 | 0.00 | 40.00 |
| N | | GC 70373 - Crim Conv Assmnt ($30 for mod/$35 for infr) | STATE | 35.00 | 0.00 | 35.00 |
| N | | VC 40508.6 - Priors Admin Fee (up to $10) | COURT | 0.00 | 0.00 | 0.00 |
| N | | VC 42007 - Night Court Assmnt ($1) | STATE | 1.00 | 0.00 | 1.00 |
| N | | GC 68090.8 - 2% State Automation (for fines, penalties & forfeitures | STATE | | | 3.02 |
| | | | | | 3.02 | |
| | | TOTAL FINE | | 234.00 | | 234.00 |

GC § 76000 PA ($7 for every $10 breakdown per local board of supervisor resolution (BOS).

Court/case fees

40

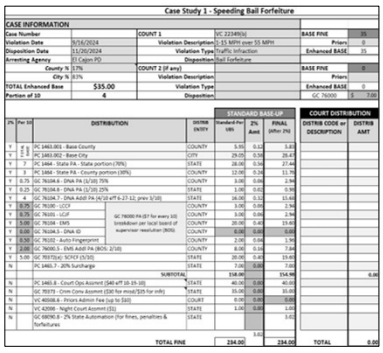

**Case Study 1 - Speeding Bail Forfeiture**

**CASE INFORMATION**

| | | | | | |
|---|---|---|---|---|---|
| Case Number | | COUNT 1 | VC 22349(a) | BASE FINE | 35 |
| Violation Date | 9/16/2024 | Violation Description | 1-15 MPH over 55 MPH | Priors | 0 |
| Disposition Date | 11/20/2024 | Violation Type | Traffic Infraction | Enhanced BASE | 35 |
| Arresting Agency | El Cajon PD | Disposition | Bail Forfeiture | | |
| County % | 17% | COUNT 2 (if any) | | BASE FINE | 0 |
| City % | 83% | Violation Description | | Priors | |
| TOTAL Enhanced Base | $35.00 | Violation Type | | Enhanced BASE | 0 |
| Portion of 10 | 4 | Disposition | | GC 76000 | $ 7.00 |

| 2% | Per 10 | DISTRIBUTION | DISTRIB ENTITY | STANDARD BASE-UP: Standard Per Vehicle | 2% Amt | FINAL (After 2%) | COURT DISTRIBUTION: DISTRIB CODE or DESCRIPTION | DISTRIB AMT |
|---|---|---|---|---|---|---|---|---|
| Y | 4.85 | PC 1463.001 - Base County | COUNTY | 5.95 | 0.12 | 5.83 | | |
| Y | | PC 1463.002 - Base City | CITY | 29.05 | 0.58 | 28.47 | | |
| Y | 7 | PC 1464 - State PA - State portion (70%) | STATE | 28.00 | 0.56 | 27.44 | | |
| Y | 3 | PC 1464 - State PA - County portion (30%) | COUNTY | 12.00 | 0.24 | 11.76 | | |
| Y | 0.75 | GC 76104.6 - DNA PA (1/10) 75% | COUNTY | 3.00 | 0.06 | 2.94 | | |
| Y | 0.25 | GC 76104.6 - DNA PA (1/10) 25% | STATE | 1.00 | 0.02 | 0.98 | | |
| Y | 4 | GC 76104.7 - DNA Add'l PA (4/10 eff 6-27-12, prev 3/10) | STATE | 16.00 | 0.32 | 15.68 | | |
| Y | 0.75 | GC 76100 - LCCF | COUNTY | 3.00 | 0.06 | 2.94 | | |
| Y | 5.00 | GC 76101 - LCJF | COUNTY | 20.00 | 0.40 | 19.60 | | |
| Y | 5.00 | GC 76104 - EMS | COUNTY | 20.00 | 0.40 | 19.60 | | |
| Y | 0.00 | GC 76104.3 - DNA ID | COUNTY | 0.00 | 0.00 | 0.00 | | |
| Y | 0.50 | GC 76102 - Auto Fingerprint | COUNTY | 2.00 | 0.04 | 1.96 | | |
| Y | 2.00 | GC 76000.5 - EMS Add'l PA (BOS: 2/10) | COUNTY | 8.00 | 0.16 | 7.84 | | |
| Y | 5.00 | GC 70372(a): SCFCF (5/10) | STATE | 20.00 | 0.40 | 19.60 | | |
| N | | PC 1465.7 - 20% Surcharge | STATE | 7.00 | 0.00 | 7.00 | | |
| | | | SUBTOTAL | 158.00 | | 154.98 | | 0.00 |
| N | | PC 1465.8 - Court Ops Assmnt ($40 eff 10-19-10) | STATE | 40.00 | 0.00 | 40.00 | | |
| N | | GC 70373 - Crim Conv Assmnt ($30 for mod/$35 for infr) | STATE | 35.00 | 0.00 | 35.00 | | |
| N | | VC 40508.6 - Priors Admin Fee (up to $10) | COURT | 0.00 | 0.00 | 0.00 | | |
| N | | VC 42007 - Night Court Assmnt ($1) | STATE | 1.00 | 0.00 | 1.00 | | |
| N | | GC 68090.8 - 2% State Automation (for fines, penalties & forfeitures | STATE | | | 3.02 | | |
| | | | | | 3.02 | | | |
| | | TOTAL FINE | | 234.00 | | 234.00 | TOTAL | 0.00 |

GC 76000 PA ($7 for every $10 breakdown per local board of supervisor resolution (BOS).

41

## Prior Convictions

The base fine for one Vehicle Code moving violation that is assessed "points" on a current arrest or citation may be enhanced by $10 for each "prior" conviction within 36 months of the new alleged offense. For calculating the enhancement, both the current and "prior" offense must be a moving violation for which a "point" has been assigned per Vehicle Code section 12810 or 12810.2.

A confidential conviction after completion of traffic school is not assigned a point or counted as a prior offense for purposes of enhancing the fine of a subsequent offense. Regardless of the number of moving violation convictions on a citation, only one "prior" per citation shall be counted in determining the enhancement on the current offense.
*Uniform Bail and Penalty Schedule (2025), pg. viii*

42

## Priors: Impact to Calculation

| Case Study 1.2 - Speeding Bail Forfeiture w/ Prior | | | | | |
|---|---|---|---|---|---|
| **CASE INFORMATION** | | | | | |
| **Case Number** | | **COUNT 1** | VC 22349(b) | **BASE FINE** | 35 |
| **Violation Date** | 1/16/2025 | **Violation Description** | 1-15 MPH over 55 MPH | **Priors** | 1 |
| **Disposition Date** | 3/25/2025 | **Violation Type** | Traffic Infraction | **Enhanced BASE** | 45 |
| **Arresting Agency** | El Cajon PD | **Disposition** | Bail Forfeiture | | |
| **County %** | 17% | **COUNT 2 (if any)** | | **BASE FINE** | 0 |
| **City %** | 83% | **Violation Description** | | **Priors** | |
| **TOTAL Enhanced Base** | **$45.00** | **Violation Type** | | **Enhanced BASE** | 0 |
| **Portion of 10** | **5** | **Disposition** | | GC 76000 | $ 7.00 |

43

## Penalties Calculation

| | | | | | | | |
|---|---|---|---|---|---|---|---|
| Y | 0.75 | GC 76100 - LCCF | GC 76000 PA ($7 for every 10) breakdown per local board of supervisor resolution (BOS). | COUNTY | 3.75 | 0.08 | 3.68 |
| Y | 0.75 | GC 76101 - LCJF | | COUNTY | 3.75 | 0.08 | 3.68 |
| Y | 5.00 | GC 76104 - EMS | | COUNTY | 25.00 | 0.50 | 24.50 |
| Y | 0.00 | GC 76104.5 - DNA ID | | COUNTY | 0.00 | 0.00 | 0.00 |
| Y | 0.50 | GC 76102 - Auto Fingerprint | | COUNTY | 2.50 | 0.05 | 2.45 |
| Y | 2.00 | GC 76000.5 - EMS Addl PA (BOS: 2/10) | | COUNTY | 10.00 | 0.20 | 9.80 |
| Y | 5.00 | GC 70372(a): SCFCF (5/10) | | STATE | 25.00 | 0.50 | 24.50 |
| N | | PC 1465.7 - 20% Surcharge | | STATE | 9.00 | 0.00 | 9.00 |
| | | | **SUBTOTAL** | | **199.00** | | **195.20** |

44

## Continuing with Prior Convictions and Moving Violations

| | | | | | |
|---|---|---|---|---|---|
| | PC 1465.8 - Court Ops Assmnt ($40 eff 10-19-10) | STATE | 40.00 | 0.00 | 40. |
| | GC 70373 - Crim Conv Assmnt ($30 for misd/$35 for infr) | STATE | 35.00 | 0.00 | 35. |
| | VC 40508.6 - Priors Admin Fee (up to $10) | COURT | 10.00 | 0.00 | 10. |
| | VC 42006 - Night Court Assmnt ($1) | STATE | 1.00 | 0.00 | 1. |
| | GC 68090.8 - 2% State Automation (for fines, penalties & forfeitures | STATE | | | 3. |
| | | | | 3.80 | |
| | **TOTAL FINE** | | **285.00** | | **285.** |

45

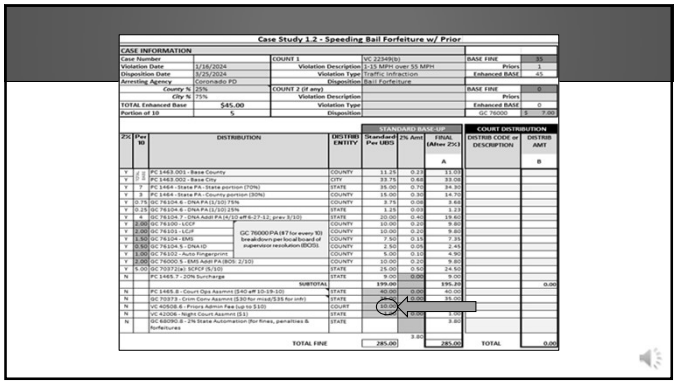


46




47

## Thank You for Watching

If you have any questions, please email us at:
revenuedistribution@jud.ca.gov
localgovpolicy@sco.ca.gov

We look forward to connecting with you virtually in the "live" training sessions!

The registration deadline for the following sessions is April 25, 2025:

- Session A— Basic Distributions
- Session B— Advanced Distributions

48