Juvenile Dependency: Court-Appointed Counsel Funding Allocation Methodology Subcommittee * Review and decisions

September 17, 2015

Review and Decisions Case Counts

| Reviewed: | Department of Social Services/UC Berkeley child welfare case counts JBSIS filling |
|-------------------|--|
| Discussed: | Data quality Option of combining both sources into a single index |
| Data outstanding: | Ratio for number of parent cases to be derived from workload surveys |
| Decisions: | Which data source to use? |
| | If data sources combined, by what percentage? |
| | Parent ratio to use? |
| | Number of years to average case counts? |
| | Other: |

Review and Decisions Average attorney salary

| Reviewed/review: | County counsel salary survey Regional salaries used in current cost model Average salaries from financial survey |
|-------------------|--|
| Discussed: | Revising regions or indexing an average survey to BLS index used in WAFM |
| Data outstanding: | Preliminary data from financial survey available. Will be revised as remainder of data is received and analyzed |
| Decisions: | Which salary data to use as source? |
| | Create cost-of-living index or economic regions? |
| | Differentiate by attorney/senior attorney? |
| | Other: |
| | |

Review and Decisions Cost allocation model

| Reviewed/review: | Current cost allocation model Comparative cost allocation summaries from financial survey |
|-------------------|--|
| Discussed: | New topic |
| Data outstanding: | Preliminary data from financial survey available. Will be revised as remainder of data is received and analyzed |
| Decisions: | Are the elements of the current cost allocation model adequate or do they need to be expanded or summarized? |
| | How should the percentage allocations be set? |
| | Does linking the attorney salary to an index or economic regions provide enough cost-of- living variance for all costs, or should there be additional multipliers for supervision or overhead? |
| | Other: |
| | |

Review and Decisions Time allocation model

| Reviewed/review: | Workload allocation model from 2002 Workload allocation model updated with 2013-2015 data Informal summary of focus group themes |
|-------------------|--|
| Discussed: | New topic |
| Data outstanding: | Preliminary data from workload survey available. Will be revised as remainder of data is received and analyzed Full summary of focus group themes |
| Decisions: | Is the subcommittee making adjustments to the overall minutes per case phase? |
| | Is the subcommittee making adjustments to the detailed minutes per task within the case phases? |
| | |
| | |
| | |

Financial Survey of Dependency Court Appointed Counsel Providers

September 17, 2015

Survey sent to 180 identified providers

• By week of Sept. 7, received 51 surveys representing 33 counties

| Region | | Size | | Туре | |
|--------------------|----|------------------------|----|---------------------------|----|
| Bay Area | 11 | Large (+1,000 cases) | 14 | Administered panel | 6 |
| Central Coast | 3 | Medium (100-999 cases) | 23 | Government agency | 6 |
| Central Valley | 9 | Small (1-99 cases) | 14 | Sole Practitioner | 17 |
| Inland Empire | 4 | | | Staffed firm 2+ attorneys | 18 |
| North and Mountain | 19 | | | | |
| Southern | 6 | | | | |

Average Salaries Ranked by BLS Index of Government Employment

| BLS Index | County Counsel Average | CAC Survey Average |
|---------------------------|---------------------------|--------------------|
| Quartile 1 (.61 to .82) | \$69,600 | \$86,000 |
| Quartile 2 (.82 to .97) | \$75,000 | \$78,300 |
| Quartile 3 (.99 to 1.17) | \$86,100 | \$90,000 |
| Quartile 4 (1.19 to 1.61) | \$102,200 | \$78,200 |

Average Salaries Categorized by Region

| Region (EDD) | County Counsel Average | CAC Survey Average |
|--------------------|---------------------------|--------------------|
| Bay Area | \$107,600 | \$79,800 |
| Central Coast | \$80,200 | \$85,100 |
| Central Valley | \$82,000 | \$74,200 |
| Inland Empire | \$79,700 | \$110,200 |
| North and Mountain | \$74,000 | \$90,000 |
| Southern | \$89,800 | \$76,000 |

Impact of setting CAC salary to average county counsel salary and weighting by BLS index (average salary = .95 to 1.05 of index)

| BLS Index | County Counsel Average | CAC Survey Average | Current Model Average | County counsel weighted by BLS |
|----------------------------|------------------------------|-----------------------|-----------------------------|---|
| Quartile 1 (.61 to .82) | \$69,600 | \$86,000 | \$68,800 | \$62,900 |
| Quartile 2 (.82 to .97) | \$75,000 | \$78,300 | \$76,000 | \$76 <i>,</i> 600 |
| Quartile 3 (.99 to 1.17) | \$86,100 | \$90,000 | \$85,300 | \$92 <i>,</i> 400 |
| Quartile 4 (1.19 to 1.61) | \$102,200 | \$78,200 | \$100,300 | \$112,900 |
| | | | | |

Allocation of Resources: Staffed agencies (2+ attys) Five largest firms

| Caseload | 30,000 | 21,400 | 3,100 | 2,600 | 1,800 |
|---------------------|--------|--------|-------|-------|-------|
| Line attorneys | 38% | 43% | 29% | 62% | 34% |
| Social workers/Inv. | 12% | 4% | 0% | 4% | 9% |
| Other salaried | 23% | 18% | 38% | 8% | 22% |
| Benefits | 16% | 10% | 15% | 10% | 10% |
| Contract attorney | 2% | 0% | 5% | 0% | 0% |
| Operating costs | 10% | 25% | 13% | 17% | 25% |
| | | | | | |

Allocation of Resources: Staffed agencies (2+ attys) Five mid-sized firms

| Caseload | 850 | 550 | 490 | 350 | 240 |
|---------------------|-----|-----|-----|-----|-----|
| Line attorneys | 58% | 26% | 50% | 51% | 21% |
| Social workers/Inv. | 0% | 0% | 11% | 18% | 0% |
| Other salaried | 26% | 33% | 12% | 11% | 12% |
| Benefits | 0% | 24% | 13% | 0% | 0% |
| Contract attorney | 0% | 0% | 0% | 3% | 57% |
| Operating costs | 13% | 18% | 13% | 17% | 11% |
| | | | | | |

Allocation of Resources: Government Agencies 4 Large or mid-sized agencies

| Caseload | 2100 | 690 | 600 | 520 |
|---------------------|------|-----|-----|-----|
| Line attorneys | 36% | 12% | 30% | 36% |
| Social workers/Inv. | 14% | 0% | 14% | 4% |
| Other salaried | 16% | 16% | 17% | 34% |
| Benefits | 29% | 0% | 26% | 21% |
| Contract attorney | 0% | 26% | 0% | 0% |
| Operating costs | 4% | 46% | 14% | 5% |
| | | | | |

Allocation of Resources:

Three Organization-model averages compared to cost model

| Model | Cost model | Staffed Atty Firm large | Staffed Atty Firm med | Govern. Agency |
|---------------------|------------|----------------------------|--------------------------|-------------------|
| Line attorneys | 47% | 39% | 41% | 42% |
| Social workers/Inv. | 13% | 5% | 5% | 5% |
| Other salaried | 5% | 25% | 18% | 15% |
| Benefits | 15% | 13% | 7% | 20% |
| Contract attorney | 0% | 1% | 7% | 4% |
| Operating costs | 20% | 17% | 18% | 12% |
| | | | | |

Allocation of Operating Costs: Three Organization-model

| | Staffed Atty Firm large | Staffed Atty Firm med | Govern. Agency |
|---|----------------------------|--------------------------|-------------------|
| Contract cost not attorneys | 2% | 13% | 17% |
| Travel | 10% | 4% | 12% |
| Training | 2% | 4% | 22% |
| Expert Witnesses | 3% | 12% | 20% |
| Insurance | 13% | 14% | 8% |
| Rent | 28% | 24% | 0% |
| Overhead (Phone, supplies, fees) | 23% | 24% | 21% |
| Other (Grant funded positions, taxes, etc.) | 19% | 3% | 0% |

Court Appointed Counsel Caseload Model Components Attorney time per event estimates (2002) Compared to times reported by DRAFT programs (2013-2015)

Comparison of Total Time

| Case Phase 1: Pre detention and detention hearing | | | |
|---|-----|-----|--|
| Client Type MODEL Total Time DRAFT Total Time | | | |
| Children | 183 | 267 | |
| Parents | 211 | 243 | |

| Case Phase 2: End of detention through juris/dispo | | | | |
|--|-----|-----|--|--|
| Client Type MODEL Total Time DRAFT Total Time | | | | |
| Children | 271 | 314 | | |
| Parents | 321 | 287 | | |

| Case Phase 3: End of disposition through permanency | | | | |
|---|-----|-----|--|--|
| Client Type MODEL Total Time DRAFT Total Time | | | | |
| Children | 248 | 164 | | |
| Parents | 189 | 142 | | |

| Case Phase 4: 241.1/39.1B Writ | | | |
|--------------------------------|------------------|------------------|--|
| Client Type | MODEL Total Time | DRAFT Total Time | |
| Children | 156 | 133 | |
| Parents | 281 | 128 | |

| Case Phase 5: Through post permanency plan | | | |
|---|-----|----|--|
| Client Type MODEL Total Time DRAFT Total Time | | | |
| Children | 114 | 55 | |
| Parents | 34 | 34 | |

Workload Survey of Dependency Court Appointed Counsel Providers

September 17, 2015

Background Information

Q1. Number of years you have been a dependency attorney

| Less than 5 years of experience | 18.2% |
|---------------------------------|-------------|
| 5 to 14 years of experience | 25.5% |
| 15 to 24 years of experience | 34.55% |
| 25+ years of experience | 21.82% |
| Not applicable/Not stated | 3 responses |

Background Information

Q3. Please select the option that best describes your organization type:

| Staffed law firm (2 or more attorneys) | 30.3% |
|--|-------------|
| Solo practitioner law firm (Only 1 attorney) | 47.0% |
| Administered panel | 10.6% |
| Government agency | 13.6% |
| Other (please specify) | 8 responses |

Background Information

Q4. Please indicate which type of representation your organization provides:

| Parent representation | 21.1% |
|---|-------|
| Child representation | 18.3% |
| Representation of both children and parents | 63.4% |

Considering the attorneys in your organization, please indicate how much you agree or disagree with the following statements.

Sorted by duties that respondents say they do not have adequate time to perform

| Q6. The attorney(s) have adequate time and resources to: | | | |
|---|-------|----------|-----------|
| Answer Options | Agree | Disagree | Can't Say |
| c. Visit children in out-of-home placement at their placement, out of county | 32% | 50% | 18% |
| d. Meet with clients in person other than at court | 64% | 36% | 0% |
| h. Use expert witnesses in court | 58% | 34% | 7% |
| a. Communicate with clients on a regular basis (at least on a monthly basis) | 68% | 32% | 0% |
| k. File writs when appropriate (if assigned staff performs this function, respond on behalf of assigned staff) | 66% | 29% | 4% |
| i. Present evidence procured through separate investigation when needed | 70% | 29% | 2% |
| e. Have adequate case preparation time (in addition to meetings with clients) | 72% | 28% | 0% |
| m. Use interpreter for client when necessary outside of court hearings | 63% | 28% | 9% |
| f. File pleadings, motions or briefs | 73% | 25% | 1% |
| b. Visit children in out-of-home placement at their placement, in county | 58% | 25% | 17% |
| I. Attend dependency drug court and other specialty calendar hearings (if assigned staff performs this function, respond on behalf of assigned staff) | 49% | 24% | 28% |
| n. Attend in-person dependency law related education | 81% | 17% | 2% |
| g. Participate in settlement negotiations | 84% | 15% | 1% |
| Meaningfully participate in court administrative or system meetings (if assigned staff performs this function, respond on behalf of assigned staff) | 72% | 15% | 13% |
| j. File notices of appeal when appropriate (if assigned staff performs this function, respond on behalf of assigned staff) | 89% | 5% | 6% |

Considering the attorneys in your organization, please indicate how much you agree or disagree with the following statements.



Please help us identify which items are most impacted by high attorney caseloads.

Sorted by duties that respondents say are negatively impacted by high caseload

| Q8. The attorney(s) have adequate time and resources to: | | |
|--|---------------|-----------------------------|
| Answer Options | Very impacted | Somewhat or not impacted |
| c. Visit children in out-of-home placement at their placement, out of county | 55% | 24% |
| a. Communicate with clients on a regular basis (at least on a monthly basis) | 49% | 47% |
| d. Meet with clients in person other than at court | 41% | 56% |
| e. Have adequate case preparation time (in addition to meetings with clients) | 37% | 60% |
| b. Visit children in out-of-home placement at their placement, in county | 36% | 46% |
| k. File writs when appropriate (if assigned staff performs this function, respond on behalf of assigned staff) | 31% | 60% |
| f. File pleadings, motions or briefs | 28% | 67% |
| I. Attend dependency drug court and other specialty calendar hearings (if assigned staff performs this function, respond on behalf of assigned staff) | 21% | 51% |
| i. Present evidence procured through separate investigation when needed | 19% | 75% |
| n. Attend in-person dependency law related education | 18% | 78% |
| m. Use interpreter for client when necessary outside of court hearings | 15% | 74% |
| o. Meaningfully participate in court administrative or system meetings (if assigned staff performs this function, respond on behalf of assigned staff) | 11% | 74% |
| g. Participate in settlement negotiations | 10% | 85% |
| h. Use expert witnesses in court | 9% | 82% |
| j. File notices of appeal when appropriate (if assigned staff performs this function, respond on behalf of assigned staff) | 4% | 87% |

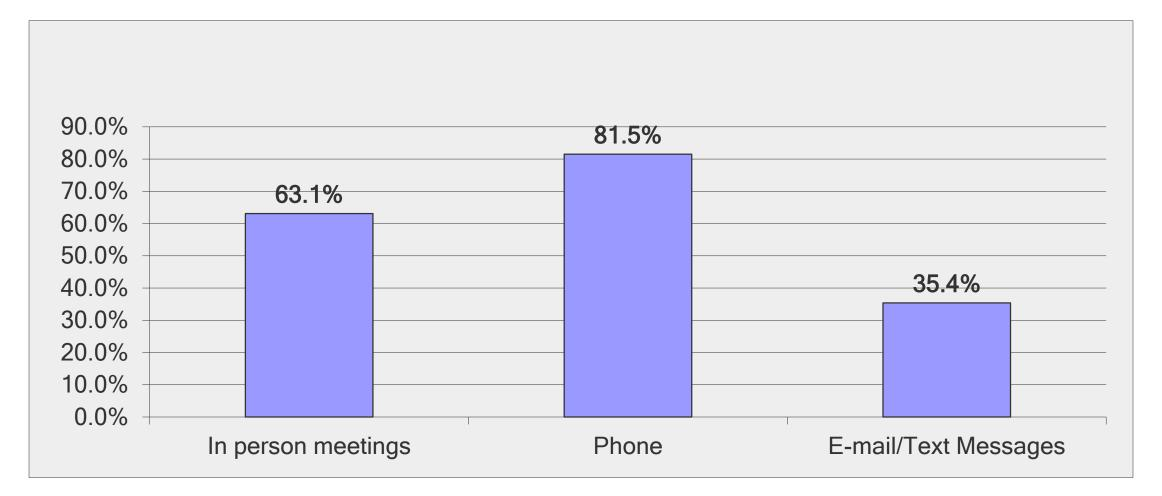
Please help us identify which items are most impacted by high attorney caseloads

– Supervision Duties

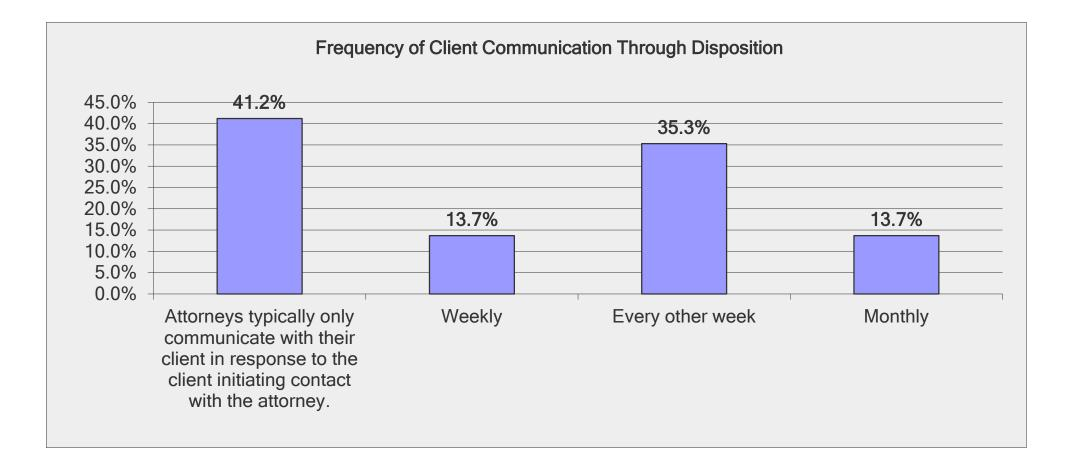
Q9. The organization's manager(s) are able to: (If you are a solo practitioner, please respond to this section about yourself.)

| An | swer Options | Very Impacted | Somewhat or Not Very Impacted |
|----|---|---------------|-------------------------------------|
| c. | Provide case review for line attorneys | 25% | 45% |
| a. | Adequately assign staff to each calendar as needed | 18% | 69% |
| e. | Maintain acceptable turnover rate among staff | 18% | 46% |
| d. | Meaningfully participate in court administrative or system meetings | 16% | 68% |
| b. | Ensure attorneys appear at scheduled hearings | 8% | 85% |

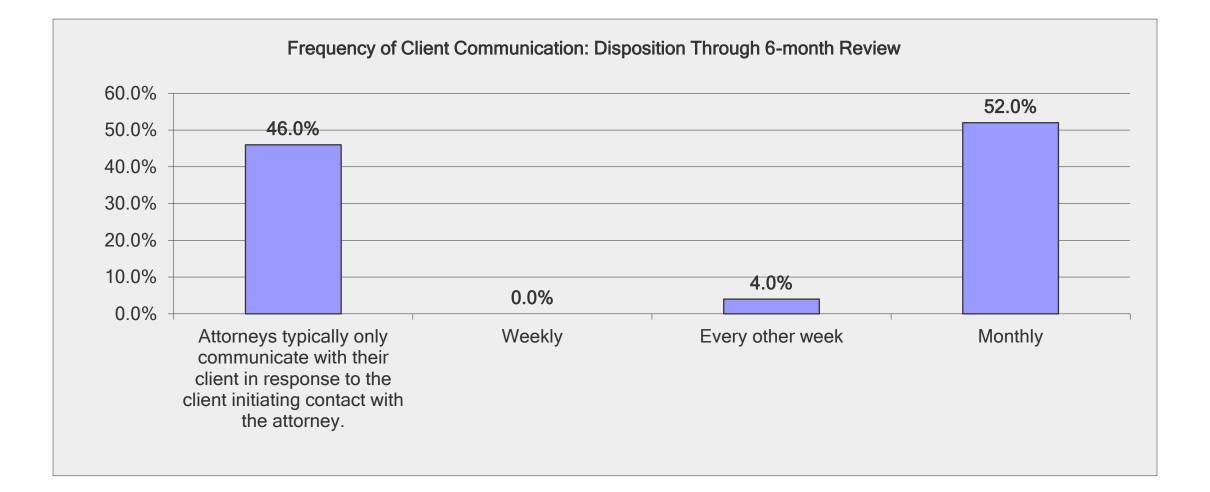
Q10. What method do attorneys most commonly use for communicating with clients?



Q11. For noncontested cases in which attorneys have been appointed prior to the disposition hearing, how often do attorneys typically communicate with their clients out of court from the time of <u>first appointment through the disposition hearing</u>?



Q12. For noncontested cases, how often do attorneys typically communicate with their clients out of court following the <u>disposition hearing through the 6-month review hearing</u>?



Q13. Indicate which tasks are performed by attorney and/or non-attorney staff

Response: Only Attorneys

| Answer Options | Only Attys | Answer Options | Only Attys |
|---|------------|--|------------|
| x. Prepare cross-examination/argument | 100% | a. Document review | 73% |
| aa. Prepare points and authorities | 100% | u. Complete and arrange service of subpoenas | 72% |
| d. Legal research | 98% | k. Communicate with service providers | 70% |
| y. Prepare trial brief | 98% | h. Communicate with child welfare worker | 69% |
| p. Preparation and filing of original or responsive pleadings | 97% | I. Communicate with CASA | 67% |
| t. Preparing witnesses and experts for trial | 97% | o. Client interview | 67% |
| z. Prepare offer of proof | 95% | s. Mediation | 61% |
| bb. Prepare and exchange witness lists | 95% | b. Notes to file | 61% |
| i. Communicate with other counsel | 94% | n. Other investigation or case management activity | 59% |
| cc. Other trial preparation | 94% | g. Communicate with client by phone or e-mail | 58% |
| q. Settlement conferences | 94% | m. Communicate with others | 56% |
| v. Preparation and filing of Motions in Limine | 92% | r. Family group conferences | 55% |
| c. Draft orders | 91% | f. Communicate with client in-person | 54% |
| e. Obtain and review discovery | 78% | j. Communicate with caregiver | 48% |
| w. Arranging for independent client evaluations | 74% | | |

Q13. Indicate which tasks are performed by attorney and/or non-attorney staff

Response: Duties performed by attorneys with social workers/investigators

| Answer Options | SW + Atty/SW | Answer Options | SW + Atty/SW |
|--|--------------|---|--------------|
| f. Communicate with client in-person | 45% | cc. Other trial preparation | 8% |
| g. Communicate with client by phone or e-mail | 41% | s. Mediation | 6% |
| j. Communicate with caregiver | 39% | i. Communicate with other counsel | 6% |
| n. Other investigation or case management activity | 36% | q. Settlement conferences | 3% |
| m. Communicate with others | 35% | c. Draft orders | 3% |
| b. Notes to file | 33% | t. Preparing witnesses and experts for trial | 3% |
| o. Client interview | 32% | d. Legal research | 3% |
| h. Communicate with child welfare worker | 28% | v. Preparation and filing of Motions in Limine | 2% |
| k. Communicate with service providers | 27% | p. Preparation and filing of original or responsive pleadings | 2% |
| a. Document review | 26% | z. Prepare offer of proof | 2% |
| u. Complete and arrange service of subpoenas | 25% | x. Prepare cross-examination/argument | 0% |
| I. Communicate with CASA | 24% | y. Prepare trial brief | 0% |
| e. Obtain and review discovery | 18% | aa. Prepare points and authorities | 0% |
| w. Arranging for independent client evaluations | 18% | bb. Prepare and exchange witness lists | 0% |
| r. Family group conferences | 12% | | |

Q14. Recent changes that have increased dependency counsel workload

High or Moderate Impact

- Paternity/parentage issues
- Mental health services (including Katie A. activities)
- Psychotropic medication
- Nonminor dependents procedures and hearings (W&I 361.6, 362.5, 366, 366.31, 388, 388.1, 391)
- Incarcerated parent visitation and services (W&I 366.215)
- Collaborative courts such as dependency drug courts
- W&I section 241.1 and dual status procedures and hearings

Low or No Impact

- Family finding procedures (W&I 309)
- Special Immigrant Juvenile Status

Mixed Response

- Education and Developmental decisions (W&I 361, Education Code 48850, et seq, EC 48918.1)
- Indian Child Welfare Act requirements
- Transition Independent Living Plans
- Sibling visitation (W&I 358.1)