JUDICIAL COUNCIL OF CALIFORNIA

455 Golden Gate Avenue · San Francisco, California 94102-3688 www.courts.ca.gov/policyadmin-invitationstocomment.htm

INVITATION TO COMMENT

SPR16-26

Title

Technology: Modernization of the Appellate Rules of Court (Phase II of the Rules Modernization Project)

Proposed Rules, Forms, Standards, or Statutes

Amend Cal. Rules of court, rules 8.104, 8.130, 8.144, 8.150, 8.336, 8.409, 8.416, 8.450, 8.452, 8.454, 8.456, 8.480, 8.482, 8.489, 8.613, 8.619, 8.625, 8.834, 8.866, 8.919, 8.1007, and 10.1028; approve forms APP-009E and APP-109E; and revise forms APP-002, APP-003, APP-004, APP-005, APP-006, APP-007, APP-008, APP-009, APP-009-INFO, APP-010, APP-011, APP-012, APP-101-INFO, APP-102, APP-103, APP-104, APP-106, APP-107, APP-109, APP-109-INFO, APP-110, APP-150-INFO, APP-151, CR-120, CR-126, CR-132, CR-133, CR-134, CR-135, CR-137, CR-141-INFO, CR-142, CR-143, CR-145, JV-810, JV-816, JV-817, JV-822, JV-825, and MC-275

Proposed by

Information Technology Advisory Committee Hon. Terence L. Bruiniers, Chair Appellate Advisory Committee Hon. Raymond J. Ikola, Chair

Action Requested

Review and submit comments by June 14, 2016

Proposed Effective Date

January 1, 2017

Contact

Katherine Sher, 415-865-8031 katherine.sher@jud.ca.gov

Executive Summary and Origin

The Information Technology Advisory Committee (ITAC) and Appellate Advisory Committee (AAC) propose changes to appellate rules and forms to facilitate modern e-business practices, e-filing, and e-service.

Background

Recognizing that courts are swiftly proceeding to a paperless world, ITAC is undertaking the Rules Modernization Project, a collaborative effort to comprehensively review and modernize the California Rules of Court so that they will be consistent with and foster modern e-business

The proposals have not been approved by the Judicial Council and are not intended to represent the views of the council, its Rules and Projects Committee, or its Policy Coordination and Liaison Committee.

These proposals are circulated for comment purposes only.

practices. Last year, the AAC assisted in Phase 1 of the project by identifying technical changes to the appellate rules needed to eliminate rule language inconsistent with current e-filing, e-service, and other e-business practices of the appellate courts. This year, ITAC and the AAC propose more substantive changes to the rules to facilitate and encourage use of modern e-business practices by the appellate courts, as well as further necessary technical changes to rules and forms.

The Proposal

The proposal would make a number of changes affecting the appellate rules and forms. These changes are needed to make the rules and forms consistent with modern e-filing and e-service practices in the appellate courts. In particular, the proposal would:

- Add language to rule 8.104 providing that an order signed electronically has the same effect as an order signed on paper. This change is consistent with existing law under Government Code section 68150(g), which provides that an order signed using a computer holds the same force and effect as an order signed on paper. Some appellate courts have interpreted "signed order" under rule 8.104(c)(2) to require an order signed on paper. The change is intended to clarify that a signed paper order is not required.
- Add language in rule 8.144, subdivision (a), setting the format standard for computer-readable copies of reporters' transcripts as any text-searchable format approved by the reviewing court. Corresponding changes are made throughout the rules to change references to the existing format standard, set by Code of Civil Procedure section 271, to instead refer to the new provision. This change is needed to replace the outdated format standard set under Code of Civil Procedure section 271(b) for computer-readable copies of reporters' transcripts, which currently requires that they be on disks in standard ASCII code. Section 271(b) expressly permits the Judicial Council to adopt a format standard to be used in lieu of the statutory standard. The new standard proposed to be set in rule 8.144 sets a baseline that the format must allow for text-searching capability and allow original document formatting to be maintained. However, it gives reviewing courts flexibility as to what specific formats are permitted, to allow for changes as new document-formatting programs are developed.
- Add language to the advisory committee comments to rules 8.150, 8.336, 8.409, 8.416, 8.450, 8.454, 8.480, 8.482, and 8.1007 stating that "[u]nder rule 8.72(a), the superior court clerk may send the record to the reviewing court in electronic form where permitted by the reviewing court and not otherwise prohibited." Rule 8.72(a) allows electronic filing of documents by trial courts, including, under the definition of *document* in rule 8.70, a clerk's or reporter's transcript or other document transmitted from the trial court to the reviewing court. As the appellate courts implement e-filing, the use of

¹ Under the revision of the appellate e-filing rules proposed in "Appellate Procedure: Ensure Consistency Between E-filing Rules and Court Practices," SPR16-6, rule 8.72(a) would no longer exist in its current form. However,

electronically filed records will become more common. The rules should be clear that this is permitted where the reviewing court allows it and there is no other rule or statute applicable in the particular case that would disallow use of an electronic record.

- Replace the word "mail" with "send" and "mailed" with "sent" in rules 8.450 and 8.454, and add e-mail to the list of ways the superior court clerk can send out notice as required. Rules 8.450 and 8.454 set out the procedures for filing and sending a notice of intent to file a writ petition in proceedings under specified Welfare and Institutions Code provisions. The proposed changes will allow for the possibility of e-mailing of notice where otherwise permitted.
- In rules 8.452 and 8.456, allow notice from the clerk of the reviewing court to the clerk of the respondent court in specified urgent situations to be by telephone or e-mail, where only telephonic notice is allowed under the existing rule. This change is intended to aid the courts where e-mail notice may be more convenient and more effective both for the court sending notice and for the court receiving notice.
- In rule 10.1028, allow the clerk of a Court of Appeal to keep a true and correct electronic copy of the reporter's transcript in a criminal case in which the court affirms a judgment of conviction. The existing rule requires the original of the reporter's transcript to be kept for a period of 20 years. Because the original of the reporter's transcript must be on paper, as required by Code of Civil Procedure section 271, the change is needed to lessen the burden on the Courts of Appeal of having to provide for the long-term storage of numerous bulky paper transcripts.
- Make changes to forms APP-002, APP-003, APP-004, APP-005, APP-006, APP-007, APP-008, APP-010, APP-011, APP-012, APP-102, APP-103, APP-104, APP-106, APP-107, APP-110, APP-151, CR-126, CR-132, CR-133, CR-134, CR-135, CR-137, CR-142, CR-143, CR-145, JV-810, JV-816, JV-817, and JV-822 to remove the words "optional" or "if available" where the forms ask for an e-mail address or fax number.
- Remove the integrated proof of service from forms APP-002, APP-005, and APP-007. This change is proposed to encourage litigants filing and serving these forms to use either the existing proof of service form, APP-009, or the proposed new form for proof of electronic service, APP-009E.
- Add to form APP-004, *Civil Case Information Statement*, an integrated proof of service that would allow proof of service by mail, personal delivery, or electronic service.

revised rule 8.71(c) would state that trial courts are permitted to file documents electronically. If both this proposal and the other are adopted, references to rule 8.72(a) will be changed to refer to rule 8.71(c).

- Add to form APP-009 a note that it should not be used for proof of electronic service and that new form APP-009E should be used instead.
- Add information to form APP-009-INFO, Information Sheet for Proof of Service (Court of Appeal), regarding electronic service and the new form APP-009E, Proof of Electronic Service (Court of Appeal).
- Create new form APP-009E, Proof of Electronic Service (Court of Appeal), and add references to this new form throughout the forms whenever the existing APP-009, Proof of Service (Court of Appeal), is referenced.
- Change information on proof of service in form APP-101-INFO, *Information on Appeal Procedures for Limited Civil Cases*, to reflect the possibility of electronic service and to provide information on APP-109E, *Proof of Electronic Service (Appellate Division)*, the proposed new form for proof of electronic service.
- Add language to form APP-109 noting that proposed new form APP-109E should be used for proof of electronic service.
- Add information to form APP-109-INFO, "What Is Proof of Service?" regarding electronic service and the new form APP-109E, Proof of Electronic Service (Appellate Division).
- Create new form APP-109E, *Proof of Electronic Service*.
- Change information on proof of service in form APP-150-INFO, *Information on Writ Proceedings in Misdemeanor, Infraction, and Limited Civil Cases*, to reflect the possibility of electronic service.
- Add space for an attorney e-mail address on form CR-120, *Notice of Appeal—Felony*.
- Add space for a petitioner's e-mail address on form JV-825, *Petition for Extraordinary Writ (Juvenile Dependency)*.
- Add language to form MC-275, Petition for Writ of Habeas Corpus, to reflect that
 different requirements as to the number of copies to be filed apply if the Petition is filed
 electronically.

Alternatives Considered

With regard to new language in rule 8.144, setting a format standard for computer-readable copies of reporters' transcripts, the committees considered whether the transcripts should be required to be in text-searchable PDF format. Because new programs are coming into use that

allow similar, and even enhanced, text-searching functions, the committees determined that a more open-ended standard was appropriate.

With regard to the new language added in multiple advisory committee comments stating that the record can be sent from the trial court to the reviewing court in electronic form, the committees considered whether substantive changes are needed in those rules addressing preparation of the record on appeal to put in place express protections for indigent, incarcerated, or other litigants who may be unable to access a record in electronic form, such that those litigants would be able to receive the record in paper form. Because the proposed changes are nonsubstantive and simply restate what is already permitted under the existing language of the rules, the committees decided that the proposed change should be made to encourage the use of records in electronic form.

With regard to the changes allowing use of e-mail for sending various notices in appeals of certain kinds of juvenile cases, the committees considered whether, in these cases, nonelectronic means of sending notices should continue to be required, although e-mail notice, where permitted as to the person receiving the notice, is now a possibility in other types of appeals. The committees consulted with the Family and Juvenile Law Advisory Committee, which determined that the change would be beneficial in those cases where e-mail could be used, without prejudicing those persons and parties who are unable to receive e-mail notices.

With regard to the change to rule 10.1028, the committees considered whether legislative action should be pursued so that the original of a reporter's transcript would no longer be required to be in paper form, addressing the storage problem faced by the Courts of Appeal. Because legislative change is uncertain, the committees determined that the change in the rule should be made.

With regard to removing the language from forms stating that e-mail addresses or fax numbers are "optional" or only to be provided "if available," the committees considered several options. First, leaving those forms stating that these fields are "optional" was determined to be undesirable because the courts want to have the e-mail addresses of parties and counsel whenever possible. Second, the committees considered whether the spaces provided for e-mail and fax should state that they are to be provided "if available." The committees determined that this language is unnecessary; parties know to leave the spaces blank if they do not have fax or e-mail. Third, the committees considered whether to leave these changes until other changes are proposed to the forms. However, the committees determined that it was more efficient to address the issue on all forms through this proposal.

With regard to creation of new electronic proof of service forms, the committees considered whether to add electronic proof of service to the existing proof of service forms. However, using the trial court *Proof of Electronic Service* (form POS-050/EFS-050), as a model, the committees determined that creation of separate forms and information sheets would make it easier for litigants to understand the different requirements that apply when service is performed electronically. The committees also considered whether separate information sheets should be created for the new proof of electronic service forms but determined that the risk of confusion

would decrease if litigants were able to get information on all means of service in one information sheet. The committees further considered whether to leave in place the integrated proofs of service on forms APP-002, APP-005 and APP-007, adding language to those forms to allow for electronic service. However, the committees determined that for purposes of changes that may be needed to proof of service forms in the future, removing the integrated forms and referring litigants to the stand-alone proof of service forms was advantageous.

Implementation Requirements, Costs, and Operational Impacts

ITAC and the AAC do not anticipate that the changes to the rules will incur new costs or require implementation on the part of the courts. Some of the changes should result in cost efficiencies as more documents are transmitted and stored in electronic format. The changes to the forms will require that the amended forms be posted online and made available in print to litigants; any increased cost resulting from the changes should be minimal.

Request for Specific Comments

In addition to comments on the proposal as a whole, the advisory committees are interested in:

- Whether the proposal appropriately addresses the stated purpose;
- Specific comments on newly created subdivision 8.144(a)(4);
- Specific comments on the change to the advisory committee comments to rules 8.150, 8.336, 8.409, 8.416, 8.450, 8.454, 8.480, 8.482, and 8.1007; and
- Specific comments on creation of separate proof of service forms for proof of electronic service.

The advisory committees also seek comments from *courts* on the following cost and implementation matters:

- Would the proposal provide cost savings?
- What would the implementation requirements be for courts?
- Would two months from Judicial Council approval of this proposal until its effective date provide sufficient time for implementation?

Attachments and Links

- 1. Proposed Cal. Rules of Court, rules 8.104, 8.130, 8.144, 8.150, 8.336, 8.409, 8.416, 8.450, 8.452, 8.454, 8.456, 8.480, 8.482, 8.489, 8.613, 8.619, 8.625, 8.834, 8.866, 8.919, 8.1007, and 10.1028, at pages 7–21
- Proposed forms APP-002, APP-003, APP-004, APP-005, APP-006, APP-007, APP-008, APP-009, APP-009E, APP-009-INFO, APP-010, APP-011, APP-012, APP-101-INFO, APP-102, APP-103, APP-104, APP-106, APP-107, APP-109, APP-109E, APP-109-INFO, APP-110, APP-150-INFO, APP-151, CR-120, CR-126, CR-132, CR-133, CR-134, CR-135, CR-137, CR-141-INFO, CR-142, CR-143, CR-145, JV-810, JV-816, JV-817, JV-822, JV-825, and MC-275 at pages 22–173

Rules 8.104, 8.130, 8.144, 8.150, 8.336, 8.409, 8.416, 8.450, 8.452, 8.454, 8.456, 8.480, 8.482, 8.489, 8.613, 8.619, 8.625, 8.834, 8.866, 8.919, 8.1007, and 10.1028 of the California Rules of Court would be amended, effective January 1, 2017, to read:

1 Rule 8.104. Time to appeal 2 3 (a)-(b)***4 5 What constitutes entry (c) 6 7

8 9

10

11 12

13

14

15

16

17 18

19

20 21

22

23 24

25

26 27

28 29 30

31

32 33 34

35

36 37

38 39

40

41

42

43

For purposes of this rule:

- The entry date of a judgment is the date the judgment is filed under Code of (1) Civil Procedure section 668.5, or the date it is entered in the judgment book.
- The entry date of an appealable order that is entered in the minutes is the date (2) it is entered in the permanent minutes. But if the minute order directs that a written order be prepared, the entry date is the date the signed order is filed; a written order prepared under rule 3.1312 or similar local rule is not such an order prepared by direction of a minute order.
- (3) The entry date of an appealable order that is not entered in the minutes is the date the signed order is filed.
- (4) The entry date of a decree of distribution in a probate proceeding is the date it is entered at length in the judgment book or other permanent court record.
- (5) An order signed electronically has the same effect as an order signed on paper.

(d)-(e)***

Rule 8.130. Reporter's transcript

(a)-(e) * * *

Filing the transcript; copies; payment **(f)**

(1)–(3)***

On request, and unless the superior court orders otherwise, the reporter must provide the Court of Appeal or any party with a copy of the reporter's transcript in computer-readable format. Each computer-readable copy must comply with the format, labeling, content, and numbering requirements of Code of Civil Procedure section 271(b) requirements of rule 8.144(a)(4).

(g)-(h) * * * Rule 8.144. Form of the record Paper and format (a) (1)–(3)***(4) A computer-readable copy of a reporter's transcript must be in a textsearchable format approved by the reviewing court while maintaining original document formatting. (4)(5) The clerk's and reporter's transcripts must comply with rules 8.45–8.47 relating to sealed and confidential records. **(b)**–**(f)** * * * **Advisory Committee Comment Subdivisions (a) and (b).** Subdivision (a)(4) is adopted under Code of Civil Procedure section 271(b), which allows the Judicial Council to adopt format requirements for computer-readable copies of a reporter's transcript. Subdivisions (a)(4)(5) and (b) refer to special requirements concerning sealed and confidential records established by rules 8.45–8.47. Rule 8.45(c)(2) and (3) establish special requirements regarding references to sealed and confidential records in the alphabetical and chronological indexes to clerk's and reporter's transcripts. Rule 8.150. Filing the record (a) **Superior court clerk's duties** When the record is complete, the superior court clerk must promptly send the original to the reviewing court and the copy to the appellant. (b) * * * **Advisory Committee Comment** Subdivision (a). Under rule 8.72(a), the superior court clerk may send the record to the reviewing court in electronic form where permitted by the reviewing court and not otherwise prohibited.

Rule 8.336. Preparing, certifying, and sending the record

 $3 \quad (a)-(c)***$

(d) Reporter's transcript

(1) * * *

(2) The reporter must prepare an original and the same number of copies of the reporter's transcript as (c) requires of the clerk's transcript, and must certify each as correct. On request, and unless the trial court orders otherwise, the reporter must provide the Court of Appeal and any party with a copy of the reporter's transcript in computer-readable format. Each computer-readable copy must comply with the format, labeling, content, and numbering requirements of Code of Civil Procedure section 271(b) requirements of rule 8.144(a)(4).

(3)–(5)***

(Subd (d) amended effective January 1, 2016; previously amended effective January 1, 2007, and January 1, 2014.)

(e)-(h) * * *

Advisory Committee Comment

Subdivision (a). Subdivision (a) implements Code of Civil Procedure section 269(b).

Subdivision (d). This subdivision is intended to implement Code of Civil Procedure section 271, which allows any court, party, or other person entitled to a reporter's transcript to request that it be delivered in computer-readable format (except that an original transcript must be on paper) and requires the reporter to provide the transcript in that format upon request if the proceedings were produced using computer-aided transcription equipment. This subdivision establishes procedures relating to such requests and procedures for court reporters to apply to the superior court for relief from this requirement if the proceedings were not produced using computer-aided transcription equipment. Government Code section 69954 establishes the fees for reporter's transcripts in computer-readable format.

Subdivision (f). Examples of confidential records include Penal Code section 1203.03 diagnostic reports, records closed to inspection by court order under *People v. Marsden* (1970) 2 Cal.3d 118 or *Pitchess v. Superior Court* (1974) 11 Cal.3d 531, in-camera proceedings on a confidential informant, and defense expert funding requests (Pen. Code, § 987.9; *Keenan v. Superior Court* (1982) 31 Cal.3d 424, 430).

<u>Subdivision (g).</u> Under rule 8.72(a), the superior court clerk may send the record to the reviewing court in electronic form where permitted by the reviewing court and not otherwise prohibited.

Rule 8.409. Preparing and sending the record

* * * (a)–(b)

1

2 3

4 5

6 7

8 9

10

11 12

13

14

15

16 17

18

19

20

21

22

23

24

25

26

27 28

29 30

31 32

33

34

35

36

37

38

39

40

41 42

43

44

45

46

47

48

Preparing and certifying the transcripts (c)

Within 20 days after the notice of appeal is filed:

- The clerk must prepare and certify as correct an original of the clerk's (1) transcript and one copy each for the appellant, the respondent, the child's Indian tribe if the tribe has intervened, and the child if the child is represented by counsel on appeal or if a recommendation has been made to the Court of Appeal for appointment of counsel for the child under rule 8.403(b)(2) and that recommendation is either pending with or has been approved by the Court of Appeal but counsel has not yet been appointed; and
- (2) The reporter must prepare, certify as correct, and deliver to the clerk an original of the reporter's transcript and the same number of copies as (1) requires of the clerk's transcript. On request, and unless the trial court orders otherwise, the reporter must provide the Court of Appeal and any party with a copy of the reporter's transcript in computer-readable format. Each computer-readable copy must comply with the format, labeling, content, and numbering requirements of Code of Civil Procedure section $\frac{271(b)}{a}$ requirements of rule 8.144(a)(4).

* * * (d)–(e)

Advisory Committee Comment

Subdivisions (a)-(b) * * *

Subdivision (c)(2). This subdivision is intended to implement Code of Civil Procedure section 271, which allows any court, party, or other person entitled to a reporter's transcript to request that it be delivered in computer-readable format (except that an original transcript must be on paper) and requires the reporter to provide the transcript in that format upon request if the proceedings were produced using computer-aided transcription equipment. This subdivision establishes procedures relating to such requests and procedures for court reporters to apply to the superior court for relief from this requirement if the proceedings were not produced using computer-aided transcription equipment. Government Code section 69954 establishes the fees for reporters' transcripts in computer-readable format.

Subdivision (e). Under rule 8.72(a), the superior court clerk may send the record to the reviewing court in electronic form where permitted by the reviewing court and not otherwise prohibited. Subsection (1)(B) clarifies that when a child's Indian tribe has intervened in the proceedings, the tribe is a party who must receive a copy of the appellate record. The statutes that require notices to be sent to a tribe by registered or certified mail return receipt requested and generally be addressed to the tribal chairperson (25 U.S.C. § 1912(a), 25 C.F.R. § 23.11, and Welf. & Inst. Code, § 224.2) do not apply to the sending of the appellate record.

1 2 3 Rule 8.416. Appeals from all terminations of parental rights; dependency appeals in 4 Orange, Imperial, and San Diego Counties and in other counties by local rule 5 6 * * * (a)–(b)7 8 Preparing, certifying, and sending the record (c) 9 10 (1) Within 20 days after the notice of appeal is filed: 11 12 The clerk must prepare and certify as correct an original of the clerk's 13 transcript and one copy each for the appellant, the respondent, the district appellate project, the child's Indian tribe if the tribe has 14 intervened, and the child if the child is represented by counsel on 15 appeal or if a recommendation has been made to the Court of Appeal 16 17 for appointment of counsel for the child under rule 8.403(b)(2) and that 18 recommendation is either pending with or has been approved by the 19 Court of Appeal but counsel has not yet been appointed; and 20 21 (B) The reporter must prepare, certify as correct, and deliver to the clerk an 22 original of the reporter's transcript and the same number of copies as 23 (A) requires of the clerk's transcript. On request, and unless the trial 24 court orders otherwise, the reporter must provide the Court of Appeal 25 and any party with a copy of the reporter's transcript in computer-26 readable format. Each computer-readable copy must comply with the format, labeling, content, and numbering requirements of Code of Civil 27 28 Procedure section 271(b) requirements of rule 8.144(a)(4). 29 30 (2) When the clerk's and reporter's transcripts are certified as correct, the clerk 31 must immediately send: 32 33 (A) The original transcripts to the reviewing court by the most expeditious 34 method, noting the sending date on each original; and 35 36 One copy of each transcript to the district appellate project and to the 37 appellate counsel for the following, if they have appellate counsel, by 38 any method as fast as United States Postal Service express mail: 39 40 (i) The appellant; 41 42 (ii) The respondent; 43 44 The child's Indian tribe if the tribe has intervened; and 45 46 (iv) The child. 47

If appellate counsel has not yet been retained or appointed for the appellant or (3) the respondent or if a recommendation has been made to the Court of Appeal for appointment of counsel for the child under rule 8.403(b)(2) and that recommendation is either pending with or has been approved by the Court of Appeal but counsel has not yet been appointed, when the transcripts are certified as correct, the clerk must send that counsel's copies of the transcripts to the district appellate project. If a tribe that has intervened is not represented by counsel when the transcripts are certified as correct, the clerk must send that counsel's copy of the transcripts to the tribe. * * * (d)–(h)**Advisory Committee Comment Subdivision (c).** Under rule 8.72(a), the superior court clerk may send the record to the reviewing court in electronic form where permitted by the reviewing court and not otherwise prohibited.

Subdivision (g). Effective January 1, 2007, revised rule 8.416 incorporates a new subdivision (g) to address a failure to timely file a brief in all termination of parental rights cases and in dependency appeals in Orange, Imperial, and San Diego Counties. Under the new subdivision, appellants would not have the full 30-day grace period given in rule 8.412(d) in which to file a late brief, but instead would have the standard 15-day grace period that is given in civil cases. The intent of this revision is to balance the need to determine the appeal within 250 days with the need to protect appellants' rights in this most serious of appeals.

Subdivision (h). Subdivision (h)(1) recognizes certain reviewing courts' practice of requiring counsel to file any request for oral argument within a time period other than 15 days after the appellant's reply brief is filed or due to be filed. The reviewing court is still expected to determine the appeal "within 250 days after the notice of appeal is filed." (Subdivision (e).)

Rule 8.450. Notice of intent to file writ petition to review order setting hearing under Welfare and Institutions Code section 366.26

(a)-(f)***

(g) Sending the notice of intent

- (1) When the notice of intent is filed, the superior court clerk must immediately mail send a copy of the notice to:
 - (A) The attorney of record for each party;
 - (B) Each party, including the child if the child is 10 years of age or older;

1 2 3		(C)	sibli	known sibling of the child who is the subject of the hearing if that ng either is the subject of a dependency proceeding or has been dged to be a dependent child of the juvenile court as follows:
4 5			(i)	If the sibling is under 10 years of age, on the sibling's attorney;
6			. ,	
7 8			(ii)	If the sibling is 10 years of age or over, on the sibling and the sibling's attorney.
9				
10		(D)	The	mother, the father, and any presumed and alleged parents;
11		(E)	Th.	shild's local swandism if any
12 13		(E)	The	child's legal guardian, if any;
13 14		(F)	Λην	person currently awarded by the juvenile court the status of the
15		(17)	•	's de facto parent;
16			CIIIIC	is de facto parent,
17		(G)	The	probation officer or social worker;
18		(0)		, , , , , , , , , , , , , , , , , , ,
19		(H)	Any	Court Appointed Special Advocate (CASA) volunteer;
20		, ,	•	
21		(I)	The	grandparents of the child, if their address is known and if the
22			parei	nts' whereabouts are unknown; and
23				
24		(J)		e court knows or has reason to know that an Indian child is
25				lved, the Indian custodian, if any, and tribe of the child or the
26				au of Indian Affairs as required under Welfare and Institutions
21 22 23 24 25 26 27 28			Coae	e section 224.2.
20 29	(2)	The	clerk r	nust promptly send by first-class mail, e-mail, or fax a copy of the
30	(2)			ntent and a list of those to whom the notice of intent was sent to:
31		none	01 11	tion and a list of those to whom the notice of intent was sent to.
32		(A)	The	reviewing court; and
33		` /		<i>G</i> ,
34		(B)	The	petitioner if the clerk mailed sent the notice of intent to the Indian
35			custo	odian, tribe of the child, or the Bureau of Indian Affairs.
36				
37	(3)			was notified of the order setting the hearing only by mail, the
38		clerk	must	include the date that the notification was mailed.
39				
1 0	(h)-(j) * *	*		
41 42				Advisory Committee Comment
43				Advisory Committee Comment
14	Subdivision	n (d).]	The cas	e law generally recognizes that the reviewing courts may grant
45 46	extensions of Superior Co	of time ourt (1	under 995) 39	these rules for exceptional good cause. (See, e.g., <i>Jonathan M. v.</i> 9 Cal.App.4th 1826, and <i>In re Cathina W.</i> (1998) 68 Cal.App.4th 716
1 7	[recognizing	g that a	a late n	otice of intent may be filed on a showing of exceptional circumstances

not under the petitioner's control].) It may constitute exceptional good cause for an extension of the time to file a notice of intent if a premature notice of intent is returned to a party shortly before the issuance of an order setting a hearing under Welfare and Institutions Code section 366.26.

Subdivision (e)(4). See rule 8.25(b)(5) for provisions concerning the timeliness of documents mailed by inmates or patients from custodial institutions.

Subdivision (f)(1). A party who prematurely attempts to file a notice of intent to file a writ petition under Welfare and Institutions Code section 366.26 is not precluded from later filing such a notice after the issuance of an order setting a hearing under Welfare and Institutions Code section 366.26.

<u>Subdivision (i).</u> Under rule 8.72(a), the superior court clerk may send the record to the reviewing court in electronic form where permitted by the reviewing court and not otherwise prohibited.

Rule 8.452. Writ petition to review order setting hearing under Welfare and Institutions Code section 366.26

(a)-(g) * * *

(h) Decision

(1) Absent exceptional circumstances, the reviewing court must decide the petition on the merits by written opinion.

(2) The reviewing court clerk must promptly notify the parties of any decision and must promptly send a certified copy of any writ or order to the court named as respondent.

(3) If the writ or order stays or prohibits proceedings set to occur within 7 days or requires action within 7 days—or in any other urgent situation—the reviewing court clerk must make a reasonable effort to notify the clerk of the respondent court by telephone or e-mail. The clerk of the respondent court must then notify the judge or officer most directly concerned.

(4) The reviewing court clerk need not give telephonic <u>or e-mail</u> notice of the summary denial of a writ, unless a stay previously issued will be dissolved.

(i) * * *

(a)	chil	d afte	66.28 to review order designating specific placement of a dependent r termination of parental rights
	-(f) * *		
(g)	Sen	ding tl	ne notice of intent
	(1)		on the notice of intent is filed, the superior court clerk must ediately mail send a copy of the notice to:
		(A)	The attorney of record for each party;
		(B)	Each party, including the child if the child is 10 years of age or older;
		(C)	Any known sibling of the child who is the subject of the hearing if that sibling either is the subject of a dependency proceeding or has been adjudged to be a dependent child of the juvenile court as follows:
			(i) If the sibling is under 10 years of age, on the sibling's attorney;
			(ii) If the sibling is 10 years of age or over, on the sibling and the sibling's attorney;
		(D)	Any prospective adoptive parent;
		(E)	The child's legal guardian if any;
		(F)	Any person currently awarded by the juvenile court the status of the child's de facto parent;
		(G)	The probation officer or social worker;
		(H)	The child's Court Appointed Special Advocate (CASA) volunteer, if any; and
		(I)	If the court knows or has reason to know that an Indian child is involved, the Indian custodian, if any, and tribe of the child or the Bureau of Indian Affairs as required under Welfare and Institutions Code section 224.2.
	(2)		clerk must promptly send by first-class mail, e-mail, or fax a copy of the ce of intent and a list of those to whom the notice of intent was sent to:
		(A)	The reviewing court; and

1 2			(B) The petitioner if the clerk mailed sent a copy of the notice of intent to the Indian custodian, tribe of the child, or the Bureau of Indian Affairs.
3 4 5		(3)	If the party was notified of the postplacement order only by mail, the clerk must include the date that the notification was mailed.
5 6			must include the date that the notification was maried.
7	(h)-	(j) * *	*
8	` /	•	
9			Advisory Committee Comment
10 11	Subc	livicion	(f)(2). See rule $8.25(b)(5)$ for provisions concerning the timeliness of documents
12			mates or patients from custodial institutions.
13			
14			(i). Under rule 8.72(a), the superior court clerk may send the record to the reviewing
15	court	in elec	tronic form where permitted by the reviewing court and not otherwise prohibited.
16			
17 18	Duk	Q 156	Writ notition under Welfore and Institutions Code section 266 28 to
19	Kult		. Writ petition under Welfare and Institutions Code section 366.28 to ew order designating or denying specific placement of a dependent child
20			termination of parental rights
21		arter	termination of parental rights
22 23	(a)-((g) * *	*
24 25	(h)	Decis	sion
26 27 28		(1)	Absent exceptional circumstances, the reviewing court must review the petition and decide it on the merits by written opinion.
29 30 31		(2)	The reviewing court clerk must promptly notify the parties of any decision and must promptly send a certified copy of any writ or order to the court named as respondent.
32 33 34 35 36 37 38		(3)	If the writ or order stays or requires action within 7 days—or in any other urgent situation—the reviewing court clerk must make a reasonable effort to notify the clerk of the respondent court by telephone or e-mail. The clerk of the respondent court must then notify the judge or officer most directly concerned.
39 40 41 42		(4)	The reviewing court clerk need not give telephonic <u>or e-mail</u> notice of the summary denial of a writ, unless a stay previously issued and will be dissolved.
43 44		(5)	Rule 8.490 governs the filing, modification, finality of decisions, and remittitur in writ proceedings under this rule.
45 46	(i)	* * *	
46	(i)	-111-	
47			

1			
2	Rule	8.48 0	. Appeal from order establishing conservatorship
3			
4	(a)-((e)	* * *
5			
6			Advisory Committee Comment
7	a .		()
8			(a). Under rule 8.72(a), the superior court clerk may send the record to the
9 10		wing collibited.	ourt in electronic form where permitted by the reviewing court and not otherwise
11	prom	ibiteu.	
12			
13	Dula	Q 1Q1	. Appeal from judgment authorizing conservator to consent to
14	Nuic		lization of conservatee
15		Sterr	inzation of conservatee
16	(a)-((i)	* * *
17	(a) ((1)	
18			Advisory Committee Comment
19			
20	Subd	livisior	(a). Under rule 8.72(a), the superior court clerk may send the record to the
21	revie	wing c	ourt in electronic form where permitted by the reviewing court and not otherwise
22	prohi	ibited.	
23			
24	ъ.	0.400	
25	Kule	8.489	. Notice to trial court
26	(-)	* * *	
27	(a)	4. 4. 4.	
28	(b)	Noti	oo hy tolonhana
29 30	(b)	Nou	ce by telephone
31		(1)	If the writ or order stays or prohibits proceedings set to occur within 7 days
32		(1)	or requires action within 7 days—or in any other urgent situation—the
33			reviewing court clerk must make a reasonable effort to notify the clerk of the
34			respondent court by telephone or e-mail. The clerk of the respondent court
35			must then notify the judge or officer most directly concerned.
36			must then notify the judge of officer most directly concerned.
37		(2)	The clerk need not give telephonic or e-mail notice of the summary denial of
38		(2)	a writ, whether or not a stay previously issued.
39			a min, memor or not a stary providency instance.
40			
41	Rule	8,613	. Preparing and certifying the record of preliminary proceedings
42			F S area contact of bronzers broccomes
43	(a)_((h) * *	*
44	(-7)	` /	
45	(i)	Com	puter-readable copies
46			

1 (1) When the record of the preliminary proceedings is certified as complete and 2 accurate, the clerk must promptly notify the reporter to prepare five 3 computer-readable copies of the transcript and two additional computer-4 readable copies for each codefendant against whom the death penalty is 5 sought. 6 7 Each computer-readable copy must-comply with the format, labeling, (2) 8 content, and numbering requirements of Code of Civil Procedure section 9 271(b) comply with the requirements of rule 8.144(a)(4) and any additional 10 requirements prescribed by the Supreme Court, and must be further labeled to show the date it was made. 11 12 13 (3) A computer-readable copy of a sealed transcript must be placed on a separate 14 disk and clearly labeled as confidential. 15 16 (4) The reporter is to be compensated for computer-readable copies as provided 17 in Government Code section 69954(b). 18 19 Within 20 days after the clerk notifies the reporter under (1), the reporter (5) 20 must deliver the computer-readable copies to the clerk. 21 22 (i)-(l)***23 24 25 Rule 8.619. Certifying the trial record for completeness 26 (a)-(d) * * * 27 28 29 **Computer-readable copies** (e) 30 31 (1) When the record is certified as complete, the clerk must promptly notify the 32 reporter to prepare five computer-readable copies of the transcript and two 33 additional computer-readable copies for each codefendant sentenced to death. 34 35 (2) Each computer-readable copy must comply with the format, labeling, content, and numbering requirements of Code of Civil Procedure section 36 37 271(b) comply with the requirements of rule 8.144(a)(4) and any additional 38 requirements prescribed by the Supreme Court, and must be further labeled to 39 show the date it was made. 40 41 (3) A computer-readable copy of a sealed transcript must be placed on a separate 42 disk and clearly labeled as confidential. 43 44 (4) The reporter is to be compensated for computer-readable copies as provided 45 in Government Code section 69954(b).

1 2		(5)	Within 10 days after the clerk notifies the reporter under (1), the reporter must deliver the computer-readable copies to the clerk.
3	(P)	(L) ዽዽ	·
4 5	(I) - ((h) * *	*
6			
7	Rul	e 8.625	5. Certifying the record in pre-1997 trials
8			•
9	(a)	* * *	
10			
11	(b)	Send	ling the transcripts to counsel for review
12		(1)	When the shall and the manufacture of the their manufacture to an exist a second state of the second state
13 14		(1)	When the clerk and the reporter certify that their respective transcripts are
15			correct, the clerk must promptly send a copy of each transcript to each defendant's trial counsel, to the Attorney General, to the district attorney, to
16			the California Appellate Project in San Francisco, and to the Habeas Corpus
17			Resource Center, noting the sending date on the originals.
18			Resource Center, noting the sending date on the originals.
19		(2)	The copies of the reporter's transcript sent to the California Appellate Project
20		(-)	and the Habeas Corpus Resource Center must be computer-readable copies
21			complying with the format, labeling, content, and numbering requirements of
22			Code of Civil Procedure section 271(b) the requirements of rule
23			8.144(a)(4) and any additional requirements prescribed by the Supreme
24			Court, and must be further labeled to show the date it was made.
25			
26		(3)	When the clerk is notified of the appointment or retention of each defendant's
27			appellate counsel, the clerk must promptly send that counsel copies of the
28			clerk's transcript and the reporter's transcript, noting the sending date on the
29			originals. The clerk must notify the Supreme Court, the Attorney General,
30			and each defendant's appellate counsel in writing of the date the transcripts
31			were sent to appellate counsel.
32			
33	(c)-	(e) * *	*
34			
35			
36	Rul	e 8.834	Reporter's transcript
37			
38	(a)-	(c) * *	*
39			
40	(d)	Filin	g the reporter's transcript; copies; payment
41	()		6
42		(1)–(3) * * *
43		` / (
44		(4)	On request, and unless the trial court orders otherwise, the reporter must
45			provide the reviewing court or any party with a copy of the reporter's

transcript in computer-readable format. Each computer-readable copy must comply with the format, labeling, content, and numbering requirements of Code of Civil Procedure section 271(b) comply with the requirements of rule 8.144(a)(4). (e)-(f) * * * Rule 8.866. Preparation of reporter's transcript (a)-(c)***When preparation must be completed (1) The reporter must deliver the original and all copies to the trial court clerk as soon as they are certified but no later than 20 days after the reporter is required to begin preparing the transcript under (a). Only the presiding judge of the appellate division or his or her designee may extend the time to prepare the reporter's transcript (see rule 8.810). (2) On request, and unless the trial court orders otherwise, the reporter must provide the reviewing court or any party with a copy of the reporter's transcript in computer-readable format. Each computer-readable copy must comply with the requirements of rule 8.144(a)(4). (e)-(f)***Rule 8.919. Preparation of reporter's transcript (a)-(c)***When preparation must be completed (1) The reporter must deliver the original and all copies to the trial court clerk as soon as they are certified but no later than 20 days after the reporter is required to begin preparing the transcript under (a). Only the presiding judge of the appellate division or his or her designee may extend the time to prepare the reporter's transcript (see rule 8.810). (2) On request, and unless the trial court orders otherwise, the reporter must provide the reviewing court or any party with a copy of the reporter's transcript in computer-readable format. Each computer-readable copy must comply with the requirements of rule 8.144(a)(4).

1 Rule 8.1007. Transmitting record to Court of Appeal 2 3 (a)-(b)***4 5 **Advisory Committee Comment** 6 7 Under rule 8.72(a), the superior court clerk may send the record to the reviewing court in 8 electronic form where permitted by the reviewing court and not otherwise prohibited. 9 10 Rule 10.1028. Preservation and destruction of Court of Appeal records 11 (a)-(c)***12 13 Time to keep other records 14 (1) Except as provided in (2), the clerk may destroy all other records in a case 10 15 years after the decision becomes final, as ordered by the administrative 16 presiding justice or, in a court with only one division, by the presiding 17 iustice. 18 19 (2) In a criminal case in which the court affirms a judgment of conviction, the 20 clerk must keep the original reporter's transcript or a true and correct 21 electronic copy thereof for 20 years after the decision becomes final. 22 23 **Advisory Committee Comment** 24 25 **Subdivision** (d). Subdivision (d) permits the Court of Appeal to keep an electronic copy of the 26 reporter's transcript in lieu of keeping the original. Although subdivision (a) allows the Court of 27 Appeal to maintain its records in any format that satisfies the otherwise applicable standards for 28 maintenance of court records, including electronic formats, the original of a reporter's transcript 29 is required to be on paper under Code of Civil Procedure section 271(a). Subdivision (d) therefore 30 specifies that an electronic copy may be kept, to clarify that the paper original need not be kept by 31 the court.

NAME: FIRM NAME: STREET ADDRESS: CITY: STATE: STATE	ATTORNEY OR PARTY WITHOUT ATTORNEY:	STATE BAR NO.:	
STATE: ZP CODE: TREET ADDRESS. CITY: STATE: ZP CODE: FAX NO: STATE: ZP CODE: FAX NO: STATE: ZP CODE: FAX NO: STATE: ZP CODE: MANING ADDRESS. ATTOMARY FOR INAMP: STREET ADDRESS. MANING ADDRESS. CITY AND ZP CODE: BRANCH NAME Plaintiff/Petitioner: Defendant/Respondent: NOTICE OF APPEAL CROSS-APPEAL CASE NUMBER: (UNLIMITED CIVIL CASE) NOTICE: Please read Information on Appeal Procedures for Unlimited Civil Cases (Judicial Council form APP-001) before completing this form. This form must be filed in the superior court, not in the Court of Appeal. A copy of this form must also be served on the other party or parties to this appeal. You may use an applicable Judicial Council form (such as APP-009 or APP-009E) for the proof of service. When this document has been completed and a copy served, the original may then be filed with the court with proof of service. 1. NOTICE IS HEREBY GIVEN that (name): appeals from the following judgment or order in this case, which was entered on (date): Judgment after rourt trial Default judgment Judgment after an order granting a summary judgment motion Judgment after an order granting a summary judgment motion Judgment after an order granting a summary judgment motion Judgment after an order granting a summary judgment motion Judgment after and state and service sustaining a demurer An order after judgment under Code of Civil Procedure, § 904.1(a)(2) An order or judgment under Code of Civil Procedure, § 904.1(a)(3) Other (describe and specify code section that authorizes this appeal): 2. For cross-appeals only: a. Date notice of appeal was filed in original appeal: b. Date superior court clerk mailed notice of original appeal: c. Court of Appeal case number (# known):		–	FUR COURT USE ONLY
STATE: ZIP CODE: CONTROLL CASE NUMBER			
TELEFORE NO: FAX NO: EMBLE RODESS ATTORNET FOR PRIME: STREET ADDRESS ATTORNET FOR PRIME: SUPERIOR COURT OF CALIFORNIA, COUNTY OF STREET ADDRESS: CITY AND ZE OCCOE SHANGH MAME. Plaintiff/Petitioner: Defendant/Respondent: [NOTICE OF APPEAL CROSS-APPEAL CASE (Judicial Council form APP-401) before completing this form. This form must be filed in the superior court, not in the Court of Appeal. A copy of this form must also be served on the other party or parties to this appeal. You may use an applicable Judicial Council form (such as APP-409) or APP-409E) for the proof of service. When this document has been completed and a copy served, the original may then be filed with the court with proof of service. 1. NOTICE IS HEREBY GIVEN that (name): appeals from the following judgment or order in this case, which was entered on (date): Judgment after court trial Judgment after an order granting a summary judgment motion Judgment of dismissal after an order sustaining a demurrer An order after judgment under Code of Civil Procedure, § 904.1(a)(2) An order or judgment under Code of Civil Procedure, § 904.1(a)(3) Other (describe and specify code section that authorizes this appeal): 2. For cross-appeals only: a. Date notice of appeal was filed in original appeal: b. Date superior court clerk mailed notice of original appeal: c. Court of Appeal case number (if known):			
TREETHORE NO: ### AUDITION OF THE NUMBER ATTORNS FOR QUARTY SUPERIOR COURT OF CALIFORNIA, COUNTY OF ### TREET HORES MALINA ADDRESS MALIN		STATE: ZIP CODE:	
WOULD ADDRESS ATTORNEY FOR (name): WERRING COURT OF CALIFORNIA, COUNTY OF STREET ADDRESS CITY AND JP CODE: BRANCH NAME: Plaintiff/Petitioner: Defendant/Respondent: (UNLIMITED CIVIL CASE) Notice: Please read Information on Appeal Procedures for Unlimited Civil Cases (Judicial Council form APP-001) before completing this form. This form must be filed in the superior court, not in the Court of Appeal. A copy of this form must also be served on the other party or parties to this appeal. You may use an applicable Judicial Council form (such as APP-009 or APP-009E) for the proof of service. When this document has been completed and a copy served, the original may then be filed with the court with proof of service. 1. NOTICE IS HEREBY GIVEN that (name): appeals from the following judgment or order in this case, which was entered on (date): Judgment after jury trial Default judgment Judgment of dismissal under Code of Civil Procedure, § 8581d, 583.250, 583.360, or 583.430 Judgment of dismissal after an order sustaining a demurrer An order after judgment under Code of Civil Procedure, § 904.1(a)(2) An order or judgment under Code of Civil Procedure, § 940.1(a)(3)—(13) Other (describe and specify code section that authorizes this appeal): 2. For cross-appeals only: a. Date notice of appeal was filed in original appeal: b. Date superior court clerk mailed notice of original appeal: c. Court of Appeal case number (if known):			
SUPERIOR COURT OF CALIFORNIA, COUNTY OF STREET ADDRESS MALINA ADDRESS Plaintiff/Petitioner: Defendant/Respondent: NOTICE OF APPEAL			
SUPERIOR COURT OF CALIFORNIA, COUNTY OF STREET ADDRESS. COTY AND JE COODE. STRANGER JAME Plaintiff/Petitioner: Defendant/Respondent: NOTICE OF APPEAL CROSS-APPEAL (UNLIMITED CIVIL CASE) Notice: Please read Information on Appeal Procedures for Unlimited Civil Cases (Judicial Council form APP-001) before completing this form. This form must be filed in the superior court, not in the Court of Appeal. A copy of this form must also be served on the other party or parties to this appeal. You may use an applicable Judicial Council form (such as APP-009 or APP-009E) for the proof of service. When this document has been completed and a copy served, the original may then be filed with the court with proof of service. 1. NOTICE IS HEREBY GIVEN that (name): appeals from the following judgment or order in this case, which was entered on (date): Judgment after jury trial Judgment after court trial Default judgment Judgment of dismissal under Code of Civil Procedure, §§ 881d, 583.250, 583.360, or 583.430 Judgment of dismissal after an order sustaining a demurrer An order after judgment under Code of Civil Procedure, § 904.1(a)(2) An order or judgment under Code of Civil Procedure, § 904.1(a)(2) An order or judgment under Code of Civil Procedure, § 904.1(a)(2) An order or judgment under Code of Civil Procedure, § 904.1(a)(2) An order or judgment under Code of Civil Procedure, § 904.1(a)(2) An order or judgment under Code of Civil Procedure, § 904.1(a)(2) An order or judgment under Code of Civil Procedure, § 904.1(a)(3)—(13) Other (describe and specify code section that authorizes this appeal): 2. For cross-appeals only: a. Date notice of appeal was filed in original appeal: b. Date superior court clerk mailed notice of original appeal: c. Court of Appeal case number (if known):			
MOTICE Please read Information on Appeal Procedures for Unlimited Civil Cases (Judicial Council form APP-001) before completing this form. This form must be filed in the superior court, not in the Court of Appeal. A copy of this form must also be served on the other party or parties to this appeal. You may use an applicable Judicial Council form (Lours as APP-009 or APP-009) for the proof of service. When this document has been completed and a copy served, the original may then be filed with the court with proof of service. 1. NOTICE IS HEREBY GIVEN that (name):		ITY OF	
MAUNA ADRESS: CITY AND ZIP CODE: BRANCH NAME Plaintiff/Petitioner: Defendant/Respondent: NOTICE OF APPEAL CROSS-APPEAL (UNLIMITED CIVIL CASE) Notice: Please read Information on Appeal Procedures for Unlimited Civil Cases (Judicial Council form APP-001) before completing this form. This form must be filed in the superior court, not in the Court of Appeal. A copy of this form must also be served on the other party or parties to this appeal. You may use an applicable Judicial Council form (such as APP-009 or APP-009E) for the proof of service. When this document has been completed and a copy served, the original may then be filed with the court with proof of service. 1. NOTICE IS HEREBY GIVEN that (name): appeals from the following judgment or order in this case, which was entered on (date): Judgment after court trial Default judgment Judgment of dismissal under Code of Civil Procedure, § 581d, 583.250, 583.360, or 583.430 Judgment of dismissal after an order sustaining a demurrer An order after judgment under Code of Civil Procedure, § 904.1(a)(2) An order after judgment under Code of Civil Procedure, § 904.1(a)(3)—(13) Other (describe and specify code section that authorizes this appeal): 2. For cross-appeals only: a. Date notice of appeal was filed in original appeal: b. Date superior court clerk mailed notice of original appeal: c. Court of Appeal case number (if known): Date:		111 01	
CASE NUMBER: Plaintiff/Peltitioner:			
Plaintiff/Petitioner: Defendant/Respondent: NOTICE OF APPEAL			
Defendant/Respondent: NOTICE OF APPEAL CROSS-APPEAL (UNLIMITED CIVIL CASE) Notice: Please read Information on Appeal Procedures for Unlimited Civil Cases (Judicial Council form APP-001) before completing this form. This form must be filed in the superior court, not in the Court of Appeal. A copy of this form must also be served on the other party or parties to this appeal. You may use an applicable Judicial Council form (such as APP-009 or APP-009E) for the proof of service. When this document has been completed and a copy served, the original may then be filed with the court with proof of service. 1. NOTICE IS HEREBY GIVEN that (name): appeals from the following judgment or order in this case, which was entered on (date): Judgment after jury trial Judgment after oour trial Default judgment of dismissal under Code of Civil Procedure, § \$81d, 583.250, 583.360, or 583.430 Judgment of dismissal under Code of Civil Procedure, § \$94.1(a)(2) An order after judgment under Code of Civil Procedure, § 904.1(a)(2) An order or judgment under Code of Civil Procedure, § 904.1(a)(3)—(13) Other (describe and specify code section that authorizes this appeal): 2. For cross-appeals only: a Date notice of appeal was filed in original appeal: c. Court of Appeal case number (if known): Date:			
Notice: Please read Information on Appeal Procedures for Unlimited Civil Cases (Judicial Council form APP-001) before completing this form. This form must be filed in the superior court, not in the Court of Appeal. A copy of this form must also be served on the other party or parties to this appeal. You may use an applicable Judicial Council form (such as APP-009 or APP-009E) for the proof of service. When this document has been completed and a copy served, the original may then be filed with the court with proof of service. 1. NOTICE IS HEREBY GIVEN that (name):			
Notice: Please read Information on Appeal Procedures for Unlimited Civil Cases (Judicial Council form APP-001) before completing this form. This form must be filed in the superior court, not in the Court of Appeal. A copy of this form must also be served on the other party or parties to this appeal. Own any use an applicable Judicial Council form (such as APP-009 or APP-009E) for the proof of service. When this document has been completed and a copy served, the original may then be filed with the court with proof of service. 1. NOTICE IS HEREBY GIVEN that (name): appeals from the following judgment or order in this case, which was entered on (date): Judgment after jury trial Judgment after court trial Default judgment Judgment of dismissal under Code of Civil Procedure, § 581d, 583.250, 583.360, or 583.430 Judgment of dismissal after an order sustaining a demurer An order after judgment under Code of Civil Procedure, § 904.1(a)(2) An order or judgment under Code of Civil Procedure, § 904.1(a)(3)-(13) Other (describe and specify code section that authorizes this appeal): 2. For cross-appeals only: a. Date notice of appeal was filed in original appeal: b. Date superior court clerk mailed notice of original appeal: c. Court of Appeal case number (if known):	Defendant/Respondent:		
Notice: Please read Information on Appeal Procedures for Unlimited Civil Cases (Judicial Council form APP-001) before completing this form. This form must be filed in the superior court, not in the Court of Appeal. A copy of this form must also be served on the other party or parties to this appeal. You may use an applicable Judicial Council form (such as APP-009 or APP-009E) for the proof of service. When this document has been completed and a copy served, the original may then be filed with the court with proof of service. 1. NOTICE IS HEREBY GIVEN that (name): appeals from the following judgment or order in this case, which was entered on (date): Judgment after jury trial Judgment after court trial Default judgment Judgment of dismissal under Code of Civil Procedure, §§ 581d, 583.250, 583.360, or 583.430 Judgment of dismissal under Code of Civil Procedure, § 904.1(a)(2) An order after judgment under Code of Civil Procedure, § 904.1(a)(2) An order or judgment under Code of Civil Procedure, § 904.1(a)(3)—(13) Other (describe and specify code section that authorizes this appeal): 2. For cross-appeals only: a. Date notice of appeal was filed in original appeal: b. Date superior court clerk mailed notice of original appeal: c. Court of Appeal case number (if known):	NOTICE OF APPEA	L CROSS-APPEAL	CASE NUMBER:
APP-001) before completing this form. This form must be filed in the superior court, not in the Court of Appeal. A copy of this form must also be served on the other party or parties to this appeal. You may use an applicable Judicial Council form (such as APP-009 or APP-009E) for the proof of service. When this document has been completed and a copy served, the original may then be filed with the court with proof of service. 1. NOTICE IS HEREBY GIVEN that (name): appeals from the following judgment or order in this case, which was entered on (date): Judgment after jury trial Judgment after court trial Default judgment Judgment of dismissal under Code of Civil Procedure, § \$581d, 583.250, 583.360, or 583.430 Judgment of dismissal after an order sustaining a demurrer An order after judgment under Code of Civil Procedure, § 904.1(a)(2) An order or judgment under Code of Civil Procedure, § 904.1(a)(3)—(13) Other (describe and specify code section that authorizes this appeal): 2. For cross-appeals only: a. Date notice of appeal was filed in original appeal: b. Date superior court clerk mailed notice of original appeal: c. Court of Appeal case number (if known):	(UNLIMIT	ED CIVIL CASE)	
APP-001) before completing this form. This form must be filed in the superior court, not in the Court of Appeal. A copy of this form must also be served on the other party or parties to this appeal. You may use an applicable Judicial Council form (such as APP-009 or APP-009E) for the proof of service. When this document has been completed and a copy served, the original may then be filed with the court with proof of service. 1. NOTICE IS HEREBY GIVEN that (name): appeals from the following judgment or order in this case, which was entered on (date): Judgment after jury trial Judgment after court trial Default judgment Judgment of dismissal under Code of Civil Procedure, § \$581d, 583.250, 583.360, or 583.430 Judgment of dismissal after an order sustaining a demurrer An order after judgment under Code of Civil Procedure, § 904.1(a)(2) An order or judgment under Code of Civil Procedure, § 904.1(a)(3)—(13) Other (describe and specify code section that authorizes this appeal): 2. For cross-appeals only: a. Date notice of appeal was filed in original appeal: b. Date superior court clerk mailed notice of original appeal: c. Court of Appeal case number (if known):	`	·	1
appeals from the following judgment or order in this case, which was entered on (date): Judgment after court trial Default judgment Judgment after an order granting a summary judgment motion Judgment of dismissal under Code of Civil Procedure, §§ 581d, 583.250, 583.360, or 583.430 Judgment of dismissal after an order sustaining a demurrer An order after judgment under Code of Civil Procedure, § 904.1(a)(2) An order or judgment under Code of Civil Procedure, § 904.1(a)(3)—(13) Other (describe and specify code section that authorizes this appeal): 2. For cross-appeals only: a. Date notice of appeal was filed in original appeal: b. Date superior court clerk mailed notice of original appeal: c. Court of Appeal case number (if known):	APP-001) before completing this A copy of this form must also be applicable Judicial Council form	form. This form must be filed in the served on the other party or partie (such as APP-009 or APP-009E) fo	e superior court, not in the Court of Appeal. es to this appeal. You may use an r the proof of service. When this document
 a. Date notice of appeal was filed in original appeal: b. Date superior court clerk mailed notice of original appeal: c. Court of Appeal case number (if known): Date:	appeals from the following judgment of Judgment after jury trial Judgment after court trial Default judgment Judgment after an order granting Judgment of dismissal under Co Judgment of dismissal after an order after judgment under Co An order or judgment under Co	g a summary judgment motion de of Civil Procedure, §§ 581d, 583.250, order sustaining a demurrer tode of Civil Procedure, § 904.1(a)(2) de of Civil Procedure, § 904.1(a)(3)–(13)	
<u> </u>	b. Date superior court clerk mailed n	otice of original appeal:	
<u> </u>	Date:		
(SIGNATURE OF PARTY OR ATTORNEY)			
(SIGNATURE OF PARTY OR ATTORNEY)			
(TYPE OR PRINT NAME) (SIGNATURE OF PARTY OR ATTORNEY)		•	
	(TYPE OR PRINT NAME)	<u> </u>	(SIGNATURE OF PARTY OR ATTORNEY)

Page 1 of 1

APP-003

ATTORNEY (name, State Bar number, and address):	STATE BAR NO.:	
NAME:		
FIRM NAME:		
STREET ADDRESS:		
CITY:	STATE: ZIP CODE:	
TELEPHONE NO.:	FAX NO.:	
E-MAIL ADDRESS:		
ATTORNEY FOR (name):		
SUPERIOR COURT OF CALIFORNIA, CO	UNTY OF	
STREET ADDRESS:		
MAILING ADDRESS: CITY AND ZIP CODE:		
BRANCH NAME:		
PLAINTIFF/PETITIONER:		
DEFENDANT/RESPONDENT:		
	ESIGNATING RECORD ON APPEAL ITED CIVIL CASE)	SUPERIOR COURT CASE NUMBER:
RE: Appeal filed on (date):		COURT OF APPEAL CASE NUMBER (if known):
Notice: Please read form APP-00 not in the Court of Appeal.	01 before completing this form. This forn	n must be filed in the superior court,
1. RECORD OF THE DOCUMENT	TS FILED IN THE SUPERIOR COURT	
I elect to use the following method a, b, c, d, or e and fill in any require	of providing the Court of Appeal with a record of ed information):	the documents filed in the superior court (check
a. A clerk's transcript under form.)	rule 8.122. (You must check (1) or (2) and fill ou	t the clerk's transcript section on page 2 of this
	or court clerk for this transcript myself when I received that if I do not pay for this transcript, it will no	
	erk's transcript be provided to me at no cost becaing document with this notice designating the rec	
(a) An order grantin	ng a waiver of court fees and costs under rule 3.5	0 et seq.; or
(b) An application for	or a waiver of court fees and costs under rule 3.5 to prepare and file this application.)	·
b. An appendix under rule 8		
Appellate Districts, permineselect this option if your a	rt file under rule 8.128. (NOTE: Local rules in the it parties to stipulate to use the original superior of appeal is in one of these districts and all the parti rk's transcript in this case. Attach a copy of this s	ourt file instead of a clerk's transcript; you may es have stipulated to use the original superior
	ler rule 8.134. (You must complete item 2b(2) be are required to be included in the clerk's transcri	
	r rule 8.137. (You must complete item 2b(3) belo locuments that are required to be included in the	
RECORD OF ORAL PROCEED I elect to proceed:	DINGS IN THE SUPERIOR COURT	
a. WITHOUT a record of the proceedings in the superi	e oral proceedings in the superior court. I understor court, the Court of Appeal will not be able to content or made in the superior court proceeding	onsider what was said during those proceedings
		Page 1 of 4

С	ASE	NAM	E:	SUPERIOR COURT CASE NUMBER:
2	b.		WITH the following record of the oral proceedings in the superior court:	
		(1)	A reporter's transcript under rule 8.130. (You must fill out the reporter's tr	anscript section on page 3 of this form.) I
			have (check all that apply):	
			(a) Deposited the approximate cost of transcribing the designated process. 130(b)(1).	edings with this notice as provided in rule
			(b) Attached a copy of a Transcript Reimbursement Fund application file	d under rule 8.130(c)(1).
			(c) Attached the reporter's written waiver of a deposit for (check either (i,) or (ii)):
			(i) all of the designated proceedings.	
			(ii) part of the designated proceedings.	
			(d) Attached a certified transcript under rule 8.130(b)(3)(C).	
		(2)	An agreed statement. (Check and complete either (a) or (b) below.)	
			(a) I have attached an agreed statement to this notice.	
			(b) All the parties have agreed in writing (stipulated) to try to agree on a stipulation to this notice.) I understand that, within 40 days after I file agreed statement or a notice indicating the parties were unable to ag designating the record on appeal.	the notice of appeal, I must file either the
		(3)	A settled statement under rule 8.137. (You must attach the motion require	ed under rule 8.137(a) to this form.)
3.	RE	COF	RD OF AN ADMINISTRATIVE PROCEEDING TO BE TRANSMITTED T	O THE REVIEWING COURT
		th	request that the clerk transmit to the reviewing court under rule 8.123 the record at was admitted into evidence, refused, or lodged in the superior court (give the roceeding):	
			Title of Administrative Proceeding	Date or Dates
4.	(Yo	ou mu docu Req	E DESIGNATING CLERK'S TRANSCRIPT ust complete this section if you checked item 1a. above indicating that you elect uments filed in the superior court.) uired documents. The clerk will automatically include the following items in the each document was filed or, if that is not available, the date the document was	clerk's transcript, but you must provide the
			Document Title and Description	Date of Filing
		(1)	Notice of appeal	
		(2)	Notice designating record on appeal (this document)	
		(3)	Judgment or order appealed from	
		(4)	Notice of entry of judgment (if any)	
		(5)	Notice of intention to move for new trial or motion to vacate the judgment, for judgment, for judgment to the variety of the v	udamont
			notwithstanding the verdict, or for reconsideration of an appealed order (if any	
		(6)	Ruling on one or more of the items listed in (5)	

APP-003

C	ASE	NAME	:	SUPERIOR COURT CASI	E NUMBER:
4.	NC	TICE	DESIGNATING CLERK'S TRANSCRIPT		
	b.		tional documents. (If you want any documents from the superior court procee e to be included in the clerk's transcript, you must identify those documents he		the items listed in 4a.
			I request that the clerk include the following documents from the superior could identify each document you want included by its title and provide the date it we the document was signed.)		
			Document Title and Description		Date of Filing
		(8)			
		(9)			
		(10)			
		(11)			
		(12)			
			See additional pages.		
	c.	Exhi	bits to be included in clerk's transcript		
			I request that the clerk include in the transcript the following exhibits that were the superior court (for each exhibit, give the exhibit number, such as Plaintiff's of the exhibit. Indicate whether or not the court admitted the exhibit into eviden	s #1 or Defendant's	
			Exhibit Number Description		Admitted (Yes/No)
		(1)			
		(2)			
		(3)			
		(4)			
		(5)			
			See additional pages.		
5.	NC	OTICE	DESIGNATING REPORTER'S TRANSCRIPT		
			st complete this section if you checked item 2b(1) above indicating that you ele al proceedings in the superior court. Please remember that you must pay for th		
	a.	I requ	uest that the reporters provide (check one):		
		(1)	My copy of the reporter's transcript in paper format.		
		(2)	My copy of the reporter's transcript in computer-readable format.		
		(3)	My copy of the reporter's transcript in paper format and a second copy	in computer-reada	ble format.
		(Cod	e Civ. Proc., § 271; Cal. Rules of Court, rule 8.130(f)(4).)		

APP-003

CASE					
	NAME:			SUPERIOR COURT CASE NUI	MBER:
b.	proceeding the examina	s It the following proceedings in the super you want included by its date, the departion of jurors, motions before trial, the to precorded the proceedings, and whether	rtment in which it took place aking of testimony, or the gi	e, a description of the proce iving of jury instructions—th	edings—for example ne name of the court
	Date	Department Full/Partial Day	Description	Reporter's Name	Prev. prepared?
	(1)				Yes No
	(2)				☐ Yes ☐ No
	(3)				Yes No
	(4)				☐ Yes ☐ No
	(5)				☐ Yes ☐ No
	(6)				Yes No
	(7)				☐ Yes ☐ No
ate:					

	COURT OF APPEAL,	APPELLATE DISTRICT, DIVIS	SION COURT OF APPEAL CASE NUMBER (if known):	
ATT	ORNEY OR PARTY WITHOUT ATTORNEY:	STATE BAR NO:		
NAM	IE:		FOR COURT USE ONLY	
	M NAME:			
	EET ADDRESS:	07475 700005		
CITY	(: EPHONE NO.:	STATE: ZIP CODE:		
	AIL ADDRESS:	TAXNO		
	ORNEY FOR (name):			
	APPELLANT:			
RE	SPONDENT:			
SUI	PERIOR COURT OF CALIFORNIA	, COUNTY OF		
STI	REET ADDRESS:			
	ILING ADDRESS:			
	/ AND ZIP CODE:			
	BRANCH NAME: JUDGES (all who			
	rticipated in case):		SUPERIOR COURT CASE NUMBER:	
	CIVIL CASE	INFORMATION STATEMENT		
the juc "ei lim	e notification of the filing of the dgment or order being appeal ntered"). A copy of this form nited civil case (Code Civ. Pro	ne notice of appeal required under re led that shows the date it was entere must also be served on the other pa	Court of Appeal within 15 days after the clerk mainle 8.100(e)(1). You must attach to this form a coped (see Cal. Rules of Court, rule 8.104 for definitionarty or parties to this appeal. (CAUTION: An appeal appellate division of the superior court (Code Civ. nims cases]).	y of the n of Il in a
Α	APPEALABILITY	PART I – APPEAL INI	FORMATION	
٠	Appeal is from:			
	Judgment after jury tr	ial		
	Judgment after court	ınaı		
	Default judgment			
		der granting a summary judgment moti		
	Judgment of dismissa	al under Code Civ. Proc., § 581d, 583.2	250, 583.360, or 583.430	
	Judgment of dismissa	al after an order sustaining a demurrer		
	An order after judgme	ent under Code Civ. Proc., § 904.1(a)(2	2)	
	An order or judgment	under Code Civ. Proc., § 904.1(a)(3)-	-(13)	
	Other (describe and s	specify code section that authorizes this	s appeal):	
	2. Does the judgment appealed	ed from dispose of all causes of action.	, including all cross-actions between the parties?	
	Yes No (If r	no, please explain why the judgment is	appealable):	
B.	TIMELINESS OF APPEAL (Pr	ovide all applicable dates.)	,	
	Date of entry of judgment of			
			as served by the clerk or by a party under California F	Rules of
	3. Was a motion for new trial, denied?	for judgment notwithstanding the verd	ict, for reconsideration, or to vacate the judgment made	de and
	Yes No (If y	ves, please specify the type of motion):		
	Date notice of intention	on to move for new trial (if any) filed:		
	Date motion filed:	Date motion denied:	Date denial served:	
	4. Date notice of appeal	or cross-appeal filed:		
	BANKRUPTCY OR OTHER S			
	Is there a related bankruptcy	case or a court-ordered stay that affect of the bankruptcy petition [without attact		
	any stay order.)			Page 1 of 4

CIVIL CASE INFORMATION STATEMENT (Appellate)

www.courts.ca.gov

LATE CASE HISTORY (Provide additional infestly been, any appeal, writ, or other proceeding the court case no.: In trial court: CE REQUIREMENTS The control of documents in this matter, including a not be public officer or agency under California Rules In No (If yes, please indicate the rule of the second o	ng related to thing the court): Title of case of the court of the cou	is case per e: case no.: petition, of the period of the p	nding in any California appellate court? or brief, required on the Attorney General or other r a statute?
of trial court: CE REQUIREMENTS ce of documents in this matter, including a not by public officer or agency under California Rules No (If yes, please indicate the rule 8.29 (e.g., constitutional challenge; state of us. & Prof. Code, §16750.2 (Antitrust) us. & Prof. Code, § 17209 (Unfair Competition us. & Prof. Code, § 17536.5 (False advertising tiv. Code, § 51.1 (Unruh, Ralph, or Bane Civil cts; antiboycott cause of action; sexual harass usiness or professional relations; civil rights a district attorney) viv. Code, § 55.2 (Disabled access to public	Trial court of appeal, ules of Court, rule or statute the or county party on Act) Rights sement in	petition, or ule 8.29 or hat applies G G G G G F F	r a statute? Code Civ. Proc., § 1355 (Escheat) Gov. Code, § 946.6(d) (Actions against public entities) Gov. Code, § 4461 (Disabled access to public buildings Gov. Code, § 12656(a) (False Claims Act) Health & Saf. Code, § 19954.5 (Accessible seating and accommodations) Health & Saf. Code, § 19959.5 (Disabled access to privately funded public accommodations)
CE REQUIREMENTS ce of documents in this matter, including a not by public officer or agency under California Rules	otice of appeal, ules of Court, rule or statute the or county party on Act) Rights sement in	petition, of ule 8.29 or hat applies by Grant Gr	r a statute? Code Civ. Proc., § 1355 (Escheat) Gov. Code, § 946.6(d) (Actions against public entities) Gov. Code, § 4461 (Disabled access to public buildings Gov. Code, § 12656(a) (False Claims Act) Health & Saf. Code, § 19954.5 (Accessible seating and accommodations) Health & Saf. Code, § 19959.5 (Disabled access to privately funded public accommodations)
ce of documents in this matter, including a not by public officer or agency under California Rules. No (If yes, please indicate the rule 8.29 (e.g., constitutional challenge; state of us. & Prof. Code, § 16750.2 (Antitrust) us. & Prof. Code, § 17209 (Unfair Competition us. & Prof. Code, § 17536.5 (False advertising tiv. Code, § 51.1 (Unruh, Ralph, or Bane Civil cts; antiboycott cause of action; sexual harass usiness or professional relations; civil rights a district attorney)	ules of Court, rule or statute the or county party on Act) Rights sment in	ule 8.29 or hat applies y)	r a statute? Code Civ. Proc., § 1355 (Escheat) Gov. Code, § 946.6(d) (Actions against public entities) Gov. Code, § 4461 (Disabled access to public buildings Gov. Code, § 12656(a) (False Claims Act) Health & Saf. Code, § 19954.5 (Accessible seating and accommodations) Health & Saf. Code, § 19959.5 (Disabled access to privately funded public accommodations)
ry public officer or agency under California Rules No (If yes, please indicate the rules 29 (e.g., constitutional challenge; state of us. & Prof. Code, §16750.2 (Antitrust) us. & Prof. Code, § 17209 (Unfair Competition us. & Prof. Code, § 17536.5 (False advertising tiv. Code, § 51.1 (Unruh, Ralph, or Bane Civil cts; antiboycott cause of action; sexual harass usiness or professional relations; civil rights a district attorney)	ules of Court, rule or statute the or county party on Act) Rights sment in	ule 8.29 or hat applies y)	r a statute? Code Civ. Proc., § 1355 (Escheat) Gov. Code, § 946.6(d) (Actions against public entities) Gov. Code, § 4461 (Disabled access to public buildings Gov. Code, § 12656(a) (False Claims Act) Health & Saf. Code, § 19954.5 (Accessible seating and accommodations) Health & Saf. Code, § 19959.5 (Disabled access to privately funded public accommodations)
us. & Prof. Code, §16750.2 (Antitrust) us. & Prof. Code, § 17209 (Unfair Competition us. & Prof. Code, § 17536.5 (False advertising iv. Code, § 51.1 (Unruh, Ralph, or Bane Civil cts; antiboycott cause of action; sexual harass usiness or professional relations; civil rights ac istrict attorney) iv. Code, § 55.2 (Disabled access to public	n Act) ng) Rights ssment in	G G G G G G G G G G G G G G G G G G G	Gov. Code, § 946.6(d) (Actions against public entities) Gov. Code, § 4461 (Disabled access to public buildings Gov. Code, § 12656(a) (False Claims Act) Health & Saf. Code, § 19954.5 (Accessible seating and accommodations) Health & Saf. Code, § 19959.5 (Disabled access to privately funded public accommodations)
us. & Prof. Code, § 17209 (Unfair Competition us. & Prof. Code, § 17536.5 (False advertising iv. Code, § 51.1 (Unruh, Ralph, or Bane Civil cts; antiboycott cause of action; sexual harass usiness or professional relations; civil rights a district attorney)	ng) Rights ssment in	G G G G G G G G G G G G G G G G G G G	Gov. Code, § 4461 (Disabled access to public buildings Gov. Code, § 12656(a) (False Claims Act) Health & Saf. Code, § 19954.5 (Accessible seating and accommodations) Health & Saf. Code, § 19959.5 (Disabled access to privately funded public accommodations)
us. & Prof. Code, § 17536.5 (False advertising iv. Code, § 51.1 (Unruh, Ralph, or Bane Civil cts; antiboycott cause of action; sexual harass usiness or professional relations; civil rights a district attorney) iv. Code, § 55.2 (Disabled access to public	ng) Rights ssment in	G	Gov. Code, § 12656(a) (False Claims Act) Health & Saf. Code, § 19954.5 (Accessible seating and accommodations) Health & Saf. Code, § 19959.5 (Disabled access to privately funded public accommodations)
iv. Code, § 51.1 (Unruh, Ralph, or Bane Civil cts; antiboycott cause of action; sexual harass usiness or professional relations; civil rights a strict attorney) iv. Code, § 55.2 (Disabled access to public	Rights sment in	H a H p P	Health & Saf. Code, § 19954.5 (Accessible seating and accommodations) Health & Saf. Code, § 19959.5 (Disabled access to privately funded public accommodations)
cts; antiboycott cause of action; sexual harass usiness or professional relations; civil rights a istrict attorney) iv. Code, § 55.2 (Disabled access to public	sment in	a	accommodations) Health & Saf. Code, § 19959.5 (Disabled access to privately funded public accommodations)
			Pub. Resources Code. § 21167.7 (CEQA)
onveyances, accommodations, and housing)			ab: 11000a: 000 00a0, 3 = 110: 11 (0 = a; 1)
			Other (specify statute):
PART	II – NATURE	E OF ACT	TION
of action (check all that apply):			
Tort a. Medical malpractice	al property b.	Ot	
e. Other tort (describe):	5) b	Adminis	strative mandate (Code Civ. Proc., § 1094.5) describe):
Writ proceedings in superior court a Mandate (Code Civ. Proc., § 1085 c Prohibition (Code Civ. Proc., § 110	02) u		
Writ proceedings in superior court a Mandate (Code Civ. Proc., § 1085	02) u		Al
	Real property rights a Title of real Tort a Medical malpractice c Other personal injury e Other tort (describe): Trust proceedings Writ proceedings in superior court a Mandate (Code Civ. Proc., § 108)	Real property rights a Title of real property b. Tort a Medical malpractice b d e Other personal injury d e Other tort (describe): Trust proceedings Writ proceedings in superior court a Mandate (Code Civ. Proc., § 1085) b c Prohibition (Code Civ. Proc., § 1102) d	Real property rights a Title of real property b Of Tort a Medical malpractice

APPELLATE CASE TITLE:	APPELLATE COURT CASE NUMBER:

PART III - PARTY AND ATTORNEY INFORMATION

In the spaces below or on a separate page or pages, list all the parties and all their attorneys of record who will participate in the appeal. For each party, provide all of the information requested on the left side of the page. On the right side of the page, if a party is self-represented please check the appropriate box and provide the party's mailing address, telephone number, fax number, and e-mail address. If a party is represented by an attorney, on the right side of the page, check the appropriate box and provide all of the requested information about that party's attorney.

requested information about that party's attorney.	the right side of the page, check the appropriate box and provide all of the
Responses to Part III are attached instead of below	1
Name of Party: Appellate court designation: Appellant Respondent Trial court designation: Plaintiff Defendant	Represented by attorney Name of attorney: State Bar no: Firm name: Mailing address: Telephone no.: Fax no:
Other (specify):	E-Mail address:
Name of Party: Appellate court designation: Appellant Respondent Trial court designation:	Represented by attorney Self-represented Name of attorney: State Bar no: Firm name: Mailing address:
Plaintiff Defendant Other (specify):	Telephone no.: Fax no:
Name of Party: Appellate court designation: Appellant Respondent Trial court designation: Plaintiff Defendant Other (specify):	Represented by attorney Self-represented Name of attorney: State Bar no: Firm name: Mailing address: Telephone no.: Fax no: E-Mail address:
Name of Party: Appellate court designation: Appellant Respondent Trial court designation:	Represented by attorney Self-represented Name of attorney: State Bar no: Firm name: Mailing address:
Plaintiff Defendant Other (specify):	Telephone no.: Fax no: E-Mail address:
Additional pages attached Date:	
This statement is prepared and submitted by:	(SIGNATURE OF ATTORNEY OR SELF-REPRESENTED PARTY)

APP-004 [Rev. January 1, 2017]

APPELLATE CASE TITLE:	APPELLATE COURT CASE NUMBER:		
NOTICE TO PARTIES: A copy of this must be served on the other party or parties to this appeal. If served by mail or personal delivery, A PARTY TO THE APPEAL MAY NOT PERFORM THE MAILING OR DELIVERY HIMSELF OR HERSELF. Electronic service is authorized only if ordered by the court or if the party served has agreed to accept electronic service. A person who is at least 18 years old must complete the information below and serve all pages of this document. When all pages of this document have been completed and a copy served, the original may then be filed with the court.			
PROOF OF SERVICE			
Mail Personal Service El	ectronic Service		
1. At the time of service I was at least 18 years of age.			
2. My residence or business address is (specify):			
3. I mailed, personally delivered, or electronically served a copy of the <i>Civil Case Informati (complete a, b, or c)</i> :	tion Statement (Appellate) as follows		
 a. Mail. I am a resident of or employed in the county where the mailing occurred (1) I enclosed a copy in an envelope and 	and am not a party to this legal action.		
(a) deposited the sealed envelope with the United States Postal Service			
(b) placed the envelope for collection and mailing on the date and at the ordinary business practices. I am readily familiar with this business's correspondence for mailing. On the same day that correspondence is deposited in the ordinary course of business with the United States F postage fully prepaid.	practice for collecting and processing s placed for collection and mailing, it is		
(2) The envelope was addressed and mailed as follows:(a) Name of person served:			
(b) Address on envelope:			
 (c) Date of mailing: (d) Place of mailing (city and state): b. Personal delivery. I am not a party to this legal action. I personally delivered (1) Name of person served: 	a copy as follows:		
(2) Address where delivered:			
(3) Date delivered:			
(4) Time delivered:c. Electronic service. My electronic service address is (specify):			
I electronically served a copy as follows:			
(1) Name of person served:			
(2) Electronic service address of person served:(3) On (date):			
I declare under penalty of perjury under the laws of the State of California that the foregoing	g is true and correct.		
Date:			
(TYPE OR PRINT NAME)	(CICNATURE OF DECLARANT)		
(TITE ON FINISH IMANIE)	(SIGNATURE OF DECLARANT)		

The diagram appear in the appear in	in the above official action.
Date:	
Date.	
(TYPE OR PRINT NAME)	(SIGNATURE OF APPELLANT OR ATTORNEY)

NOTE: File this form in the superior court if the record has not yet been filed in the Court of Appeal. If the record has already been filed in the Court of Appeal, you cannot use this form; you must file a request for dismissal in the Court of Appeal. You can use form APP-007 to file a request for dismissal in the Court of Appeal. A copy of this form must also be served on the other party or parties to this appeal, and proof of service filed with this form. You may use an applicable Judicial Council form (such as APP-009 or APP-009E) for the proof of service. When this document has been completed and a copy served, the original may then be filed with the court with proof of service.

COURT OF APPEAL APPELLATE DISTRICT, DIVISION	COURT OF APPEAL CASE NUMBER:
ATTORNEY OR PARTY WITHOUT ATTORNEY: STATE BAR NO.: NAME: FIRM NAME:	SUPERIOR COURT CASE NUMBER:
STREET ADDRESS: CITY: STATE: ZIP CODE: TELEPHONE NO.: E-MAIL ADDRESS:	
ATTORNEY FOR (name):	
APPELLANT: RESPONDENT:	
APPLICATION FOR EXTENSION OF TIME TO FILE BRIEF (CIVIL CASE)	
Notice: Please read Judicial Council form APP-001 before completing t	his form.
1. I (name): request that the time to file appellant's opening brief (AOB) respondent's brief (RB)	
combined respondent's brief (RB) and appellant's opening brief (AOB) (see combined appellant's reply brief (ARB) and respondent's brief (RB) (see rule appellant's reply brief (ARB) now due on (date): be extended to (date):	•
2. I have have not received a rule 8.220 notice. 3. I have received: no previous extensions to file this brief. the following previous extensions: (number of extensions):	
. I am unable to file a stipulation to an extension because the other party is unwilling to stipulate to an extension.	
other reason (please specify):	
5. The last brief filed by any party was: AOB RB RB and Al filed on (date):	OB ARB and RB
6. The record in this case is: Volumes (#) Pages (#) Date filed Appendix/Clerk's Transcript: Reporter's Transcript: Augmentation/Other:	
7. The trial court has ordered the proceedings in this case stayed until this appe	eal is decided.

Page 1 of 2

	APPELLANT: RESPONDENT:	COURT OF APPEAL CASE NUMBER:	
8.	8. The reasons that I need an extension to file this brief are stated below on a separate declaration. You may use Attached Declaration (Court of Appeal) (form APP-031) for this purpose. (Please specify; see Cal. Rules of Court, rule 8.63, for factors used in determining whether to grant extensions):		
9.	For attorneys filing application on behalf of client, I certify that I have delivered a copy court, rule 8.60).	of this application to my client (Cal. Rules of	
10.	10. A proof of service of this application on all other parties is attached (see Cal. Rules of Court, rule 8.50). You may use <i>Proof of Service (Court of Appeal)</i> (form APP-009) or <i>Proof of Electronic Service (Court of Appeal)</i> (form APP-009E) for this purpose.		
l de	eclare under penalty of perjury under the laws of the State of California that the information	ion above is true and correct.	
Da	te:		
	(TYPE OR PRINT NAME)	(SIGNATURE OF PARTY OR ATTORNEY)	
	Order on Application is below on a separate	document	
	ORDER		
EX	TENSION OF TIME IS:		
	Granted to (date):		
	Denied		
Da	te:		

(SIGNATURE OF PRESIDING JUSTICE)

	TO BE TIEED IN THE GOOK! OF ALL	ALI OU
COURT OF APPEAL	APPELLATE DISTRICT, DIVISION	COURT OF APPEAL CASE NUMBER:
ATTORNEY OR PARTY WITHOUT ATTORNI	EY: STATE BAR NO.:	SUPERIOR COURT CASE NUMBER:
NAME:		SUPERIOR COURT CASE NUMBER:
FIRM NAME:		
STREET ADDRESS:		
CITY:	STATE: ZIP CODE:	
TELEPHONE NO.:	FAX NO.:	
E-MAIL ADDRESS:		
ATTORNEY FOR (name):		
APPELLANT:		
RESPONDENT:		
REQUEST FOR DI	SMISSAL OF APPEAL (CIVIL CASE)	
The undersigned appellant here	eby requests that the appeal filed on (date):	in the above entitled action be dismissed
Date:		
	<u> </u>	(SIGNATURE OF APPELLANT OR ATTORNEY)

NOTE: File this form in the Court of Appeal if the record on appeal has already been filed in the Court of Appeal. If the record has not yet been filed in the Court of Appeal, you cannot use this form; you must file an *Abandonment of Appeal (Unlimited Civil Case)* (form APP-005) in the superior court. A copy of this form must also be served on the other party or parties to this appeal, and proof of service filed with this form. You may use an applicable Judicial Council form (such as APP-009 or APP-009E) for the proof of service. When this document has been completed and a copy served, the original may then be filed with the court with proof of service.

TO BE FILED IN THE COURT OF APPEAL

COURT OF APPEAL	APPELLATE DISTI	TRICT, DIVISION	COURT OF APPEAL CASE NUMBER:
ATTORNEY OR PARTY WITHOUT ATTORNEY: NAME: FIRM NAME:	STATE BAR NO.:		SUPERIOR COURT CASE NUMBER:
STREET ADDRESS: CITY: TELEPHONE NO.: E-MAIL ADDRESS: ATTORNEY FOR (name):	STATE: FAX NO.:	ZIP CODE:	
APPELLANT/ PETITIONER: RESPONDENT/ REAL PARTY IN INTEREST:			
CERTIFICATE OF INT	ERESTED ENTITIES	S OR PERSONS	
(Check one): INITIAL CER	RTIFICATE SUF	JPPLEMENTAL CERTIFICATE	
certificate in an appeal when motion or application in the C	you file your brief or court of Appeal, and	or a prebriefing motion, ap d when you file a petition f	u may use this form for the initial plication, or opposition to such a or an extraordinary writ. You may d or additional information that must
	d entities or persons tha	party (name): nat must be listed in this certifications isted under rule 8.208 are as for	
Full name of inter entity or perso		Nat	ure of interest (Explain):
(1)			
(2)			
(3)			
(4)			
(5)			
Continued on attachme	nt 2.		
association, but not including of	government entities or ty; or (2) a financial or	or their agencies) have either r other interest in the outcom	partnerships, firms, or any other (1) an ownership interest of 10 percent or e of the proceeding that the justices ule 8.208(e)(2).
Date:			
(TYPE OR PRINT NAME)		(SIGNA	TURE OF APPELLANT OR ATTORNEY)

Page 1 of 1

Additional persons served are listed on the attached page (write "APP-009, Item 3a" at the top of the page).

I am a resident of or employed in the county where the mailing occurred. The document was mailed from (city and state):

Page 1 of 2

(4)

(i) Name:(ii) Address:

Case Name:			Court of Appeal Case Number:	
			Superior Court Case Number:	
3. b		Personal delivery. I personally delivered a copy of the document ident	tified above as follows:	
	(1)	Person served:		
		(a) Name:		
		(b) Address where delivered:		
		(c) Date delivered:		
		(d) Time delivered:		
	(2)	Person served:		
		(a) Name:		
		(b) Address where delivered:		
		(c) Date delivered:		
		(d) Time delivered:		
	(3)	Person served:		
		(a) Name:		
		(b) Address where delivered:		
		(c) Date delivered:		
		(d) Time delivered:		
		Names and addresses of additional persons served and delivery dates a "APP-009, Item 3b" at the top of the page).	and times are listed on the attached page (write	
I dec	lare und	der penalty of perjury under the laws of the State of California that the for	egoing is true and correct.	
Date				
Date.	•			
(TYPE	OR PRINT	T NAME OF PERSON COMPLETING THIS FORM)	(SIGNATURE OF PERSON COMPLETING THIS FORM)	
			(OIGHATOILE OF TENOON CONFELTING THIS FORM)	

I declare under penalty of perjury under the laws of the State of California that the foregoing is true and correct.

Date:

(TYPE OR PRINT NAME OF PERSON COMPLETING THIS FORM)

(SIGNATURE OF PERSON COMPLETING THIS FORM)

INFORMATION SHEET FOR PROOF OF SERVICE (COURT OF APPEAL)

GENERAL INFORMATION ABOUT SERVICE AND PROOF OF SERVICE

This information sheet provides instructions for completing *Proof of Service (Court of Appeal)* (form APP-009) or *Proof of Electronic Service (Court of Appeal)* (form APP-009E). This information sheet is not part of the proof of service and does not need to be copied, served, or filed.

Rule 8.25 of the California Rules of Court provides that before filing any document in court in a case in the Court of Appeal, a party must serve, by any method permitted by the Code of Civil Procedure, one copy of the document on the attorney for each party separately represented, on each unrepresented party, and on any other person or entity when required by statute or rule. Other rules specifically require that certain documents be served, including the notice of appeal and notice designating the record on appeal in civil appeals and briefs in both civil and criminal appeals.

To "serve" a document on a person means to have that document delivered to the person. The general requirements concerning service are set out in Code of Civil Procedure sections 1010.6–1013a. There are three main ways to serve documents: (1) by mail, (2) by personal delivery, or (3) by electronic service. Regardless of what method of service is used, the Code of Civil Procedure provides that a document in a court case can only be served by a person who is over 18 years of age. Service by mail or personal delivery must be by someone who is not a party in the case; electronic service may be performed directly by a party. Electronic service may be by electronic transmission, transmitting a document to the electronic service address of a person, or by electronic notification, sending a message to the electronic service address specifying the exact name of the document served and providing a hyperlink at which the served document may be viewed and downloaded.

If you are a party to the case and wish to serve documents by mail or personal delivery, you must therefore have someone else who is over 18 and who is not a party to the case serve any documents in your case. You will need to give the person doing the serving (the server) the names and addresses of all those who must be served. You will also need to give the server one copy of each document that needs to be served for each person or entity that is being served.

If you are serving documents electronically, you can do this yourself or have another person over 18 do it for you. The person doing the serving (the server) will need the names and electronic service addresses of all those who must be served, and the document to be served in a form that allows it to be electronically transmitted or made available by hyperlink.

Rule 8.25 also requires the party filing a document in the court to attach to the document presented for filing a proof of service showing the required service. *Proof of Service (Court of Appeal)* (form APP-009) or *Proof of Electronic Service (Court of Appeal)* (form APP-009E) may be used to provide this required proof of service in any proceeding in the Court of Appeal. The server should follow the instructions below for completing the *Proof of Service (Court of Appeal)* (form APP-009) or *Proof of Electronic Service (Court of Appeal)* (form APP-009E). If another person is serving the documents for you—as is required if the document will be served by mail or personal delivery—tell the server to give you the original form when it is completed. You will need to attach this original proof of service to the document you are filing.

INSTRUCTIONS FOR THE SERVER (THE PERSON WHO IS SERVING THE DOCUMENTS) IF SERVING BY MAIL OR PERSONAL DELIVERY

If you are serving a document for a party in a court case, it is your responsibility to prepare the proof of service. You can use *Proof of Service (Court of Appeal)* (form APP-009) to prepare this proof of service in any case in the Court of Appeal. The proof of service should be printed or typed. If you have Internet access, a fillable version of form APP-009 is available at www.courts.ca.gov/forms. You can fill out most of the form before you serve the document, but you should sign and date the form only after you have finished serving the document.

Complete the top section of Proof of Service (Court of Appeal) (form APP-009) as follows:

- 1. First box, left side: Check whether the document is being served by mail or by personal delivery.
- 2. Third box, left side: Print the name of the case in which the document is being filed, the Court of Appeal case number, and the superior court case number. Use the same case name and numbers as are on the top of the document that you are serving.
- 3. Box, top of form, right side: Leave this box blank for the court's use.

Complete items 1–3 as follows:

- 1. You are stating that you are over the age of 18 and that you are not a party to this action.
- 2. Check one of the boxes and provide your home or business address.

Page 1 of 3

- 3. Fill in the name of the document that you are serving.
 - a. If you are serving the document by mail, check box a. and BEFORE YOU SEAL AND MAIL THE ENVELOPE, fill in the following information:
 - (1) Check box (1)(a) if you will personally deposit the document with the U.S. Postal Service such as at a U.S. Postal Service Office or U.S. Postal Service mailbox; Check box (1)(b) if you will put the document in the mail at your place of business.
 - (2) Provide the date the documents are being mailed.
 - (3) Provide the name and address of each person to whom you are mailing the document. If you need more space to list additional names and addresses, check the box after item (3)(c) and attach a page listing them. At the top of the page, write "APP-009, Item 3a."
 - (4) You are stating that you live or work in the county in which the document is being mailed. Provide the city and state from which the document is being mailed.

Once you have finished filling out these parts of the form, make one copy of *Proof of Service (Court of Appeal)* (form APP-009) with this information filled in for each person you are serving by mail and put this copy in the envelope with the document you are serving. Seal the envelope and mail the document as you have indicated on the proof of service.

- b. If you personally delivered the document, check box 3b. For a party represented by an attorney, delivery needs to be made by giving the document directly to the party's attorney or by leaving the document in an envelope or package clearly labeled to identify the attorney being served with a receptionist at the attorney's office or an individual in charge of the office. For a party who is not represented by an attorney, delivery needs to be made by giving the document directly to the party or by leaving the document at the party's residence with some person not less than 18 years of age between the hours of eight in the morning and six in the evening. Under b, for each person to whom you delivered the document, you need to provide:
 - The name of the person;
 - (2) The address at which you delivered the document;
 - (3) The date on which you delivered the document; and
 - (4) The time at which you delivered the document.

If you need more space to list additional names, addresses, and delivery dates and times, check the box under item 3b and attach a page listing this information. At the top of the page, write "APP-009, Item 3b."

At the bottom of the form, print your name, sign the form, and fill in the date on which you signed the form. By signing, you are stating under penalty of perjury that all the information you have provided on *Proof of Service (Court of Appeal)* is true and correct.

Give the original completed *Proof of Service* to the party for whom you served the document.

INSTRUCTIONS FOR THE SERVER (THE PERSON WHO IS SERVING THE DOCUMENTS) IF SERVING ELECTRONICALLY

If you are serving a document for a party in a court case, it is your responsibility to prepare the proof of service. If you are serving a document electronically, you can use *Proof of Electronic Service (Court of Appeal)* (form APP-009E) to prepare this proof of service in any case in the Court of Appeal. The proof of service should be printed or typed. A fillable version of form APP-009E is available at www.courts.ca.gov/forms. You can fill out most of the form before you serve the document, but you should sign and date the form only after you have finished serving the document.

Complete the top section of Proof of Service (Court of Appeal) (form APP-009E) as follows:

- 1. *Third box, left side*: Print the name of the case in which the document is being filed, the Court of Appeal case number, and the superior court case number. Use the same case name and numbers as are on the top of the document that you are serving.
- 2. Box, top of form, right side: Leave this box blank for the court's use.

Complete items 1-4 as follows:

- 1. You are stating that you are over the age of 18.
- 2. a. Check one of the boxes and provide your home or business address.
 - b. Provide your electronic service address. This is the address at which you have agreed to accept electronic service.

Continued on the reverse

- 3. Fill in the names of the documents that you are serving.
- 4. Fill in the information for the person to whom you are sending the document. If you are serving more than one person, check the box after item (4)(c) and attach a page listing the persons served, with the electronic service address and date and time of service for each person served. At the top of the page, write "APP-009E, Item 4."
 - a. Provide the name of the person being served. If the person being served is an attorney, also fill in the name or name of the parties represented.
 - b. Provide the electronic service address of the person to whom you are sending the document.
 - c. Provide the date on which you transmitted the document.

After you have filled in the information in items 1–4, create an electronic copy of the *Proof of Electronic Service (Court of Appeal)* (form APP-009E). Transmit the filled in form with the document you are serving to each person served.

At the bottom of the form, print your name, sign the form, and fill in the date on which you signed the form. By signing, you are stating under penalty of perjury that all the information you have provided on *Proof of Electronic Service (Court of Appeal)* is true and correct.

If you are not the party for whom the documents are served, give the original completed Proof of Service to the party for whom you served the document.

ATTORNEY (name	e, State Bar number, and address):	STATE BAR NO.:	
NAME:			
FIRM NAME:			
STREET ADDRES	SS:		
CITY:		STATE: ZIP CODE:	
TELEPHONE NO.	<u>:</u>	FAX NO.:	
E-MAIL ADDRESS	S:		
ATTORNEY FOR	(name):		
SUPERIOR C STREET ADDRE	COURT OF CALIFORNIA, COUNTESS:	TY OF	
MAILING ADDRE			
CITY AND ZIP CO	DDE:		
BRANCH NA	ME:		
PLAINTIF	FF/PETITIONER:		
DEFENDANT.	/RESPONDENT:		
RES	PONDENT'S NOTICE DES	SIGNATING RECORD ON APPEAL	SUPERIOR COURT CASE NUMBER:
	(UNLIMITE	D CIVIL CASE)	
Re: Appeal file	ed on (date):		COURT OF APPEAL CASE NUMBER (if known):
Nation Di	anna wood Judinial Cours	il form ADD 004 before completing th	is form. This form must be filed in the
	court, not in the Court of		is form. This form must be filed in the
1. RECOR	D OF THE DOCUMENTS	FILED IN THE SUPERIOR COURT	
The appe	ellant has elected to use a cler	k's transcript under rule 8.122.	
a	Additional documents. (If y	ou want any documents from the superior co	urt proceedings in addition to the documents
	• • • • • • • • • • • • • • • • • • • •	o be included in the clerk's transcript, you mu	-
	documents from the superior	designated by the appellant, I request that the court proceedings. (You must identify each or, if that is not available, the date the document.)	document you want included by its title and
	<i>'</i>	Document Title and Description	Date of Filing
	(1)	Document Title and Description	Date of Filling
	(·)		
	(2)		
	(3)		
	See additional pages.		
b		want any exhibits from the superior court pro e clerk's transcript, you must identify these e	ceedings in addition to those designated by the
	• •		lerk include in the transcript the following exhibi
			For each exhibit, give the exhibit number, such
		's A, and a brief description of the exhibit. Inc	licate whether or not the court admitted the
	exhibit into evidence.)		
	Exhibit Number	Description	Admitted (Yes/No
	(1)	2000.19.1011	Trainition (100/110
	(')		
	(2)		
	\-/		
	(3)		
	See additional pages.		
			Page 1 of

	SUPERIOR COURT CASE NUMBER:	
Copy of clerk's transcript. I request a copy of the clerk's transcript. (check (1)) I will pay the superior court clerk for this transcript when I receive the cle I understand that if I do not pay for this transcript, I will not receive a copy	k's estimate of the costs of this t	ranscript.
(2) I request that the clerk's transcript be provided to me at no cost because submitted the following document with this notice designating the record		have
(a) An order granting a waiver of court fees and costs under rule 3.50 e	seq.; or	
(b) An application for a waiver of court fees and costs under rule 3.50 e (form FW-001) to prepare and file this application.)	t seq. (<i>Use</i> Request to Waive Co	ourt Fees
2. RECORD OF ORAL PROCEEDINGS IN THE SUPERIOR COURT		
The appellant has elected to use a reporter's transcript under rule 8.130.		
a. Designation of additional proceedings. (If you want any oral proceedings in the appellant to be included in the reporter's transcript, you must identify those		signated by
(1) In addition to the proceedings designated by the appellant, I request that the to be included in the reporter's transcript. (You must identify each proceeding your proceeding your proceeding).		
in which it took place, a description of the proceedings—for example, the exa- taking of testimony, or the giving of jury instructions—the name of the court re- whether a certified transcript of the designated proceeding was previously pre-	mination of jurors, motions before porter who recorded the proceed	e trial, the
taking of testimony, or the giving of jury instructions—the name of the court re	mination of jurors, motions before porter who recorded the proceed pared.)	e trial, the
taking of testimony, or the giving of jury instructions—the name of the court re whether a certified transcript of the designated proceeding was previously pre	mination of jurors, motions before porter who recorded the proceed pared.)	e trial, the dings, and prepared?
taking of testimony, or the giving of jury instructions—the name of the court rewhether a certified transcript of the designated proceeding was previously prepared by Description	mination of jurors, motions before porter who recorded the proceed pared.) Reporter's Name Prev.	e trial, the dings, and orepared? S
taking of testimony, or the giving of jury instructions—the name of the court rewhether a certified transcript of the designated proceeding was previously pre Date Department Full/Partial Day Description	mination of jurors, motions before porter who recorded the proceed pared.) Reporter's Name Prev.	orepared? S No No
taking of testimony, or the giving of jury instructions—the name of the court rewhether a certified transcript of the designated proceeding was previously pre Date Department Full/Partial Day Description	mination of jurors, motions before porter who recorded the proceed pared.) Reporter's Name	orepared? No No No No
taking of testimony, or the giving of jury instructions—the name of the court rewhether a certified transcript of the designated proceeding was previously prepared to be a partment Full/Partial Day Description (a) (b) (c)	mination of jurors, motions before porter who recorded the proceed pared.) Reporter's Name	prepared? S No S No No No No
taking of testimony, or the giving of jury instructions—the name of the court rewhether a certified transcript of the designated proceeding was previously prepared by Date Department Full/Partial Day Description (a) (b) (c) (d)	mination of jurors, motions before porter who recorded the proceed pared.) Reporter's Name	orepared? No
taking of testimony, or the giving of jury instructions—the name of the court rewhether a certified transcript of the designated proceeding was previously prepared to be a partment Full/Partial Day Description (a) (b) (c) (d) (e)	mination of jurors, motions before porter who recorded the proceed pared.) Reporter's Name	e trial, the dings, and orepared? So No

			AFF-UIU
CASE NAME:		E:	SUPERIOR COURT CASE NUMBER:
2. a. ((2)	Deposit for additional proceedings	
		I have (check a, b, c, or d):	
		(a) Deposited the approximate cost of transcribing the designated proceerule 8.130(b)(1).	dings with this notice as provided in
		(b) Attached a copy of a Transcript Reimbursement Fund application filed	under rule 8.130(b)(3)(B).
		(c) Attached the reporter's written waiver of a deposit for <i>(check either (i)</i>	or (ii)):
		(i) All of the designated proceedings.	
		(ii) Part of the designated proceedings.	
		(d) Attached a certified transcript under rule 8.130(b)(3)(C).	
b. (Сор	y of reporter's transcript.	
((1)	I request a copy of the reporter's transcript.	
((2)	I request that the reporters provide (check (a), (b), or (c)):	
		(a) My copy of the reporter's transcript in paper format.	
		(b) My copy of the reporter's transcript in computer-readable format.	
		(c) My copy of the reporter's transcript in paper format and a second copy readable format.	y of the reporter's transcript in computer-
		(Code Civ. Proc., § 271; Cal. Rules of Court, rule 8.130(f)(4).)	
Date:			
		>	
		(TYPE OR PRINT NAME) (SIGNATUR	RE OF APPELLANT OR ATTORNEY)

			AFF-UII
ATTORNEY OR PARTY WITHOUT ATTORNEY:	STATE BAR NO.:		
NAME:			
FIRM NAME:			
STREET ADDRESS:			
CITY:	STATE:	ZIP CODE:	
TELEPHONE NO.:	FAX NO.:		
E-MAIL ADDRESS:			
ATTORNEY FOR (name):			
SUPERIOR COURT OF CALIFORNIA, COUN	TY OF		
STREET ADDRESS:			
MAILING ADDRESS:			
CITY AND ZIP CODE:			
BRANCH NAME:			
PLAINTIFF/PETITIONER:			
DEFENDANT/RESPONDENT:			
RESPONDENT'S NOTICE E (UNLIMITI	LECTING TO USE ED CIVIL CASE)	AN APPENDIX	SUPERIOR COURT CASE NUMBER:
RE: Appeal filed on (date):			COURT OF APPEAL CASE NUMBER (if known):
			this form. This form must be filed superior court, not in the Court of
The appellant in this case has not been gr an appendix in lieu of a clerk's transcript.	ranted a waiver of the	e fees for preparing a cler	k's transcript. I elect under rule 8.124(a) to use
Date:			
(TYPE OR PRINT NAM	ME)		(SIGNATURE OF RESPONDENT OR ATTORNEY)

COURT OF APPEAL	APPELLATE DISTRICT, DIVIS	ION COURT OF APPEAL CASE NUMBER:
ATTORNEY OR PARTY WITHOUT ATTORNEY: NAME: FIRM NAME: STREET ADDRESS:	STATE BAR NO.:	SUPERIOR COURT CASE NUMBER:
CITY:	STATE: ZIP CODE	:
TELEPHONE NO.:	FAX NO.:	
E-MAIL ADDRESS:		
ATTORNEY FOR (name): APPELLANT:		
RESPONDENT:		
STIPULATION FOR	EXTENSION OF TIME TO FILE I (CIVIL CASE)	BRIEF
may extend the time to file parties may not stipulate to	the brief <i>up to a maximum of 60</i>	completing this form. Before a brief is due, parties days by filing one or more stipulations. However, the court has previously granted an application to irt, rule 8.212(b).
All parties to this appeal stipula	ate to extend the time under Cal. Rule	s of Court, rule 8.212(a), to file the following brief (check one):
appellant's opening brie	f (AOB)	
respondent's brief (RB)		
	brief (RB) and appellant's opening bri	
	ply brief (ARB) and respondent's brief	(RB) (see rule 8.216)
appellant's reply brief (A	ARB)	
2. This brief is now due on (date).	:	
3. The parties agree to extend the	e due date by (number):	days, so that the new date is (date):
4. The time to file this brief (check	k one):	
has not been extended b	y stipulations previously.	
has been extended previ	ously by one or more stipulations total	ing (number) days.
The combined extensions to fil regarding the computation of ti		previous stipulation do not exceed 60 days. (See rule 1.10
5. For attorneys filing on behalf o	f a client, I certify that I have delivered	a copy of this stipulation to my client. (See rule 8.60.)
	ation on all parties is attached (see rul c Service (Court of Appeal) (form APF	e 8.50). You may use <i>Proof of Service (Court of Appeal)</i> (form -009E) for this purpose.
Date:		
(TYPE OR PRINT NAME)		(SIGNATURE OF PARTY OR ATTORNEY)
(IF SIGNED BY AN ATTORNEY, NAME OF PART	TY REPRESENTED)	

Page 1 of 2

APP-012

APPELLANT:	COURT OF APPEAL CASE NUMBER:
RESPONDENT:	
Date:	
(TYPE OR PRINT NAME)	(SIGNATURE OF PARTY OR ATTORNEY)
(IF SIGNED BY AN ATTORNEY, NAME OF PARTY REPRESENTED)	
Date:	L
(TYPE OR PRINT NAME)	(SIGNATURE OF PARTY OR ATTORNEY)
(IF SIGNED BY AN ATTORNEY, NAME OF PARTY REPRESENTED)	
Date:	
(TYPE OR PRINT NAME)	(SIGNATURE OF PARTY OR ATTORNEY)

(IF SIGNED BY AN ATTORNEY, NAME OF PARTY REPRESENTED)

Information on Appeal Procedures for Limited Civil Cases

GENERAL INFORMATION

1 What does this information sheet cover?

This information sheet tells you about appeals in limited civil cases. These are civil cases in which the amount of money claimed is \$25,000 or less.

If you are the party who is appealing (asking for the trial court's decision to be reviewed), you are called the APPELLANT, and you should read Information for the Appellant, starting on page 2. If you received notice that another party in your case is appealing, you are called the RESPONDENT and you should read Information for the Respondent, starting on page 11.

This information sheet does not cover everything you may need to know about appeals in limited civil cases. It is meant only to give you a general idea of the appeal process. To learn more, you should read rules 8.800–8.843 and 8.880–8.891 of the California Rules of Court, which set out the procedures for limited civil appeals. You can get these rules at any courthouse or county law library or online at www.courts.ca.gov/rules.

² What is an appeal?

An appeal is a request to a higher court to review a decision made by a judge or jury in a lower court. In a limited civil case, the court hearing the appeal is the appellate division of the superior court and the lower court—called the "trial court" in this information sheet—is the superior court.

It is important to understand that **an appeal is NOT a new trial**. The appellate division will not consider new evidence, such as the testimony of new witnesses or new exhibits. The appellate division's job is to review a record of what happened in the trial court and the trial court's decision to see if certain kinds of legal errors were made:

For information about appeal procedures in other kinds of cases, see:

- Information on Appeal Procedures for Unlimited Civil Cases (form APP-001)
- Information on Appeal Procedures for Infractions (form CR-141-INFO)
- Information on Appeal Procedures for Misdemeanors (form CR-131-INFO)

You can get these forms at any courthouse or county law library or online at www.courts.ca.gov/forms.

• Prejudicial error: The appellant (the party who is appealing) may ask the appellate division to determine if an error was made about either the law or court procedures in the case that caused substantial harm to the appellant (this is called "prejudicial error").

Prejudicial error can include things like errors made by the judge about the law, errors or misconduct by the lawyers, incorrect instructions given to the jury, and misconduct by the jury that harmed the appellant. When it conducts its review, the appellate division presumes that the judgment, order, or other decision being appealed is correct. It is the responsibility of the appellant to show the appellate division that an error was made and that the error was harmful.

• No substantial evidence: The appellant may also ask the appellate division to determine if there was substantial evidence supporting the judgment, order, or other decision being appealed. When it conducts its review, the appellate division only looks to see if there was evidence that reasonably supports the decision. The appellate division generally will not reconsider the jury's or trial court's conclusion about which side had more or stronger evidence or whether witnesses were telling the truth or lying.

The appellate division generally will not overturn the judgment, order, or other decision being appealed unless the record clearly shows that one of these legal errors was made.

Information on Appeal Procedures for Limited Civil Cases



Do I need a lawyer to represent me in an appeal?

You do not *have* to have a lawyer; if you are an individual (rather than a corporation, for example), you are allowed to represent yourself in an appeal in a limited civil case. But appeals can be complicated and you will have to follow the same rules that lawyers have to follow. If you have any questions about the appeal procedures, you should talk to a lawyer.

If you decide not to use a lawyer, you must put your address, telephone number, fax number (if available), and e-mail address (if available) on the first page of every document you file with the court and let the court know if this contact information changes so that the court can contact you if needed.

4

Where can I find a lawyer to help me with my appeal?

You have to hire your own attorney if you want one. You can get information about finding an attorney on the California Courts Online Self-Help Center at www.courts.ca.gov/selfhelp-lowcosthelp in the Getting Started section.

INFORMATION FOR THE APPELLANT

This part of the information sheet is written for the appellant—the party who is appealing the trial court's decision. It explains some of the rules and procedures relating to appealing a decision in a limited civil case. The information may also be helpful to the respondent. Additional information for respondents can be found starting on page 11 of this information sheet.



Who can appeal?

Only a party in the trial court case can appeal a decision in that case. You may not appeal on behalf of a friend, a spouse, a child, or another relative unless you are a legally appointed representative of that person (such as the person's guardian or conservator).

6 Can I appeal *any* decision the trial court made?

No. Generally, you can only appeal the final judgment—the decision at the end that decides the whole case. Other rulings made by the trial court before the final judgment generally cannot be separately appealed but can be reviewed only later as part of an appeal of the final judgment. There are a few exceptions to this general rule. Code of Civil Procedure section 904.2 lists a few types of orders in a limited civil case that can be appealed right away. These include orders that:

- Change or refuse to change the place of trial (venue)
- Grant a motion to quash service of summons or grant a motion to stay or dismiss the action on the ground of inconvenient forum
- Grant a new trial or deny a motion for judgment notwithstanding the verdict
- Discharge or refuse to discharge an attachment or grant a right to attach
- Grant or dissolve an injunction or refuse to grant or dissolve an injunction
- Appoint a receiver
- Are made after final judgment in the case

(You can get a copy of Code of Civil Procedure section 904.2 at http://leginfo.legislature.ca.gov/faces/codes.xhtml.)



How do I start my appeal?

First, you must serve and file a notice of appeal. The notice of appeal tells the other party or parties in the case and the trial court that you are appealing the trial court's decision. You may use *Notice of Appeal/Cross-Appeal (Limited Civil Case)* (form APP-102) to prepare a notice of appeal in a limited civil case. You can get form APP-102 at any courthouse or county law library or online at *www.courts.ca.gov/forms*.

Revised January 1, 2017

Information on Appeal Procedures for Limited Civil Cases

How do I "serve and file" the notice of appeal?

"Serve and file" means that you must:

- Have somebody over 18 years old mail, deliver, or electronically send ("serve") the notice of appeal to the other party or parties in the way required by law. If the notice of appeal is mailed or personally delivered, it must be by someone who is not a party to the case—so not you.
- Make a record that the notice of appeal has been served. This record is called a "proof of service." Proof of Service (Appellate Division) (form APP-109) or *Proof of Electronic Service* (Appellate Division) (form APP-109E) can be used to make this record. The proof of service must show who served the notice of appeal, who was served with the notice of appeal, how the notice of appeal was served (by mail, in person, or electronically), and the date the notice of appeal was served.
- Bring or mail the original notice of appeal and the proof of service to the trial court that issued the judgment, order, or other decision you are appealing. You should make a copy of the notice of appeal you are planning to file for your own records before you file it with the court. It is a good idea to bring or mail an extra copy of the notice of appeal to the clerk when you file your original and ask the clerk to stamp this copy to show that the original has been filed.

You can get more information about how to serve court papers and proof of service from What Is Proof of Service? (form APP-109-INFO) and on the California Courts Online Self-Help Center at www.courts.ca.gov/selfhelp-serving.htm.

Is there a deadline to file my notice of appeal?

Yes. In a limited civil case, except in the very limited circumstances listed in rule 8.823, you must file your notice of appeal within 30 days after the trial court clerk or a party serves either a document called a "Notice of Entry" of the trial court judgment or a file-stamped copy of the judgment or within 90 days after entry of the judgment, whichever is earlier.

This deadline for filing the notice of appeal cannot be extended. If your notice of appeal is late, the appellate division will not be able to consider your appeal.

Do I have to pay to file an appeal?

Yes. Unless the court waives this fee, you must pay a fee for filing your notice of appeal. You can ask the clerk of the court where you are filing the notice of appeal what the fee is or look up the fee for an appeal in a limited civil case in the current Statewide Civil Fee Schedule linked at www.courts.ca.gov/7646.htm (note that the "Appeal and Writ Related Fees" section is near the end of this schedule and that there are different fees for limited civil cases depending on the amount demanded in the case). If you cannot afford to pay the fee, you can ask the court to waive it. To do this, you must fill out and file a Request to Waive Court Fees (form FW-001). You can get form FW-001 at any courthouse or county law library or online at www.courts.ca.gov/forms. You can file this application either before you file your notice of appeal or with your notice of appeal. The court will review this application to determine if you are eligible for a fee waiver.

(11) If I file a notice of appeal, do I still have to do what the trial court ordered me to do?

Filing a notice of appeal does NOT automatically postpone most judgments or orders, such as those requiring you to pay another party money or to deliver property to another party (see Code of Civil Procedure sections 917.1–917.9 and 1176; you can get a copy of these laws at www.leginfo.ca.gov.calaw.html). These kinds of judgments or orders will be postponed, or "stayed," only if you request a stay and the court grants your request. In most cases, other than unlawful detainer cases in which the trial court's judgment gives a party possession of the property, if the trial court denies your request for a stay, you can apply to the appellate division for a stay. If you do not get a stay and you do not do what the trial court ordered you to do, court proceedings to collect the money or otherwise enforce the judgment or order may be started against you.

Information on Appeal Procedures for Limited Civil Cases

What do I need to do after I file my notice of appeal?

You must ask the clerk of the trial court to prepare and send the official record of what happened in the trial court in your case to the appellate division.

Since the appellate division judges were not there to see what happened in the trial court, an official record of what happened must be prepared and sent to the appellate division for its review. You can use *Notice Designating Record on Appeal (Limited Civil Case)* (form APP-103) to ask the trial court to prepare this record. You can get form APP-103 at any courthouse or county law library or online at *www.courts.ca.gov* /forms.

You must serve and file this notice designating the record on appeal within 10 days after you file your notice of appeal. "Serving and filing" this notice means that you must:

- Have somebody over 18 years old mail, deliver, or electronically send ("serve") the notice to the other party or parties in the way required by law. If the notice is mailed or personally delivered, it must be by someone who is not a party to the case—so not you.
- Make a record that the notice has been served. This record is called a "proof of service." *Proof of Service* (*Appellate Division*) (form APP-109) or *Proof of Electronic Service* (*Appellate Division*) (form APP-109E) can be used to make this record. The proof of service must show who served the notice, who was served with the notice, how the notice was served (by mail, in person, or electronically), and the date the notice was served.
- Bring or mail the original notice and the proof of service to the trial court that issued the judgment, order, or other decision you are appealing. You should make a copy of the notice you are planning to file for your own records before you file it with the court. It is a good idea to bring or mail an extra copy of the notice to the clerk when you file your original and ask the clerk to stamp this copy to show that the original has been filed.

You can get more information about how to serve court papers and proof of service from *What Is Proof of Service?* (form APP-109-INFO) and on the California

Courts Online Self-Help Center at www.courts.ca.gov/selfhelp-serving.htm.

13

What is the official record of the trial court proceedings?

There are three parts of the official record:

- a. A record of the documents filed in the trial court (other than exhibits)
- b. A record of what was said in the trial court (this is called the "oral proceedings")
- c. Exhibits that were admitted in evidence, refused, or lodged (temporarily placed with the court) in the trial court

Read below for more information about these parts of the record.

a. Record of the documents filed in the trial court

The first part of the official record of the trial court proceedings is a record of the documents that were filed in the trial court. There are three ways in which a record of the documents filed in the trial court can be prepared for the appellate division:

- (1) A clerk's transcript
- (2) The original trial court file or
- (3) An agreed statement

Read below for more information about these options.

(1) Clerk's transcript

Description: A clerk's transcript is a record of the documents filed in the trial court prepared by the clerk of the trial court.

Contents: Certain documents, such as the notice of appeal and the trial court judgment or order being appealed, must be included in the clerk's transcript. These documents are listed in rule 8.832(a) of the California Rules of Court and in Notice Designating Record on Appeal (Limited Civil Case) (form APP-103).

Information on Appeal Procedures for Limited Civil Cases

If you want any documents other than those listed in rule 8.832(a) to be included in the clerk's transcript, you must tell the trial court in your notice designating the record on appeal. You can use form APP-103 to do this. You will need to identify each document you want included in the clerk's transcript by its title and filing date or, if you do not know the filing date, the date the document was signed.

If you—the appellant—request a clerk's transcript, the respondent also has the right to ask the clerk to include additional documents in the clerk's transcript. If this happens, you will be served with a notice saying what other documents the respondent wants included in the clerk's transcript.

Cost: The appellant is responsible for paying for preparing a clerk's transcript. The trial court clerk will send you a bill for the cost of preparing an original and one copy of the clerk's transcript. You must do one of the following things within 10 days after the clerk sends this bill or the appellate division may dismiss your appeal:

- Pay the bill.
- Ask the court to waive the cost because you cannot afford to pay. To do this, you must fill out and file a *Request to Waive Court Fees* (form FW-001). You can get form FW-001 at any courthouse or county law library or online at *www courts.ca.gov /forms*. The court will review this application to determine if you are eligible for a fee waiver.
- Give the court a copy of a court order showing that your fees in this case have already been waived by the court.

Completion and delivery: After the cost of preparing the clerk's transcript has been paid or waived, the trial court clerk will compile the requested documents into a transcript format and, when the record on appeal is complete, will forward the original clerk's transcript to the appellate division for filing. The trial court clerk will send you a copy of the transcript. If the

respondent bought a copy, the clerk will also send a copy of the transcript to the respondent.

(2) Trial court file

When available: If the court has a local rule allowing this, the clerk can send the appellate division the original trial court file instead of a clerk's transcript (see rule 8.833 of the California Rules of Court).

Cost: As with a clerk's transcript, the appellant is responsible for paying for preparing the trial court file. The trial court clerk will send you a bill for this preparation cost. You must do one of the following things within 10 days after the clerk sends this bill or the appellate division may dismiss your appeal:

- Pay the bill.
- Ask the court to waive the cost because you cannot afford to pay. To do this, you must fill out and file a *Request to Waive Court Fees* (form FW-001). You can get form FW-001 at any courthouse or county law library or online at *www.courts.ca.gov* /forms. The court will review this application to determine if you are eligible for a fee waiver.
- Give the court a copy of a court order showing that your fees in this case have already been waived by the court.

Completion and delivery: After the cost of preparing the trial court file has been paid or waived and the record on appeal is complete, the trial court clerk will send the file and a list of the documents in the file to the appellate division. The trial court clerk will also send a copy of the list of documents to the appellant and respondent so that you can put your own files of documents from the trial court in the correct order.

(3) Agreed statement

Description: An agreed statement is a summary of the trial court proceedings agreed to by the parties (see rule 8.836 of the California Rules of Court).

When available: If you and the respondent agree to this, you can use an agreed statement instead of a clerk's transcript. To do this, you must attach to your agreed statement all of the documents that are required to be included in a clerk's transcript. If you choose this alternative, you must file with your notice designating the record on appeal either the agreed statement or a written agreement with the respondent (a "stipulation"), stating that you are trying to agree on a statement. Within the next 30 days, you must then file the agreed statement or tell the court that you were unable to agree on a statement and file a new notice designating the record.

b. Record of what was said in the trial court (the "oral proceedings")

The second part of the official record of the trial court proceedings is a record of what was said in the trial court (this is called a record of the "oral proceedings"). You do not *have* to send the appellate division a record of the oral proceedings. But if you want to raise any issue in your appeal that would require the appellate division to consider what was said in the trial court, the appellate division will need a record of those oral proceedings. For example, if you are claiming that there was not substantial evidence supporting the judgment, order, or other decision you are appealing, the appellate division will need a record of the oral proceedings.

You are responsible for deciding how the record of the oral proceedings will be provided and, depending on what option you select and your circumstances, you may also be responsible for paying for preparing this record or for preparing an initial draft of the record. If you do not take care of these responsibilities, a record of the oral proceedings in the trial court will not be prepared and sent to the appellate division. If the appellate division does not receive this record, it will not be able to review any issues that are based on what was said in the trial court and it may dismiss your appeal.

In a limited civil case, you can use *Notice Designating Record on Appeal (Limited Civil Case)* (form APP-103) to tell the court whether you want a record of the oral proceedings and, if so, the form of the record that you want to use. You can get form APP-103 at any

courthouse or county law library or online at www.courts.ca.gov/forms.

There are four ways in which a record of the oral proceedings can be prepared for the appellate division:

- (1) If you or the other party arranged to have a court reporter there during the trial court proceedings, the reporter can prepare a record, called a "reporter's transcript."
- (2) If the proceedings were officially electronically recorded, the trial court can have a transcript prepared from that recording or, if the court has a local rule permitting this and you and the other party agree ("stipulate") to this, you can use the *official electronic recording* itself instead of a transcript.
- (3) You can use an agreed statement.
- (4) You can use a statement on appeal.

Read below for more information about these options.

(1) Reporter's transcript

Description: A reporter's transcript is a written record (sometimes called a "verbatim" record) of the oral proceedings in the trial court prepared by a court reporter. Rule 8.834 of the California Rules of Court establishes the requirements relating to reporter's transcripts.

When available: If a court reporter was there in the trial court and made a record of the oral proceedings, you can choose ("elect") to have the court reporter prepare a reporter's transcript for the appellate division. In most limited civil cases, however, a court reporter will not have been there unless you or another party in your case made specific arrangements to have a court reporter there. Check with the court to see if a court reporter made a record of the oral proceedings in your case before choosing this option.

Contents: If you elect to use a reporter's transcript, you must identify by date (this is called "designating") what proceedings you want to be included in the reporter's transcript. You can use

the same form you used to tell the court you wanted to use a reporter's transcript—*Notice Designating Record on Appeal (Limited Civil Case)* (form APP-103)—to do this.

If you elect to use a reporter's transcript, the respondent also has the right to designate additional proceedings to be included in the reporter's transcript. If you elect to proceed without a reporter's transcript, however, the respondent may not designate a reporter's transcript without first getting an order from the appellate division.

Cost: The appellant is responsible for paying for preparing a reporter's transcript. The trial court clerk or the court reporter will notify you of the cost of preparing an original and one copy of the reporter's transcript. You must deposit payment for this cost (and a fee for the trial court) or one of the substitutes allowed by rule 8.834 with the trial court clerk within 10 days after this notice is sent. (See rule 8.834 for more information about this deposit and the permissible substitutes, such as a waiver of this deposit signed by the court reporter.)

Unlike the fee for filing the notice of appeal and the costs for preparing a clerk's transcript, the court cannot waive the fee for preparing a reporter's transcript. A special fund, called the Transcript Reimbursement Fund, may be able to help pay for the transcript. You can get information about this fund at: www.courtreportersboard.ca.gov/consumers/index.shtml#rtf. If you are unable to pay the cost of a reporter's transcript, a record of the oral proceedings can be prepared in other ways, by using an agreed statement or a statement on appeal, which are described below.

Completion and delivery: After the cost of preparing the reporter's transcript or a permissible substitute has been deposited, the court reporter will prepare the transcript and submit it to the trial court clerk. When the record is complete, the trial court clerk will submit the original transcript to the appellate division and send you a copy of the transcript. If the respondent has purchased it, a

copy of the reporter's transcript will also be mailed to the respondent.

(2) Official electronic recording or transcript

When available: In some limited civil cases, the trial court proceedings were officially recorded on approved electronic recording equipment. If your case was officially recorded, you can choose ("elect") to have a transcript prepared from the recording. Check with the trial court to see if the oral proceedings in your case were officially electronically recorded before you choose this option. If the court has a local rule permitting this and all the parties agree ("stipulate"), a copy of an official electronic recording itself can be used as the record, instead of preparing a transcript. If you choose this option, you must attach a copy of this agreement ("stipulation") to your notice designating the record on appeal.

Cost: The appellant is responsible for paying for preparing this transcript or making a copy of the official electronic recording. If you cannot afford to pay this cost, you can ask the court to waive it. To do this, you must fill out and file a Request to Waive Court Fees (form FW-001). You can get form FW-001 at any courthouse or county law library or online at www.courts.ca.gov/forms. The court will review this application to determine if you are eligible for a fee waiver.

Completion and delivery: After the estimated cost of the transcript or official electronic recording has been paid or waived, the clerk will have the transcript or copy of the recording prepared. When the transcript is completed or the copy of the official electronic recording is prepared and the rest of the record is complete, the clerk will send it to the appellate division.

(3) Agreed statement

Description: An agreed statement is a written summary of the trial court proceedings agreed to by all the parties.

When available: If the trial court proceedings were not recorded either by a court reporter or by official electronic recording equipment or if you

Information on Appeal Procedures for Limited Civil Cases

Information on Appeal Procedures for Limited Civil Cases

do not want to use one of these options, you can choose ("elect") to use an agreed statement as the record of the oral proceedings (please note that it may take more of your time to prepare an agreed statement than to use either a reporter's transcript or official electronic recording, if they are available).

Contents: An agreed statement must explain what the trial court case was about, describe why the appellate division is the right court to consider an appeal in this case (why the appellate division has "jurisdiction"), and describe the rulings of the trial court relating to the points to be raised on appeal.

The statement should include only those facts that you and the other parties think are needed to decide the appeal.

Preparation: If you elect to use this option, you must file the agreed statement with your notice designating the record on appeal or, if you and the other parties need more time to work on the statement, you can file a written agreement with the other parties (called a "stipulation") stating that you are trying to agree on a statement. If you file this stipulation, within the next 30 days you must either file the agreed statement or tell the court that you and the other parties were unable to agree on a statement and file a new notice designating the record.

(4) Statement on appeal

Description: A statement on appeal is a summary of the trial court proceedings that is approved by the trial court judge who conducted those proceedings (the term "judge" includes commissioners and temporary judges).

When available: If the trial court proceedings were not recorded either by a court reporter or by official electronic recording equipment or if you do not want to use one of these options, you can choose ("elect") to use a statement on appeal as the record of the oral proceedings (please note that it may take more of your time to prepare a statement on appeal than to use either a reporter's transcript or official electronic recording, if they are available).

Contents: A statement on appeal must include:

- A statement of the points you (the appellant) are raising on appeal;
- A summary of the trial court's rulings and judgment; and
- A summary of the testimony of each witness and other evidence that is relevant to the issues you are raising on appeal.

(See rule 8.837 of the California Rules of Court for more information about what must be included in a statement on appeal and the procedures for preparing a statement. You can get a copy of this rule at any courthouse or county law library or online at www.courts.ca.gov/rules.)

Preparing a proposed statement: If you elect to use a statement on appeal, you must prepare a proposed statement. If you are not represented by a lawyer, you must use *Proposed Statement on Appeal (Limited Civil Case)* (form APP-104) to prepare your proposed statement. You can get form APP-104 at any courthouse or county law library or online at www.courts.ca.gov/forms.

Serving and filing a proposed statement: You must serve and file the proposed statement with the trial court within 20 days after you file your notice designating the record. "Serve and file" means that you must:

- Have somebody over 18 years old mail, deliver, or electronically send ("serve") the proposed statement to the respondent in the way required by law. If the proposed statement is mailed or personally delivered, it must be by someone who is not a party to the case—so not you.
- Make a record that the proposed statement has been served. This record is called a "proof of service." *Proof of Service (Appellate Division)* (form APP-109) or *Proof of Electronic Service (Appellate Division)* (form APP-109E) can be used to make this record. The proof of service must show who served the proposed statement, who was served with the proposed statement, how the proposed statement was served (by mail, in person, or electronically), and the date the proposed statement was served.

• File the original proposed statement and the proof of service with the trial court. You should make a copy of the proposed statement you are planning to file for your own records before you file it with the court. It is a good idea to bring or mail an extra copy of the proposed statement to the clerk when you file your original and ask the clerk to stamp this copy to show that the original has been filed.

You can get more information about how to serve court papers and proof of service from *What Is Proof of Service?* (form APP-109-INFO) and on the California Courts Online Self-Help Center at *www.courts.ca.gov/selfhelp-serving.htm.*

Review and modifications: The respondent has 10 days from the date you serve your proposed statement to serve and file proposed changes (called "amendments") to this statement. The trial court judge then reviews both your proposed statement and any proposed amendments filed by the respondent. The trial judge will either make or order you (the appellant) to make any corrections or modifications to the statement that are needed to make sure that the statement provides an accurate summary of the testimony and other evidence relevant to the issues you indicated you are raising on appeal.

Completion and certification: If the judge makes any corrections or modifications to the proposed statement, the corrected or modified statement will be sent to you and the respondent for your review. If the judge orders you to make any corrections or modifications to the proposed statement, you must serve and file the corrected or modified statement within the time ordered by the judge. If you or the respondent disagree with anything in the modified or corrected statement, you have 10 days from the date the modified or corrected statement is sent to you to serve and file objections to the statement. The judge then reviews any objections, makes or orders you to make any additional corrections to the statement, and certifies the statement as an accurate summary of the testimony and other evidence relevant to the issues you indicated you are raising on appeal.

Sending statement to the appellate division: Once the trial court judge certifies the statement on

appeal, the trial court clerk will send the statement to the appellate division along with any record of the documents filed in the trial court.

c. Exhibits

The third part of the official record of the trial court proceeding is the exhibits, such as photographs, documents, or other items that were admitted in evidence, refused, or lodged (temporarily placed with the court) in the trial court. Exhibits are considered part of the record on appeal, but the clerk will not include any exhibits in the clerk's transcript unless you ask that they be included in your notice designating the record on appeal. *Notice Designating Record on Appeal (Limited Civil Case)* (form APP-103), includes a space for you to make this request.

You also can ask the trial court to send original exhibits to the appellate division at the time briefs are filed (see rule 8.843 for more information about this procedure and see below for information about briefs).

Sometimes, the trial court returns an exhibit to a party at the end of the trial. If the trial court returned an exhibit to you or another party and you or the other party ask for that exhibit to be included in the clerk's transcript or sent to the appellate division, the party who has the exhibit must deliver that exhibit to the trial court clerk as soon as possible.

What happens after the official record has been prepared?

As soon as the record on appeal is complete, the clerk of the trial court will send it to the appellate division. When the appellate division receives the record, it will send you a notice telling you when you must file your brief in the appellate division.

(15) What is a brief?

Description: A "brief" is a party's written description of the facts in the case, the law that applies, and the party's argument about the issues being appealed. If you are represented by a lawyer in your appeal, your lawyer will prepare your brief. If you are not represented by a

Information on Appeal Procedures for Limited Civil Cases

lawyer, you will have to prepare your brief yourself. You should read rules 8.882–8.884 of the California Rules of Court, which set out the requirements for preparing, serving, and filing briefs in limited civil appeals, including requirements for the format and length of these briefs. You can get copies of these rules at any courthouse or county law library or online at www.courts.ca.gov/rules.

Contents: If you are the appellant, your brief, called an "appellant's opening brief," must clearly explain what you believe are the legal errors made in the trial court. Your brief must refer to the exact places in the clerk's transcript and the reporter's transcript (or the other forms of the record you are using) that support your argument. Remember that an appeal is not a new trial. The appellate division will not consider new evidence, such as the testimony of new witnesses or new exhibits so do not include any new evidence in your brief.

Serving and filing: You must serve and file your brief in the appellate division by the deadline the court set in the notice it sent you, which is usually 30 days after the record is filed in the appellate division. "Serve and file" means that you must:

- Have somebody over 18 years old mail, deliver, or electronically send ("serve") the brief to the other parties in the way required by law. If the brief is mailed or personally delivered, it must be by someone who is not a party to the case—so not you.
- Make a record that the brief has been served. This record is called a "proof of service." *Proof of Service* (Appellate Division) (form APP-109) or *Proof of Electronic Service* (Appellate Division) (form APP-109E) can be used to make this record. The proof of service must show who served the brief, who was served with the brief, how the brief was served (by mail, in person, or electronically), and the date the brief was served.
- File the original brief and the proof of service with the appellate division. You should make a copy of the brief you are planning to file for your own records before you file it with the court. It is a good idea to bring or mail an extra copy of the brief to the clerk when you file your original and ask the clerk to stamp this copy to show that the original has been filed.

You can get more information about how to serve court papers and proof of service from *What Is Proof of Service?* (form APP-109-INFO) and on the California Courts Online Self-Help Center at *www.courts.ca.gov/selfhelp-serving.htm.*

You and the other parties can agree (stipulate) to extend the time for filing this brief by up to 30 days (see rule 8.882(b) for requirements for these agreements). You can also ask the court to extend the time for filing this brief if you can show good cause for an extension (see rule 8.811(b) for a list of the factors the court will consider in deciding whether there is good cause for an extension). You can use *Application for Extension of Time to File Brief (Limited Civil Case)* (form APP-106) to ask the court for an extension.

If you do not file your brief by the deadline set by the appellate division, the court may dismiss your appeal.

What happens after I file my brief?

Within 30 days after you serve and file your brief, the respondent may, but is not required to, respond by serving and filing a respondent's brief. If the respondent does not file a brief, the appellant does not automatically win the appeal. The court will decide the appeal on the record, the appellant's brief, and any oral argument by the appellant.

If the respondent files a brief, within 20 days after the respondent's brief was filed, you may, but are not required to, file another brief replying to the respondent's brief. This is called a "reply brief."

What happens after all the briefs have been filed?

Once all the briefs have been filed or the time to file them has passed, the appellate division will notify you of the date for oral argument in your case.

(18) What is "oral argument?"

"Oral argument" is the parties' chance to explain their arguments to the appellate division judges in person. You do not have to participate in oral argument if you do not want to; you can notify the appellate division that you want to "waive" oral argument. If all parties waive oral argument, the judges will decide your appeal based on the briefs and the record that were submitted. But if

Information on Appeal Procedures for Limited Civil Cases

one party waives oral argument and another party or parties does not, the appellate division will hold oral argument with the party or parties who did not waive it.

If you do choose to participate in oral argument, you will have up to 10 minutes for your argument unless the appellate division orders otherwise. Remember that the judges will have already read the briefs, so you do not need to read your brief to the judges. It is more helpful to tell the judges what you think is most important in your appeal or ask the judges if they have any questions you could answer.

(19) What happens after oral argument?

After oral argument is held (or the date it was scheduled passes if all the parties waive oral argument), the judges of the appellate division will make a decision about your appeal. The appellate division has 90 days after the date scheduled for oral argument to decide the appeal. The clerk of the court will mail you a notice of the appellate division's decision.

What should I do if I want to give up my appeal?

If you decide you do not want to continue with your appeal, you must file a written document with the appellate division notifying it that you are giving up (this is called "abandoning") your appeal. You can use *Abandonment of Appeal (Limited Civil Case)* (form APP-107) to file this notice in a limited civil case. You can get form APP-107 at any courthouse or county law library or online at *www.courts.ca.gov/forms*.

INFORMATION FOR THE RESPONDENT

This section of this information sheet is written for the respondent—the party responding to an appeal filed by another party. It explains some of the rules and procedures relating to responding to an appeal in a limited civil case. The information may also be helpful to the appellant.

I have received a notice of appeal from another party. Do I need to do anything?

You do not *have* to do anything. The notice of appeal simply tells you that another party is appealing the trial court's decision. However, this would be a good time to get advice from a lawyer, if you want it. You do not *have* to have a lawyer; if you are an individual (not a corporation, for example), you are allowed to represent yourself in an appeal in a limited civil case. But appeals can be complicated and you will have to follow the same rules that lawyers have to follow. If you have any questions about the appeal procedures, you should talk to a lawyer. You must hire your own lawyer if you want one. You can get information about finding a lawyer on the California Courts Online Self-Help Center at *www.courts.ca.gov/selfhelp-lowcosthelp.htm*.

22 If the other party appealed, can I appeal too?

Yes. Even if another party has already appealed, you may still appeal the same judgment or order. This is called a "cross-appeal." To cross-appeal, you must serve and file a notice of appeal. You can use *Notice of Appeal/Cross-Appeal (Limited Civil Case)* (form APP-102) to file this notice in a limited civil case. Please read the information for appellants about filing a notice of appeal, starting on page 2 of this information sheet, if you are considering filing a cross-appeal.

23 Is there a deadline to file a cross-appeal?

Yes. You must serve and file your notice of appeal within either the regular time for filing a notice of appeal (generally 30 days after mailing or service of Notice of Entry of the judgment or a file-stamped copy of the judgment) or within 10 days after the clerk of the trial court mails notice of the first appeal, whichever is later.

I have received a notice designating the record on appeal from another party. Do I need to do anything?

You do not *have* to do anything. A notice designating the record on appeal lets you know what kind of official record the appellant has asked to be sent to the appellate

Information on Appeal Procedures for Limited Civil Cases

APP-101-INFO, Page 11 of 14

Information on Appeal Procedures for Limited Civil Cases

division. Depending on the kind of record chosen by the appellant, however, you may have the option to:

- Add to what is included in the record
- Participate in preparing the record or
- Ask for a copy of the record

Look at the appellant's notice designating the record on appeal to see what kind of record the appellant has chosen and read about that form of the record in the response to question (13) above. Then read below for what your options are when the appellant has chosen that form of the record.

(a) Clerk's transcript

If the appellant is using a clerk's transcript, you have the option of asking the clerk to include additional documents in the clerk's transcript.

To do this, within 10 days after the appellant serves its notice designating the record on appeal, you must serve and file a notice designating additional documents to be included in the clerk's transcript.

Whether or not you ask for additional documents to be included in the clerk's transcript, you must pay a fee if you want a copy of the clerk's transcript. The trial court clerk will send you a notice indicating the cost for a copy of the clerk's transcript. If you want a copy, you must deposit this amount with the court within 10 days after the clerk's notice was sent. If you cannot afford to pay this cost, you can ask the court to waive it. To do this, you must fill out and file a Request to Waive Court Fees (form FW-001). You can get form FW-001 at any courthouse or county law library or online at www.courts.ca.gov/forms. The court will review this application and determine if you are eligible for a fee waiver. The clerk will not prepare a copy of the clerk's transcript for you unless you deposit payment for the cost or obtain a fee waiver.

(b) Reporter's transcript

If the appellant is using a reporter's transcript, you have the option of asking for additional proceedings to be included in the reporter's transcript. To do this, within 10 days after the appellant files its notice designating the record

on appeal, you must serve and file a notice designating additional proceedings to be included in the reporter's transcript.

Whether or not you ask for additional proceedings to be included in the reporter's transcript, you must generally pay a fee if you want a copy of the reporter's transcript. The trial court clerk or reporter will send you a notice indicating the cost of preparing a copy of the reporter's transcript. If you want a copy of the reporter's transcript, you must deposit this amount (and a fee for the trial court) or one of the substitutes allowed by rule 8.834 with the trial court clerk within 10 days after this notice is sent. (See rule 8.834 for more information about this deposit and the permissible substitutes, such as a waiver of this deposit signed by the court reporter.)

Unlike the fee for preparing a clerk's transcript, the court cannot waive the fee for preparing a reporter's transcript. A special fund, called the Transcript Reimbursement Fund, may be able to help pay for the transcript. You can get information about this fund at: www.courtreportersboard.ca.gov/consumers/index.shtml#trf. The reporter will not prepare a copy of the reporter's transcript for you unless you deposit the cost of the transcript, or one of the permissible substitutes, or your application for payment by the Transcript Reimbursement Fund is approved.

If the appellant elects not to use a reporter's transcript, you may not designate a reporter's transcript without first getting an order from the appellate division.

(c) Agreed statement

If you and the appellant agree to prepare an agreed statement (a summary of the trial court proceedings that is agreed to by the parties), you and the appellant will need to reach an agreement on that statement within 30 days after the appellant files its notice designating the record.

(d) Statement on appeal

If the appellant elects to use a statement on appeal (a summary of the trial court proceedings that is approved by the trial court), the appellant

Information on Appeal Procedures for Limited Civil Cases

APP-101-INFO, Page 12 of 14

will send you a proposed statement to review. You will have 10 days from the date the appellant sent you this proposed statement to serve and file suggested changes (called "amendments") that you think are needed to make sure that the statement provides an accurate summary of the testimony and other evidence relevant to the issues the appellant indicated he or she is raising on appeal. "Serve and file" means that you must:

- Have somebody over 18 years old mail, deliver, or electronically send ("serve") the proposed amendments to the appellant in the way required by law. If the proposed amendments are mailed or personally delivered, it must be by someone who is not a party to the case—so not you.
- Make a record that the proposed amendments have been served. This record is called a "proof of service." Proof of Service (Appellate Division) (form APP-109) or *Proof of Electronic Service* (Appellate Division) (form APP-109E) can be used to make this record. The proof of service must show who served the proposed amendments, who was served with the proposed amendments, how the proposed amendments were served (by mail, in person, or electronically), and the date the proposed amendments were served.
- File the original proposed amendments and the proof of service with the trial court. You should make a copy of the proposed amendments you are planning to file for your own records before you file them with the court. It is a good idea to bring or mail an extra copy of the proposed amendments to the clerk when you file your original and ask the clerk to stamp this copy to show that the original has been filed.

You can get more information about how to serve court papers and proof of service from What Is Proof of Service? (form APP-109-INFO) and on the California Courts Online Self-Help Center at www.courts.ca.gov/selfhelpserving.htm.

(25) What happens after the official record has been prepared?

As soon as the record on appeal is complete, the clerk of the trial court will send it to the appellate division. When the appellate division receives this record, it will send you a notice telling you when you must file your brief in the appellate division.

A brief is a party's written description of the facts in the case, the law that applies, and the party's argument about the issues being appealed. If you are represented by a lawyer, your lawyer will prepare your brief. If you are not represented by a lawyer in your appeal, you will have to prepare your brief yourself. You should read rules 8.882-8.884 of the California Rules of Court, which set out the requirements for preparing, serving, and filing briefs in limited civil appeals, including requirements for the format and length of these briefs. You can get these rules at any courthouse or county law library or online at www.courts.ca.gov/rules.htm.

The appellant serves and files the first brief, called an "appellant's opening brief." You may, but are not required to, respond by serving and filing a respondent's brief within 30 days after the appellant's opening brief is filed. "Serve and file" means that you must:

- Have somebody over 18 years old mail, deliver, or electronically send ("serve") the brief to the other parties in the way required by law. If the brief is mailed or personally delivered, it must be by someone who is not a party to the case—so not you.
- Make a record that the brief has been served. This record is called a "proof of service." Proof of Service (Appellate Division) (form APP-109) or *Proof of Electronic Service (Appellate Division)* (form APP-109E) can be used to make this record. The proof of service must show who served the brief, who was served with the brief, how the brief was served (by mail, in person, or electronically), and the date the brief was served.
- File the original brief and the proof of service with the appellate division. You should make a copy of the brief you are planning to file for your own records before you file it with the court. It is a good idea to bring or mail an extra copy of the brief to the clerk when you file your original and ask the clerk to stamp this copy to show that the original has been filed.

Information on Appeal Procedures for Limited Civil Cases

Information on Appeal Procedures for Limited Civil Cases

You can get more information about how to serve court papers and proof of service from *What Is Proof of Service?* (form APP-109-INFO) and on the California Courts Online Self-Help Center at *www.courts.ca.gov/selfhelp-serving.htm.*

You and the other parties can agree (stipulate) to extend the time for filing this brief by up to 30 days (see rule 8.882(b) for requirements for these agreements). You can also ask the court to extend the time for filing this brief if you can show good cause for an extension (see rule 8.811(b) for a list of the factors the court will consider in deciding whether there is good cause for an extension). You can use *Application for Extension of Time to File Brief (Limited Civil Case)* (form APP-106) to ask the court for an extension.

If you do not file a respondent's brief, the appellant does not automatically win the appeal. The court will decide the appeal on the record, the appellant's brief, and any oral argument by the appellant. Remember that an appeal is not a new trial. The appellate division will not consider new evidence, such as the testimony of new witnesses or new exhibits, so do not include any new evidence in your brief.

If you file a respondent's brief, the appellant then has an opportunity to serve and file another brief within 20 days replying to your brief.

26

What happens after all the briefs have been filed?

Once all the briefs have been filed or the time to file them has passed, the court will notify you of the date for oral argument in your case.

"Oral argument" is the parties' chance to explain their arguments to appellate division judges in person. You do not have to participate in oral argument if you do not want to; you can notify the appellate division that you want to "waive" oral argument. If all parties waive oral argument, the judges will decide the appeal based on the briefs and the record that were submitted. But if one party waives oral argument and another party or parties does not, the appellate division will hold oral argument with the party or parties who did not waive it.

If you do choose to participate in oral argument, you will have up to 10 minutes for your argument unless the appellate division orders otherwise. Remember that the

judges will have already read the briefs, so you do not need to read your brief to the judges. It is more helpful to tell the judges what you think is most important in the appeal or ask the judges if they have any questions you could answer.

After oral argument is held (or the scheduled date passes if all parties waive argument), the judges of the appellate division will make a decision about the appeal. The appellate division has 90 days after oral argument to decide the appeal. The clerk of the court will mail you a notice of the appellate division's decision.

APP-102

Notice of Appeal/Cross-Appeal (Limited Civil Case)

Instructions

- This form is only for appealing in a **limited civil case**. You can get other forms for appealing in unlimited civil cases at any courthouse or county law library or online at *www.courts.ca.gov/forms*.
- Before you fill out this form, read *Information on Appeal Procedures for Limited Civil Cases* (form APP-101-INFO) to know your rights and responsibilities. You can get form APP-101-INFO at any courthouse or county law library or online at www.courts.ca.gov/forms.
- You must serve and file this form **no later than 30 days** after the trial court or a party serves a document called a Notice of Entry of the trial court judgment or a file-stamped copy of the judgment or 90 days after entry of judgment, whichever is earlier (see rule 8.823 of the California Rules of Court for very limited exceptions). **If your notice of appeal is late, your appeal will be dismissed.**
- Fill out this form and make a copy of the completed form for your records and for each of the other parties.
- Serve a copy of the completed form on each of the other parties and keep proof of this service. You can get information about how to serve court papers and proof of service from *What Is Proof of Service?* (form APP-109-INFO) and on the California Courts Online Self-Help Center at *www.courts. ca.gov/selfhelp-serving.htm.*
- Take or mail the original completed form and proof of service on the other
 parties to the clerk's office for the same court that issued the judgment or
 order you are appealing. It is a good idea to take or mail an extra copy to the
 clerk and ask the clerk to stamp it to show that the original has been filed.

ou fill in the name a		he cour

Clerk stamps date here when form is filed.

You fill in the name and street address of the court that issued the judgment or order you are appealing:

Superior Court of California, County of

You fill in the number and name of the trial court case in which you are appealing the judgment or order:

Trial Court Case Number:
Trial Court Case Name:

The clerk will fill in the number below

Appellate Division Case Number:

1 Your Information

a. Name of appellant (the party who is filing this appeal):

• Appellant's contact information (skip this if the appel	iant nas a lawyer for this a	ippeui).	
Street address: Street		 State	
Mailing address (if different):	City	State	ΖΙρ
Street	City	State	Zip
Phone: E-mail:			
Appellant's lawyer (skip this if the appellant does not	t have a lawyer for this app	peal):	
Appellant's lawyer (skip this if the appellant does not Name:		<i>peal):</i> r number:	
Name:			
Street address:	State Bar	r number:	Zip
Name: Street address: Street Mailing address (if different): Street	State Bar	r number:	Zip Zip
Name:Street address:Street Mailing address (if different):	State Bar	r number:	

		Trial Court Case Number:
Γrial	Il Court Case Name:	
2	This is (check a or b):	
	a. The first appeal in this case.	
	b. A cross-appeal (an appeal filed after the first appeal in this case (co	omplete (1), (2), and (3)).
	(1) The notice of appeal in the first appeal was filed on (fill in the date appeal in this case):	e that the other party filed its notice of
	(2) The trial court clerk served notice of the first appeal on (fill in the other party's appeal in this case):	
	(3) The appellate division case number for the first appeal is (fill in the other party's appeal, if you know it):	
3)	Judgment or Order You Are Appealing	
<u> </u>	I am/My client is appealing (check a or b):	
	a. The final judgment in the trial court case identified in the box on particular the date the trial court entered this judgment was (fill in the date).	
	b. Other:	
	(1) An order made after final judgment in the case. The date the trial court entered this order was (fill in the date):	·
	(2) An order changing or refusing to change the place of trial (ven The date the trial court entered this order was (fill in the date):	
	(3) An order granting a motion to quash service of summons. The date the trial court entered this order was (fill in the date):	·
	(4) An order granting a motion to stay or dismiss the action on the The date the trial court entered this order was (<i>fill in the date</i>):	
	(5) An order granting a new trial. The date the trial court entered this order was (fill in the date):	·
	(6) An order denying a motion for judgment notwithstanding the variable the trial court entered this order was (fill in the date):	
	(7) An order granting or dissolving an injunction or refusing to granting to granting or dissolving an injunction or refusing to granting or dissolving an injunction or refusing to granting to granting or dissolving an injunction or refusing to granting to granting or dissolving an injunction or refusing to granting to granting or dissolving an injunction or refusing to granting to grant	rant or dissolve an injunction.

The date the trial court entered this order was (fill in the date):

Trial Court Case Name:	Thai Court Case Number.
(continued)	
(8) An order appointing a receiver. The date the trial court entered this order was (fill in the date):	
(9) Other action (please describe and indicate the date the trial cour	t took the action you are appealing):
Record Preparation Election	
Complete this section only if you are filing the first appeal in this case. If you section and go to the signature line.	u are filing a cross-appeal, skip this
Check a or b if you are filing the first appeal in this case:	
a. I have/My client has completed Appellant's Notice Designating Reco (form APP-103) and attached it to this notice of appeal.	ord on Appeal (Limited Civil Case)
b. I/My client will complete <i>Appellant's Notice Designating Record on</i> APP-103) later. I understand that I must file this notice in the trial conotice of appeal.	
REMINDER: Except in the very limited circumstances listed in rule 8.8 form no later than (1) 30 days after the trial court clerk or a party serv Notice of Entry of the trial court judgment or a file-stamped copy of the after entry of judgment, whichever is earlier. If your notice of appeal idismissed.	res either a document called a ne judgment or (2) within 90 days
Date:	
Type or print your name Signature of	appellant/cross-appellant or attorney

APP-103

Appellant's Notice Designating Record on Appeal (Limited Civil Case)

Instructions

- This form is only for choosing ("designating") the record on appeal in a limited civil case.
- Before you fill out this form, read *Information on Appeal Procedures for* Limited Civil Cases (form APP-101-INFO) to know your rights and responsibilities. You can get form APP-101-INFO at any courthouse or county law library or online at www.courts.ca.gov/forms.
- This form can be attached to your notice of appeal. If it is not attached to your notice of appeal, you must serve and file this form within 10 days after you file your notice of appeal. If you do not file this form on time, the court may dismiss your appeal.
- Fill out this form and make a copy of the completed form for your records and for each of the other parties.
- Serve a copy of the completed form on each of the other parties and keep proof of this service. You can get information about how to serve court papers and proof of service on the California Courts Online Self-Help Center site at www.courts.ca.gov/selfhelp-serving.htm.
- Take or mail the original completed form and proof of service on the other parties to the clerk's office for the same court that issued the judgment or order you are appealing. It is a good idea to take or mail an extra copy to the clerk and ask the clerk to stamp it to show that the original has been filed.

Clerk stamps date here when form is filed.
You fill in the name and street address of the coun

that issued the judgment or order you are appealing:

Superior Court of California, County of

You fill in the number and name of the trial court case in which you are appealing the judgment or order:

Trial Court Case Number: Trial Court Case Name:

You fill in the appellate division case number (if vou know it):

Appellate Division Case Number:

Your Information

_	Mama	of A	Appellant	(tha	nontre	TTILO	•	filing	thia	onnoc	٠1١.
a.	maine	OI	Appenant	(une	party	wno	18	HIIII	uns	appea	11).

b. Appellant's contact information (skip this if the appellant has a lawyer for this appeal):

Street address: Street State

Mailing address (if different): State Zip Phone:

c. Appellant's lawyer (skip this if the appellant does not have a lawyer for this appeal):

Name: State Bar number: Street address: Street State Zip Mailing address (if different): ________Street

E-mail: Phone: Fax:

Frial Court Case Name:						
Information About Your Appeal						
On (fill in the date):	I/my client filed a not	ice of appeal in the				
trial court case identified in the box on page 1 of this form.	trial court case identified in the box on page 1 of this form.					
Record of the Documents Filed in the Trial Court						
I elect (choose)/My client elects to use the following record of the do and fill in any required information):	cuments filed in the trial cou	ırt (check a or b				
a. Clerk's Transcript. (Fill out (1)–(4).) Note that, if the appelled this, the clerk may prepare and send the original court file to transcript.		-				
(1) Required documents. The clerk will automatically include to you must provide the date each document was filed or, if that signed.	· e	-				
Document Title and Description		Date of Filing				
(a) Notice of appeal	(a) Notice of appeal					
(b) Notice designating record on appeal (this document)	(b) Notice designating record on appeal (this document)					
(c) Judgment or order appealed from	(c) Judgment or order appealed from					
(d) Notice of entry of judgment (if any)	(d) Notice of entry of judgment (if any)					
	(e) Notice of intention to move for new trial or motion to vacate the judgment, for judgment notwithstanding the verdict, or for reconsideration of an appealed order (if any)					
(f) Ruling on any item included under (e)	(f) Ruling on any item included under (e)					
(g) Register of actions or docket	(g) Register of actions or docket					
(2) Additional documents. If you want any documents in addition to be included in the clerk's transcript, you must identify those. I request that the clerk include in the transcript the follow (Identify each document you want included by its title and available, the date the document was signed.)	se documents here. ring documents that were file	ed in the trial court				
Document Title and Description	Document Title and Description Da					
(a)						
(b)						
(c)						
(d)						
(e)						

Trial Court Case Name:		Trial Court Case Number:
refused, or lodged in Defendant's A) and a exhibit into evidence.	ck include in the transcript the following exh the trial court. (For each exhibit, give the extitute and indicate to brief description of the exhibit and indicate to the trial court has returned a designated tiver it to the trial court clerk as soon as poss	xhibit number (such as Plaintiff's #1 or e whether or not the court admitted the exhibit to a party, the party who has
Exhibit Number	Description	Admitted Into Evidence
		☐ Yes ☐ No
 (4) Payment for clerk's tra (a) ☐ I will pay the tria costs of the transc provided to the approvided to the approvided	Il court clerk for this transcript myself when cript. I understand that if I do not pay for the ppellate division. The clerk's transcript be provided at no cost to submitted the following document with this state the checked document): The court waiver of the cost under rules 3.50-tion for a waiver of court fees and costs under the Fees (form FW-001). The court will review	I receive the clerk's estimate of the e transcript, it will not be prepared and to me because I cannot afford to pay notice designating the record (check (i) –3.58. er rules 3.50–3.58 (Use Request to
	OR	
the documents that are re	must complete item (5) d, below and attach quired to be included in the clerk's transcript the California Rules of Court.)	
of the "oral proceedings"). But, if you	n the Trial Court ate division with a record of what was said in do not, the appellate division will not be ab ether a legal error was made in those proce	le to consider what was said during the
4 I elect (choose)/My client elects	to proceed (check a or b):	
understand that if I proceed	e oral proceedings in the trial court (<i>skip ite</i> ed without a record of the oral proceedings, the trial court during those proceedings in the trial court (<i>skip ite</i> and <i>s</i>	the appellate division will not be able to
	(Writ	e initials here):

Court C	ase Name:		Trial Court Case N	Trial Court Case Number:			
(contin							
b. 🗌	(choose) to want to use division. I	to proceed WITH a receive and take the actions I understand that if I d	cord of the oral proceedings described below to make s	omplete item (5) below). I unstin the trial court, I have to coure this record is provided to ibed below and the appellate and the initials here):	choose the record I the appellate division does not		
		following record of wollowing below—a, b,		art proceedings in my case (c	heck and complete		
a. 🗌	made a re	ecord of what was said		ere was a court reporter in the ial court to see if there was a			
(1)	proceeding want included example, instruction	ngs in the trial court be luded by its date, the a the examination of ju ons], the name of the c	e included in the reporter's lepartment in which it took rors, motions before trial, t	s transcript. I request that the transcript. (You must identify place, a description of the public taking of testimony, or the d the proceedings, and whethe epared.)	each proceeding yo coceedings [for giving of jury		
	Date	Department	Description	Reporter's Name	Prev. prepared?		
					☐ Yes ☐ No		
(a)				I			
(a) (b)					☐ Yes ☐ No		
(b)					☐ Yes ☐ No		
(b) (c)					Yes No		
(b) (c) (d)					☐ Yes ☐ No ☐ Yes ☐ No		
(b) (c) (d) (e)				edings and attach a separate	☐ Yes ☐ No ☐ Yes ☐ No		

	Trial Court Case Number:
Trial Court Case Name:	

(5)	a.	(continued)							
		(3)	Payment for reporter's transcript. I will pay for this transcript myself or request payment from the Transcript Reimbursement Fund when I receive the court reporter's estimate of the costs of this transcript. I understand that if I do not pay the trial court clerk's office for this transcript, file with the court a written waiver of this deposit signed by the reporter, or receive approval of my Transcript Reimbursement Fund application, the transcript will not be prepared and provided to the appellate division. (Write initials here):						
			 ☐ I request that the reporters provide (check one): (i) ☐ My copy of the reporter's transcript in paper format. (ii) ☐ My copy of the reporter's transcript in computer-readable format. (iii) ☐ My copy of the reporter's transcript in paper format and a second copy of the reporter's transcript in computer-readable format. 						
			OR						
	b.		Transcript From Official Electronic Recording. This option is available only if an official electronic recording was made of what was said in the trial court. Check with the trial court to see if an official electronic recording was made in your case before choosing this option. (Check and complete (1) or (2).):						
		(1)	☐ I will pay the trial court clerk for this transcript myself when I receive the clerk's estimate of the costs of the transcript. I understand that if I do not pay for the transcript, it will not be prepared and provided to the appellate division.						
		(2)	I am asking that the transcript be provided at no cost to me because I cannot afford to pay this cost. I have submitted the following document with this notice designating the record (<i>check</i> (<i>a</i>) <i>or</i> (<i>b</i>) <i>and submit the appropriate document</i>):						
			(a) \square An order granting a waiver of the cost under rules 3.50–3.58.						
			(b) An application for a waiver of court fees and costs under rules 3.50–3.58. (Use Request to Waive Court Fees (form FW-001). The court will review this form to decide if you are eligible for a fee waiver.)						
			OR						
	c.		Copy of Official Electronic Recording. This option is available only if an official electronic recording was made of what was said in the trial court, the court has a local rule for the appellate division permitting the use of the official electronic recording itself as the record of the proceedings, and all of the parties have agreed (stipulated) that they want to use the recording itself as the record of what was said in the case. Check with the trial court to see if an official electronic recording was made in your case before choosing this option. You must attach a copy of your agreement (stipulation) with the other parties to this notice. (Check and complete (1) or (2).):						
		(1)	☐ I will pay the trial court clerk for this copy of the recording myself when I receive the clerk's estimate of the costs of this copy. I understand that if I do not pay for this copy of the recording, it will not be prepared and provided to the appellate division.						
		(2)	☐ I am asking that a copy of the recording be provided at no cost to me because I cannot afford to pay this cost. I have submitted the following document with this notice designating the record (<i>check</i> (<i>a</i>) <i>or</i> (<i>b</i>) and submit the appropriate document):						
			(a) An order granting a waiver of the cost under rules 3.50–3.58.						
			(b) An application for a waiver of court fees and costs under rules 3.50–3.58. (<i>Use</i> Request to Waive Court Fees (<i>form FW-001</i>). The court will review this form to decide if you are eligible for a fee waiver.)						

Trial Co	urt C	ase	Name: Trial Court Case Number:
5 (c	ontii	nued	
			OR
d.			reed Statement. An agreed statement is a summary of the trial court proceedings agreed to by the ties. See form APP-101-INFO for information about preparing an agreed statement. (Check (1) or (2).):
	(1)		I have attached an agreed statement to this notice.
	(2)		All the parties have agreed in writing (stipulated) to try to agree on a statement (you must attach a copy of this agreement (stipulation) to this notice). I understand that, within 30 days after I file this notice, I must file either the agreed statement or a notice indicating the parties were unable to agree on a statement and a new notice designating the record on appeal.
			OR
e.			tement on Appeal. A statement on appeal is a summary of the trial court proceedings approved by the l court. See form APP-101-INFO for information about preparing a proposed statement. (Check (1) or):
	(1)		I have attached my proposed statement on appeal to this notice. (If you are not represented by a lawyer in this appeal, you must use Proposed Statement on Appeal (Limited Civil Case) (form APP-104) to prepare and file this proposed statement. You can get a copy of form APP-104 at any courthouse or county law library or online at www.courts.ca.gov/forms.htm.)
	(2)		I have NOT attached my proposed statement on appeal to this notice. I understand that I must serve and file this proposed statement in the trial court within 20 days of the date I file this notice and that if I do not file the proposed statement on time, the court may dismiss my appeal.
Date:			
		T.	Sing of print your name
		1 yp	pe or print your name Signature of appellant or attorney

APP-104

Proposed Statement on Appeal (Limited Civil Case)

Instructions

- This form is only for preparing a proposed statement on appeal in a **limited** civil case.
- Before you fill out this form, read *Information on Appeal Procedures for* Limited Civil Cases (form APP-101-INFO) to know your rights and responsibilities. You can get form APP-101-INFO at any courthouse or county law library or online at www.courts.ca.gov/forms.
- This form can be attached to your Appellant's Notice Designating Record on Appeal (Limited Civil Case) (form APP-103). If it is not attached to that notice, this form must be filed no later than 20 days after you file that notice. If you have chosen to prepare a statement on appeal and do not file this form on time, the court may dismiss your appeal.
- Fill out this form and make a copy of the completed form for your records and for each of the other parties.
- Serve a copy of the completed form on each of the other parties and keep proof of this service. You can get information about how to serve court papers and proof of service from What Is Proof of Service? (form APP-109-INFO) and on the California Courts Online Self-Help Center at www.courts.ca.gov/selfhelp-serving.htm.
- Take or mail the original completed form and proof of service on the other parties to the clerk's office for the same court that issued the judgment or order you are appealing. It is a good idea to take or mail an extra copy to the clerk and ask the clerk to stamp it to show that the original has been filed.

ou fill in the name and street address of the cou at issued the judgment or order you are

Clerk stamps date here when form is filed.

appealing:

Superior Court of California, County of

You fill in the number and name of the trial court case in which you are appealing the judgment or order:

Trial Court Case Number: Trial Court Case Name:

You fill in the appellate division case number (if you know it):

Appellate Division Case Number:

Your Information

Name:

Phone:

Name of Appellant	(the party who	is filing thi	s appeal):
-------------------	----------------	---------------	------------

b. Appellant's contact information (skip this if the appellant has a lawyer for this appeal):

Street address:

Street State Mailing address (if different): State

c. Appellant's lawyer (skip this if the appellant does not have a lawyer for this appeal):

E-mail:

State Bar number: Street address: State

Mailing address (if different): Street State

Phone: Fax:

rial Court Case Name:	That Court Case Number.
nformation About Your Appeal On (fill in the date): in the box on page 1 of this form.	, I/my client filed a notice of appeal in the trial court case identified
On (fill in the date): to use a statement on appeal.	, I/my client filed a notice designating the record on appeal, electing
Proposed Statement	
4) Reasons for Your Appeal	
Remember, in an appeal, the appellate division were made (read form APP-101-INFO to learn	can only review a case for whether certain kinds of legal errors about these legal errors):
 A "prejudicial error" was made during the the The appellate division: Cannot retry your case or take new evidence. Cannot consider whether witnesses were telling. Cannot consider whether there was more or a supporting the trial court's decision. (Check all that apply and describe the legal error appeal.) a. There was not substantial evidence that seemed appear. 	ing the truth or lying. stronger evidence supporting your position than there was or or errors you believe were made that are the reason for this supported the judgment, order, or other decision that I/my client gappealed in this case. (Explain why you think the judgment, order,
harm to me/my client. (Describe each er	er the law or court procedure was/were made that caused substantial error and how you were/your client was harmed by that error.)
Describe how you were/your client was	harmed by the error:

Trial C	Court	Case Name:
	(2) Describe the error:
		Describe how you were/your client was harmed by the error:
	(3	Describe the error:
		Describe how you were/your client was harmed by the error:
		Check here if you need more space to describe these or other errors and attach a separate page or pages describing the errors. At the top of each page, write "APP-104, item 4."
5)	The	Dispute
	a. In	the trial court, I/my client was the (check one):
		remain (mo final) who are a semi-
		defendant (the party against whom the complaint was filed).
		ne plaintiff's complaint in this case was about (briefly describe what was claimed in the complaint filed with e trial court):
	_	
	_	
		ne defendant's response to this complaint was (briefly describe how the defendant responded to the complaint ed with the trial court):
	_	
	_	
1		heck here if you need more space to describe the dispute and attach a separate page or pages describing it. the top of each page, write "APP-104, Item 5."

Trial Court Case Number:

	Trial Court Case Number:
Trial Court Case Name:	
-	

)	Sı	ımmary of Any Motions and the Court's Order on the Motion
	a.	Were any motions (requests for the trial court to issue an order) made in this case that are relevant to the reasons you gave in 4 for this appeal?
		\square Yes (fill out b) \square No (skip to \bigcirc)
	b.	In the spaces below, describe any motions (requests for orders) that were made in the trial court that are relevant to the reasons you gave in (4) for this appeal. Write a complete and accurate summary of what was said at any hearings on these motions and indicate how the trial court ruled on these motions.
		(1) Describe the first motion:
		The motion was filed by the plaintiff. defendant.
		There was was not a hearing on this motion.
		If there was a hearing on this motion, write a complete and accurate summary of what was said at this
		hearing:
		The trial court = quested this metion = = did not arout this motion
		The trial court granted this motion. did not grant this motion.
		Uther (describe any other action the trial court took concerning this motion):
		Check here if you need more space to describe this motion and attach a separate page or pages describing this motion. At the top of each page, write "APP-104, Item 6b(1)."
		(2) Describe the second motion:
		The motion was filed by the plaintiff. defendant.
		There was was not a hearing on this motion.
		If there was a hearing on this motion, write a complete and accurate summary of what was said at this hearing:
		The trial court granted this motion. did not grant this motion.

rial Cour	t Case	Name:
		Other (describe any other action the trial court took concerning this motion):
		Check here if you need more space to describe this motion and attach a separate page or pages describing this motion. At the top of each page, write "APP-104, item 6b(2)."
((3)	Check here if any other motions were filed that are relevant to the reasons you gave in 4 for this appeal and attach a separate page describing each motion, identifying who made the motion and whether there was a hearing on the motion, summarizing what was said at the hearing on the motion, and indicating whether the trial court granted or denied the motion. At the top of each page, write "APP-104, item 6b(3)."
7) Sur	nmar	y of Testimony and Other Evidence
		ere a trial in your case?
		(skip items b, c, d, and e and go to item (8))
Г	_	s (check (1) or (2) and complete items b, c, d, and e)
L	(1)	
	(2)	
b. I	Did voi	u/your client testify at the trial?
	□ No	
	rea opi clie	(Write a complete and accurate summary of the testimony you/your client gave that is relevant to the sons you gave in 4 for this appeal. Include only what you actually said; do not comment or give your nion about what was said. Please indicate whether any objections were made concerning your/your ent's testimony or any exhibits you/your client asked to present and whether these objections were tained.):
		Check here if you need more space to summarize your/your client's testimony and attach a separate page or pages summarizing this testimony. At the top of each page, write "APP-104, Item 7b."
	Were that the second of the se	nere any other witnesses at the trial whose testimony is relevant to the reasons you gave in 4 for this
Г	.ppeur. □ No	
		s (complete items (1), (2), and (3)):
		The witness's name is (fill in the witness's name):
		The witness testified on behalf of the (check one): plaintiff. defendant.

	Trial Court Case Number:
Trial Court Case Name:	

	(3	This witness testified that (Write a complete and accurate summary of the witness's testimony that is relevant to the reasons you gave in 4 for this appeal. Include only what the witness actually said; do not comment on or give your opinion about what the witness said. Please indicate whether any objections were made concerning this witness's testimony or any exhibits this witness asked to present and whether these objections were sustained.):
		☐ Check here if you need more space to summarize this witness's testimony and attach a separate page or pages summarizing this testimony. At the top of each page, write "APP-104, Item 7c."
d.	fo si th e:	Check here if any other witnesses gave testimony at the trial that is relevant to the reasons you gave in 4 or this appeal. Attach a separate page or pages identifying each witness and who the witness testified for, cummarizing what that witness said in his or her testimony that is relevant to the reasons you gave in 4 for his appeal, and indicating whether any objections were made concerning this witness's testimony or any whibits the witness asked to present and whether these objections were sustained. At the top of each page, write "APP-104, Item 7d."
e.	gave	narize the evidence, other than testimony, that was given during the trial that is relevant to the reasons you in 4 for this appeal. (Write a complete and accurate summary of the evidence given by both you and the indent. Include only the evidence given; do not comment on or give your opinion about this evidence.):
	-	
		Theck here if you need more space to describe the evidence and attach a separate page or pages describing ne evidence. At the top of each page, write "APP-104, Item 7e."
Tł	ne Tri	al Court's Findings
Di	d the t	rial court make findings in the case?
	No	
	Yes	(describe the findings made by the trial court):
	-	
		heck here if you need more space to describe the trial court's findings and attach a separate page or ages describing these findings. At the top of each page, write "APP-104, Item 8."

	trial court issued the following final judgment in this case (check all that apply and fill in any required mation):
a. L	My client was required to:
	pay the other party damages of (fill in the amount of the damages): \$
	do the following (describe what you were ordered to do):
	The other party was required to: pay me/my client damages of (fill in the amount of the damages): \$
Г	do the following (describe what the other party was ordered to do):
_	
c. [Other(describe):
	☐ Check here if you need more space to describe the trial court's judgment or order and attach a sepa page or pages describing this judgment or order. At the top of each page, write "APP-104, Item 9."
:	
	

Trial Court Case Number:

Trial Court Case Name:

APP-106

Application for Extension of Time to File Brief (Limited Civil Case)

Instructions

- This form is only for requesting an extension of time to file a brief in an appeal in a limited civil case.
- Before you fill out this form, read *Information on Appeal Procedures for Limited Civil Cases* (form APP-101-INFO) to know your rights and responsibilities. You can get form APP-101-INFO at any courthouse or county law library or online at www.courtinfo.ca.gov/forms.
- Fill out this form and make a copy of the completed form for your records and for each of the other parties.
- Serve a copy of the completed form on each of the other parties and keep proof of this service. You can get information about how to serve court papers and proof of service from *What Is Proof of Service?* (form APP-109-INFO) and on the California Courts Online Self-Help Center at www.courtinfo.ca.gov/selfhelp/lowcost/getready.htm#serving.
- Take or mail the completed form and proof of service on the other parties
 to the appellate division clerk's office. It is a good idea to take or mail an
 extra copy to the clerk and ask the clerk to stamp it to show that the
 original has been filed.

Clerk stamps date here when form is filed.

You fill in the name and street address of the court that issued the judgment or order that is being appealed:

ty of
-

You fill in the number and name of the trial court case in which the judgment or order is being appealed::

Trial Court Case Number:	
Trial Court Case Name:	

You fill in the appellate division case number:

Appellate Division Case Number:	

1) Your Information

a. Name of party requesting extension of time to file brief:

City	State Zip
	,
City	State Zip
	number:
City	State Zip
City	State Zip
	lawyer for this appeal): State Bar

Appellate Division Case Name:	Appellate Division Case Number:
2 I am requesting an extension on the time to file:	
Appellant's opening brief, which is now due on (date):	
Respondent's brief, which is now due on (date):	
Appellant's reply brief, which is now due on (date):	<u> </u>
3 I am requesting that the time to file the brief identified in 2 be extended	to (date):
4 I ☐ have ☐ have not received a notice under rule 8.882(c) from the o	clerk that this brief must be filed in 1 days.
5 The time to file the brief: (check all that apply):	
☐ Has not been extended before	
Has been extended before by the stipulation of the parties. The parties (number of extensions) totaling (number of days)	stipulated to
Has been extended before by the court. The court granted (number of e totaling (number of days)	xtensions)
6 I am not able to stipulate to an extension to file this brief because (<i>check o</i>	ne):
☐ The other party is not willing to stipulate to an extension.	
Other reason (please describe the reason):	
The reason I need an extension to file this brief is (describe the reason you the factors the court will consider in deciding whether there is good cause	
8 The last brief filed by any party in this case was:	
☐ The appellant's opening brief, filed on (date): ☐ The respondent's brief, filed on (date):	
9 If this extension is being requested by a lawyer on behalf of a client, the la	wyer must complete this item.
☐ I certify that I have delivered a copy of this application to my client (ruperjury under the laws of the State of California that the information all	
Date:	
Type or print your name	Signature of party or attorney

Signature of party or attorney

APP-107

Abandonment of Appeal (Limited Civil Case)

Instructions

- This form is only for abandoning (giving up) an appeal in a limited civil case.
- Limited Civil Cases Before you fill out this form, read Information on Appeal Procedures for (form APP-101-INFO) to know your rights and responsibilities. You can get form APP-101-INFO at any courthouse or county law library or online at www.courtinfo.ca.gov/forms.
- Fill out this form and make a copy of the completed form for your records and for each of the other parties.
- Serve a copy of the completed form on each of the other parties and keep proof of this service. You can get information about how to serve court papers and proof of service from *What Is Proof of Service?* (form APP-109-INFO) and on the California Courts Online Self-Help Center at www. courtinfo.ca.gov/selfhelp-serving/lowcost/getready.htm.
- Take or mail the completed form and proof of service on the other parties to
 the appellate division clerk's office. It is a good idea to take or mail an extra
 copy to the clerk and ask the clerk to stamp it to show that the original has
 been filed.

Clerk stamps date here when form is filed.

You fill in the name and street address of the court that issued the judgment or order you are appealing:

Superior Court of California, County of

You fill in the number and name of the trial court case in which you are appealing the judgment or order:

Trial Court Case Number:

Trial Court Case Name:

You fill in the appellate division case number (if you know it):

State

State

State

State Bar number:

Zip

Zip

Appellate Division Case Number:

1 Your Information

a. Name of appellant (the party who is filing this appeal):

b. Appellant's contact information (skip this if the appellant has a lawyer for this appeal):

Street address:

Street

Mailing address (if different):

Phone:

E-mail:

c. Appellant's lawyer (skip this if the appellant does not have a lawyer for this appeal):

Street

Street

Name: ______Street address:

Street

Mailing address (if different):

Phone:

Fay:

E-mail:

Appellate Division Case Name:	Appellate Division Case Number:
On (fill in the date) trial court case identified in the box on page 1 of this form.	_ , I/my client filed a notice of appeal in the
3 By signing and filing this form, I abandon/my client abandons that app	eal.
Date:	

Type or print your name

Signature of appellant or attorney

APP-109

Proof of Service (Appellate Division)

Instructions

Street

- This form is only for providing proof that a document has been served (delivered) in a proceeding in the superior court appellate division. If you are serving a document electronically, please use *Proof of Electronic Service (Appellate Division)* (form APP-109E).
- The person who serves (delivers) a document in this case and who fills out this form:
 - o Must be at least 18 years old
 - Must NOT be a party in this case
- Before you fill out this form, read *What Is Proof of Service?* (form APP-109-INFO) to understand your responsibilities.
- 1 At the time I served the documents listed in 4, I was at least 18 years old.
- 2 I am not a party in the case identified in the box on the right side of this page.

3 My home	business address is:
-----------	----------------------

4 I mailed or personally delivered the following document, as indicated below (check or fill in the name of the document you are serving and check and complete either a or b).

City

☐ Proposed Statement on Appeal (☐ Limited Civil Case ☐ Misdemeanor

Notice of Appeal/Cross Appeal (Limited Civil Case)
--

☐ Notice Designating Record on Appeal (Limited Civil Case)

Appellant's Opening Brief

☐ Respondent's Brief

☐ Appellant's Reply Brief

☐ Abandonment of Appeal (Limited Civil Case)

☐ Petition for Writ (Misdemeanor, Infraction, or Limited Civil Case)

☐ Other (write in the name of the document):

a.

Service by Mail

(1) I put one copy of the document identified **4** in an envelope addressed to each person listed in (2), sealed the envelope, and put first-class postage on the envelope.

State Zip

	Clerk stamps date here when form is filed.
-	
	You fill in the name and street address of the court

You fill in the name and street address of the court that issued the decision that is being challenged in this case:

Superior Court of California, County of

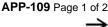
You fill in the number and name of the trial court case in which the decision being challenged was issued:

Trial Court Case Number:	
Trial Court Case Name:	

You fill in the appellate division case number (if you know it):

Appellate	Division	Case I	Number:	

Infraction)



(a) Name of person served: Address on envelope: Street City State Zip	(2)	The	e envelope or envelopes	were addressed as follows:		
(b) (Name of person served: Address on envelope: Street		(a)	Name of person served	l :		
(b) (Name of person served: Address on envelope: Street City State Zip			Address on envelope:			
Address on envelope: Street City State Zip				Street	City	State Zip
Check here if you mailed copies of the document identified in (a) to more people. Attach a separate page listing the names and addresses on each additional envelope you mailed. Wri "APP-109, Item 4a" on the top of the page. (3) I mailed the envelope or envelopes on (date): from (city): (state): by depositing the envelope or envelopes (check one): (a) With the U.S. Postal Service or (b) At an office or business mail drop where I know the mail is picked up every day and depose with the U.S. Postal Service. b. Service by Personal Delivery I personally gave one copy of the document identified in (4) to each of the following people: (1) (a) Name of person served: (b) (Address where you gave the documents to this person: (d) Time when you gave the documents to this person: (2) (a) Name of person served: (b) (Address where you gave the documents to this person: (d) Time when you gave the documents to this person: (d) Time when you gave the documents to this person: (d) Time when you gave the documents to this person: (d) Time when you gave the documents to this person: (d) Time when you gave the documents to this person: (d) Time when you gave the documents to this person: (d) Time when you gave the documents to this person: (d) Time when you gave the documents to this person: (e) Date when you gave the documents to this person: (f) Check here if you gave copies of the document identified in (4) to more people. Attach a separ page listing the names of each of these people, the address where you gave each of them the document, and the date and time you gave them the document. Write "APP-109, Item 4b" on the top of the page. (5) I declare under penalty of perjury under California state law that the information above is true and correct.		(b)	(Name of person serve	d:		
Check here if you mailed copies of the document identified in ① to more people. Attach a separate page listing the names and addresses on each additional envelope you mailed. Wri "APP-109, Item 4a" on the top of the page. (3) I mailed the envelope or envelopes on (date): from (city): (state): by depositing the envelope or envelopes (check one): (a)			Address on envelope:			
separate page listing the names and addresses on each additional envelope you mailed. Wri "APP-109, Item 4a" on the top of the page. (3) I mailed the envelope or envelopes on (date): from (city): (state): by depositing the envelope or envelopes (check one): (a) With the U.S. Postal Service or (b) At an office or business mail drop where I know the mail is picked up every day and depos with the U.S. Postal Service. b. Service by Personal Delivery I personally gave one copy of the document identified in (4) to each of the following people: (1) (a) Name of person served: (b) (Address where you gave the documents to this person: (c) Date when you gave the documents to this person: (d) Time when you gave the documents to this person: (2) (a) Name of person served: (b) (Address where you gave the documents to this person: (d) Address where you gave the documents to this person: (d) Time when you gave the documents to this person: (d) Time when you gave the documents to this person: (d) Time when you gave the documents to this person: (d) Time when you gave the documents to this person: (d) Time when you gave the document identified in (4) to more people. Attach a separage listing the names of each of these people, the address where you gave each of them the document, and the date and time you gave them the document. Write "APP-109, Item 4b" on the top of the page. 5) I declare under penalty of perjury under California state law that the information above is true and correct. Date:						
(state): by depositing the envelope or envelopes (check one): (a) □ With the U.S. Postal Service or (b) □ At an office or business mail drop where I know the mail is picked up every day and depose with the U.S. Postal Service. b. □ Service by Personal Delivery I personally gave one copy of the document identified in ② to each of the following people: (1) (a) Name of person served: (b) (Address where you gave the documents to this person: Street City State Zip			separate page listing	ng the names and addresses of	_	
(b) At an office or business mail drop where I know the mail is picked up every day and depose with the U.S. Postal Service. b. Service by Personal Delivery I personally gave one copy of the document identified in (4) to each of the following people: (1) (a) Name of person served: (b) (Address where you gave the documents to this person: Street City State Zip	(3)		-	•		
with the U.S. Postal Service. b.		(a)	☐ With the U.S. Post	al Service or		
I personally gave one copy of the document identified in (4) to each of the following people: (1) (a) Name of person served: (b) (Address where you gave the documents to this person: Street City State Zip		(b)			w the mail is picked u	p every day and deposited
(1) (a) Name of person served: (b) (Address where you gave the documents to this person: Street	b. 🗌 S	Servi	ce by Personal Delivery			
(b) (Address where you gave the documents to this person: Street City State Zip	I pe	rson	ally gave one copy of th	e document identified in (4)	to each of the followi	ng people:
Street City State Zip	(1)	(a)	Name of person served	1:		
Street City State Zip		(b)	(Address where you ga	ave the documents to this per	·son:	
(c) Date when you gave the documents to this person: (d) Time when you gave the documents to this person: (2) (a) Name of person served: (b) (Address where you gave the documents to this person: Street City State Zip		` ,	` , ,	•		
(d) Time when you gave the documents to this person: (2) (a) Name of person served: (b) (Address where you gave the documents to this person: Street City State Zip				•	State Zip	_
(2) (a) Name of person served: (b) (Address where you gave the documents to this person: Street City State Zip				-		
(b) (Address where you gave the documents to this person: Street City State Zip		(d)	Time when you gave the	he documents to this person:		
Street City State Zip	(2)	(a)	Name of person served	l :		
(c) Date when you gave the documents to this person: (d) Time when you gave the documents to this person: Check here if you gave copies of the document identified in (4) to more people. Attach a separa page listing the names of each of these people, the address where you gave each of them the document, and the date and time you gave them the document. Write "APP-109, Item 4b" on the top of the page. 5 I declare under penalty of perjury under California state law that the information above is true and correct. Date:		(b)	(Address where you ga	ave the documents to this per	rson:	
(d) Time when you gave the documents to this person: Check here if you gave copies of the document identified in 4 to more people. Attach a separate page listing the names of each of these people, the address where you gave each of them the document, and the date and time you gave them the document. Write "APP-109, Item 4b" on the top of the page. 5 I declare under penalty of perjury under California state law that the information above is true and correct. Date:			Street	City	State Zip	_
Check here if you gave copies of the document identified in 4 to more people. Attach a separate page listing the names of each of these people, the address where you gave each of them the document, and the date and time you gave them the document. Write "APP-109, Item 4b" on the top of the page. 5 I declare under penalty of perjury under California state law that the information above is true and correct. Date:		(c)	Date when you gave th	•	Ŷ	
page listing the names of each of these people, the address where you gave each of them the document, and the date and time you gave them the document. Write "APP-109, Item 4b" on the top of the page. 5 I declare under penalty of perjury under California state law that the information above is true and correct. Date:		(d)	Time when you gave the	he documents to this person:		
Date:			page listing the names document, and the date	of each of these people, the	address where you gav	ve each of them the
Date:	5 I daalara	ında	r nanalty of namium, and	or California atata lavy that th	a information above :	s true and approat
<u> </u>	i deciare t	muel	i penany or perjury unde	zi Camoima state iaw tilat tii	e miormation above i	s true and correct.
Type or print server's name Server signs here after serving	Date:					
Type or print server's name Server signs here after serving				•		
	$T_{\mathcal{I}}$	уре с	or print server's name		Server signs h	ere after serving

83

|--|

Proof of Electronic Service (Appellate Division)

Clerk stamps date here when form is filed.

Instructions

Street

- This form is only for providing proof that a document has been electronically served (delivered) in a proceeding in the superior court appellate division.
- The person who serves (delivers) a document in this case and who fills out this form must be at least 18 years old.
- Before you fill out this form, read *What Is Proof of Service?* (form APP-109-INFO) to understand your responsibilities.
- 1 At the time I served the documents listed in 3, I was at least 18 years old.

2 a. My \square home \square business address is:

a. My __ nome __ business address is.

b. My electronic service address is:

I electronically served the following document, as indicated below (check or fill in the name of the document you are serving).

☐ Notice of Appeal/Cross Appeal (Limited Civil Case)

 $\begin{tabular}{ll} \hline & Notice \ Designating \ Record \ on \ Appeal \ (Limited \ Civil \ Case) \\ \hline \end{tabular}$

☐ Appellant's Opening Brief

Respondent's Brief

☐ Appellant's Reply Brief

☐ Abandonment of Appeal (Limited Civil Case)

☐ Petition for Writ (Misdemeanor, Infraction, or Limited Civil Case)

Proposed Statement on Appeal (Limited Civil Case Misdemeanor

☐ Other (write in the name of the document):

You fill in the name and street address of the court that issued the decision that is being challenged in this case:

Superior Court of California, County of

You fill in the number and name of the trial court case in which the decision being challenged was issued:

Trial Court Case Number:

Trial Court Case Name:

Zip

You fill in the appellate division case number (if you know it):

Appellate Division Case Number:



Appellate	Division
Case Nam	e:

Appellate Division Case Number:

a. (1)	Name of person served:
	On behalf of (name or names of parties represented, if person served is an attorney):
(2)	Electronic service address of person served:
(3)	On (date):
b. (1)	Name of person served: On behalf of (name or names of parties represented, if person served is an attorney):
(2)	Electronic service address of person served:
(3)	On (date):
nar ser	eck here if you gave copies of the document listed in 3 to more people. Attach a separate page listing th nes of these people, the names of parties represented if the person served is an attorney, the electronic vice address used for each person served, and the date you electronically served the document. Write PP-109E, Item 4" on top of the page.
I declar	re under penalty of perjury under California state law that the information above is true and correct.

Server signs here after serving

GENERAL INFORMATION

What does this information sheet cover?

This information sheet tells you how to fill out *Proof of* Service (Appellate Division) (form APP-109) or Proof of Electronic Service (Appellate Division) (form APP-109E). This information sheet is not part of the proof of service and does not need to be copied, served, or filed.

What is "serving" a document?

"Serving" a document on a person means having the document delivered to that person. The general requirements for serving documents are set out in California Code of Civil Procedure sections 1010.6-1013a (you can get a copy of these laws at any county law library or online at www.leginfo.ca.gov.calaw.html). There are three main ways to serve documents: (1) by mail, (2) by personal delivery, or (3) by electronic service.

When a document is served by mail, it must be put in a sealed envelope or package that is addressed to the person who is being served and that has the postage fully prepaid. The envelope then has to be deposited with the U.S. Postal Service by leaving it at a U.S. Postal Service office or mail drop or at an office or business mail drop where the person serving the document knows the mail is picked up every day and deposited with the U.S. Postal Service.

When a document is personally delivered to a party who is represented by an attorney, the document must either be given directly to the attorney representing that party or the document can be placed in an envelope or package addressed to the attorney and left with the receptionist at the attorney's office or with a person who is in charge of the attorney's office. When a document is personally served on a party who is not represented by an attorney, the document must either be given directly to the party or the document can be given to someone who is at least 18 years old at the party's residence between the hours of eight in the morning and six in the evening.

You may be able to serve a document electronically if the person being served has agreed to accept electronic service or if the court has ordered the person to accept electronic service. The requirements for electronic service are set out in California Code of Civil Procedure section 1010.6.

When a document is electronically served, it must be served either by electronic transmission or by electronic notification. "Electronic transmission" means sending the document to the person's electronic service address, an e-mail address the person has given the court and the other parties to the case for this purpose. "Electronic notification" means sending a notice to the person with the exact name of the document and a hyperlink—a link to a web address—at which the document may be viewed and downloaded.

What documents have to be served?

Rule 8.817 of the California Rules of Court requires that before you file any document with the court in a case in the appellate division of the superior court, you must serve one copy of the document on each of the other parties in the case and on anyone else when required by law (statute or rule of court). Other rules require that certain documents in cases in the appellate division be served, including the notice of appeal and the notice designating the record on appeal in appeals in limited civil cases and briefs in all appeals. (For more information about appeals in general and about these documents, read Information on Appeal Procedures for Limited Civil Cases (form APP-101-INFO), Information on Appeal Procedures for Misdemeanors (form CR-131-INFO), and Information on Appeal Procedures for Infractions (form CR-141-INFO).)

Who can serve a document?

State law (the Code of Civil Procedure) says that a document in a court case can only be served by a person who is over 18 years old. Service by mail or by personal delivery must be by someone who is not a party in the case; electronic service may be performed directly by a

If you are a party in a case and wish to serve documents by mail or by personal delivery, you must have someone else who is over 18 and who is not a party in your case serve any documents in your case for you. You will need to give the person who is serving the document for you (the server) the names and addresses of all the people who need to be served with that document. You will also need to give the server one copy of each document that needs to be served for each person who is being served.

If you are serving documents electronically, you can do so yourself or have another person over 18 do it for you. The person doing the serving (the server) will need the names and electronic service addresses of everyone who must be served, as well as the document to be served in a form that allows it to be electronically transmitted or made available by hyperlink.

What is proof of service?

A "proof of service" shows the court that a document was served as required by the law. Rule 8.817 also requires a party who is filing a document with the court in a case in the appellate division to attach a proof of service to the document he or she wants to file. You can use Proof of Service (Appellate Division) (form APP-109) or *Proof of Electronic Service* (Appellate Division) (form APP-109E) to give the court this proof of service in any case in the appellate division of the superior court. The server should follow the instructions below for completing the *Proof of Service (Appellate Division)* (form APP-109) or *Proof of Electronic Service* (Appellate Division) (form APP-109E). If another person is serving the documents for you—as is required if the document will be served by mail or personal deliverytell the server to give you the original form when it is filled out and signed. You will need to attach the original proof of service to the document you want to file.

If you are electronically filing the document, the proof of service may also be filed electronically. However, the original signed proof of service must be kept by the party filing the document and produced upon request.

INFORMATION FOR THE SERVER



Who fills out the *Proof of Service* or **Proof of Electronic Service?**

If you are the server (the person who serves a document for a party in a court case), you must prepare and sign the proof of service. If you served the document by mail or personal delivery, you can use Proof of Service (Appellate Division) (form APP-109) to prepare this proof of service in any case in the appellate division. If you served the document electronically, you can use Proof of Electronic Service (Appellate Division) to prepare the proof of service.

How do I fill out the Proof of Service?

These instructions are for *Proof of Service* (Appellate Division) (form APP-109), if you are serving the document by mail or personal delivery. If you are serving the document electronically, please see (7) below, for instructions on how to fill out *Proof of* Electronic Service (Appellate Division) (form APP-109E).

You can fill out most of the information on *Proof of* Service (Appellate Division) (form APP-109) by copying the information from the document you are serving before you serve that document. However, you should not sign and date the form until after you have finished serving the document. By signing form APP-109, you are swearing, under penalty of perjury, that the information that you put in the form is true and correct.

When you fill out the *Proof of Service (Appellate* Division) (form APP-109), you should print neatly or use a typewriter. If you have Internet access, you can fill out the form online at www.courts.ca.gov/forms (use the "fillable" version of the form).

Filling in the top section of form APP-109:

First box, right side of form: Leave this box blank for the court's use.

Second box, right side of form: Fill in the name of the county in which the case is filed and the street address of the court. You can copy this information from the first page of the document that you are serving. If the document you are serving is another Judicial Council form, this information will be in the second box on the right-hand side of the form.

Third box, right side of form: Fill in the trial court case name and number. You can copy this information from the first page of the document that you are serving. If the document you are serving is another Judicial Council form, this information will be in the third box on the right-hand side of the form.

Fourth box, right side of form: Fill in the appellate division case number, if you know it. If this number is available, it will be on the first page of the document that you are serving. If the document you are serving is

APP-109-INFO What Is Proof of Service?

another Judicial Council form, this number will be in the fourth box on the right-hand side of the form.

Filling in items 1–5:

Items (1) and (2): You are stating, under penalty of perjury, that you are over the age of 18 and that you are not a party in this court case.

Item (3): Check one of the boxes and provide your home or business address. This information is important because, if you serve the document by mail, you must live or work in the county from which the document was mailed.

Item 4: Check or fill in the name of the document that you are serving. If the document you are serving is another Judicial Council form, the name of the document is located on both the top and the bottom of the first page of the form. If the document you are serving is not a Judicial Council form, the name of the document should be on the top of the first page of the document.

- a. Check box 4a. if you are serving the document by mail. BEFORE YOU SEAL AND MAIL THE ENVELOPE WITH THE DOCUMENT YOU ARE SERVING, fill in the following parts of the form.
 - (1) You are stating, under penalty of perjury, that you are putting one copy of the document you identified in item 4 in an envelope addressed to each person listed in 4a.(2), sealing the envelope, and putting first-class postage on the envelope.
 - (2) Fill in the name and address of each person to whom you are mailing the document. You can copy this information from the list of people to be served or the envelopes provided by the party for whom you are serving the document. If you need more space to list names and addresses, check the box under item 4a.(2) and attach a page listing them. At the top of the page, write "APP-109, Item 4a."
 - (3) Fill in the date you are mailing the document and the city and state from which you are mailing it. REMEMBER: You must live or work in the county from which the document is mailed.

- (a) Check box 4a.(3)(a) if you are personally depositing the document with the U.S. Postal Service, such as at a U.S. Post Office or U.S. Postal Service mailbox.
- (b) Check box 4a.(3)(b) if you are putting the document in the mail at your place of business.

Once you have finished filling out these parts of the form, make one copy of Proof of Service (Appellate Division) (form APP-109) with this information filled in for each person you are serving by mail. Put this copy of *Proof of Service (Appellate Division)* (form APP-109) in the envelope with the document you are serving. Seal the envelope and mail it as you have indicated on the Proof of Service.

b. Check box 4b. If you personally delivered the documents. Remember, when a document is personally delivered to a party who is represented by an attorney, the document must either be given directly to the party's attorney or the document can be placed in an envelope or package addressed to the attorney and left with the receptionist at the attorney's office or with a person who is in charge of the attorney's office. When a document is personally served on a party who is not represented by an attorney, the document must either be given directly to the party or the document can be given to someone who is at least 18 years old at the party's residence between the hours of eight in the morning and six in the evening.

> For each person to whom you personally delivered the document, fill in:

- (a) The person's name.
- (b) The address at which you delivered the document to this person.
- (c) The date on which you delivered the document to this person.
- (d) The time at which you delivered the document.

If you need space to list more names, addresses, and delivery dates and times, check the box

under 4b. and attach a page listing this information. At the top of the page, write "APP-109, Item 4b."

Item (5): At the bottom of the form, type or print your name, sign the form, and fill in the date that you signed the form. By signing this form, you are stating under penalty of perjury that all the information you filled in on Proof of Service (Appellate Division) (form APP-109) is true and correct.

After you have finished serving the document and filled in, signed, and dated Proof of Service (Appellate Division) (form APP-109), give the original completed form to the party for whom you served the document.



How do I fill out the *Proof of Electronic* Service?

You can fill out most of the information on *Proof of* Electronic Service (Appellate Division) (form APP-109E) by copying the information from the document you are serving before you serve that document. However, you should not sign and date the form until after you have finished serving the document. By signing form APP-109E you are swearing, under penalty of perjury, that the information you have put in the form is true and correct.

You can fill out the *Proof of Electronic Service* (Appellate Division) (form APP-109E) online at www.courtinfo.ca.gov/forms (use the "fillable" version of the form), or you can print it out and fill it in, printing neatly or using a typewriter.

Filling in the top section of form APP-109E:

First box, right side of form: Leave this box blank for the court's use.

Second box, right side of form: Fill in the name of the county in which the case is filed and the street address of the court. You can copy this information from the first page of the document that you are serving. If the document you are serving is another

Judicial Council form, this information will be in the second box on the right-hand side of that form.

Third box, right side of form: Fill in the trial court case number and name. You can copy this information from the first page of the document that you are serving. If the document you are serving is another Judicial Council form, this information will be in the third box on the right-hand side of that form.

Fourth box, right side of form: Fill in the appellate division case number, if you know it. If this number is available, it will be on the first page of the document that you are serving. If the document you are serving is another Judicial Council form, this information will be in the fourth box on the righthand side of that form.

Filling in items 1–5:

Item (1): You are stating, under penalty of perjury, that you are over the age of 18.

Item 2:

a. Check one of the boxes and provide your home or business address.

b. Fill in your electronic service address. This is the address at which you have agreed to accept electronic service, usually an e-mail address.

Item 3: Check or fill in the name of the document that you are serving. If the document you are serving is another judicial Council form, the name of the document is located on both the top and the bottom of the first page of the form. If the document you are serving is not a Judicial Council form, the name of the document should be on the top of the first page of the document.

Item (4): Fill in the name of each person served, and the name or name of the parties represented, if the person served is an attorney. For each person served, fill in that person's electronic service address and the date you served the person. If you

APP-109-INFO What Is Proof of Service?

need more space to list additional persons served, check the box under item (4)b. and attach a page listing them, with their electronic service addresses and the date each person was served. At the top of the page, write "APP-109E, Item 4."

When you have filled in the information in items 1– 4, create an electronic copy of the *Proof of* Electronic Service (Appellate Division) (form APP-109E) with this information filled in. Transmit the filled in form with the document you are serving to each person served.

Item (5): At the bottom of the form, type or print your name, sign the form, and fill in the date that you signed the form. By signing this form, you are stating under penalty of perjury that all the information you filled in on the *Proof of* Electronic Service (Appellate Division) (form **APP-109E**) is true and correct. If you are not the party for whom the documents are served, give the original completed *Proof of Electronic Service* (Appellate Division) (form APP-109E) to the party for whom you served the document.

If you are electronically filing the document that is served, the proof of service may also be filed electronically. However, the original signed proof of service must be kept by the party filing it and produced upon request.

APP-110

Respondent's Notice Designating Record on Appeal (Limited Civil Case)

Inst		. ~ 4	iم	no
ınsı	IT U	ICT	Ю	ns

- This form is only for choosing ("designating") the record on appeal in a **limited civil case.**
- Before you fill out this form, read *Information on Appeal Procedures for Limited Civil Cases* (form APP-101-INFO) to know your rights and responsibilities. You can get form APP-101-INFO at any courthouse or county law library or online at www.courts.ca.gov/forms.
- Fill out this form and make a copy of the completed form for your records and for each of the other parties.
- Serve a copy of the completed form on each of the other parties and keep proof of this service. You can get information about how to serve court papers and proof of service from *What Is Proof of Service?* (form APP-109-INFO) or on the California Courts Online Self-Help Center at www.courts.ca.gov/selfhelp-serving.htm.
- Take or mail the original completed form and proof of service on the other parties to the clerk's office for the same court that issued the judgment or order that is being appealed. It is a good idea to take or mail an extra copy to the clerk and ask the clerk to stamp it to show that the original has been filed.

Clerk stamps date here when form is filed.
You fill in the name and street address of the count

You fill in the name and street address of the count that issued the judgment or order you are appealing:

Superior Court of California, County of

You fill in the number and name of the trial court case in which you are appealing the judgment or order:

Trial Court Case Number:

Trial Court Case Name:

You fill in the appellate division case number (if you know it):

State

State

Appellate Division Case Number:

Your Information

a. Name of respondent (the party who is responding to an appeal filed by another party):

Name:

b.	Respondent's co	ontact information	(skip this i	f the respondent	has a lawyer	for this appeal):

Street address:

Street

Mailing address (if different):

Street _____ City

Phone: E-mail:

c. Respondent's lawyer (skip this if the respondent does not have a lawyer for this appeal):

Street address:

Street

Mailing address (if different):

Phone: ______Fax:

E-mail:

Zip

State Bar number:



Trial Court Case	Name:		Trial Court Case Nu	mber:		
nformation /	About the Appeal					
On (fill in t trial court c		x on page 1 of this form.	another party filed a no	otice of appeal in the		
On (fill in t designating	the date):		the appellant filed an a	appellant's notice		
Record of the	Documents Filed	in the Trial Court				
trial court. a. Add	litional documents or e	e a clerk's transcript under rule 8.832 as exhibits. If you want any documents or a in the clerk's transcript, you must iden	exhibits in addition to i	those designated by		
	cuments	in the etern s transcript, you must tach	ngy mose documents no			
` ' —	In addition to the documenthe following documen	ments designated by the appellant, I request that were filed in the trial court. (Idendate it was filed or, if that is not available)	ntify each document yo	u want included by		
		Document Title and Description		Date of Filing		
(a)	(a)					
(b))					
(c))					
(d))					
	☐ Check here if you need more space to list other documents and attach a separate page or pages listing those documents. At the top of each page, write "APP-110, item 4a(1)."					
(2) Ex	hibits					
	refused, or lodged in th Defendant's A] and a b exhibit into evidence. If	e trial court. (For each exhibit, give the orief description of the exhibit and indic	g exhibits that were admitted in evidence, the exhibit number [such as Plaintiff's #1 or licate whether or not the court admitted the ated exhibit to a party, the party who has possible.)			
I	Exhibit Number	Description	Admitt	ed Into Evidence		
			☐ Yes	☐ No		
			☐ Yes			
			☐ Yes			
			☐ Yes	□ No		

Revised January 1, 2017

(1) ☐ I will pathe tran (2) ☐ I am asl pay this or (b) a (a) ☐ An asl (b) ☐ An	ay the trial court clerk script. king that a copy of the cost. I have submitted and submit the checked	for this transcript myself v clerk's transcript be provi	ranscript. (Check (1) or (2).) when I receive the clerk's es	
b. Copy of clea (1) I will pathe tran (2) I am asl pay this or (b) a (a) An An (b) An	ay the trial court clerk script. king that a copy of the cost. I have submitted and submit the checked	for this transcript myself v clerk's transcript be provi	when I receive the clerk's es	
(1) ☐ I will pathe tran (2) ☐ I am asl pay this or (b) a (a) ☐ An asl (b) ☐ An	ay the trial court clerk script. king that a copy of the cost. I have submitted and submit the checked	for this transcript myself v clerk's transcript be provi	when I receive the clerk's es	
the tran (2) ☐ I am asl pay this or (b) a (a) ☐ An and (b) ☐ An	script. king that a copy of the cost. I have submitted and submit the checked	clerk's transcript be provi		stimate of the costs of
pay this $or(b) a$ (a) \square An (b) \square An	cost. I have submitted and submit the checked	the following document	ded at no cost to me because	
(b) An	order granting a waive	document):	with this notice designating	
	\mathcal{E}	r of the cost under rules 3.	.50–3.58.	
			under rules 3.50–3.58. (Use is form to decide if you are d	•
ecord of Oral Pro	ceedings in the Ti	rial Court		
,	ed to use the following of the following below-		n the trial court proceedings	s (check and
	Transcript. The appel seedings in the trial cou		ter's transcript under rule 8.	834 as the record of
transcri In addit trial cou by its do examina the nam	ipt, you must identify the ion to the proceedings art be included in the relate, the department in action of jurors, motion.	dose proceedings here.) designated by the appella eporter's transcript. (You need to be a described as before trial, the taking of who recorded the procee	ny the appellant to be includent, I request that the following the including the proceedings of the proceedings of the giving of the giving of the giving of the giving and whether a certification.	ng proceedings in thing you want included for example, the fury instructions],
designa	rea proceeding was pr	eviousiy preparea.)		1 3
			Reporter's Name	. ,
Date	Department	Description	Reporter's Name	Prev. prepared? Yes No
Date (a)			Reporter's Name	Prev. prepared?
(a) (b)			Reporter's Name	Prev. prepared? Yes No
(a) (b) (c)			Reporter's Name	Prev. prepared? Yes No Yes No
(a) (b) (c) (d)			Reporter's Name	Prev. prepared? ☐ Yes ☐ No ☐ Yes ☐ No ☐ Yes ☐ No
(a) (b) (c)			Reporter's Name	Prev. prepared? ☐ Yes ☐ No ☐ Yes ☐ No ☐ Yes ☐ No ☐ Yes ☐ No

Trial Court Case Name:	
(5) a. (continued)	
(2) Copy of reporter's transcript.	
(a) I request a copy of the reporter's transcript. I will pay for thi from the Transcript Reimbursement Fund when I receive the this transcript. I understand that if I do not pay the trial court with the court a waiver of this deposit signed by the court re Transcript Reimbursement Fund application, I will not recei	e court reporter's estimate of the costs of t clerk's office for this transcript or file porter or receive approval of my
 (b) Irequest that the court reporter provide (check one): (i) My copy of the reporter's transcript in paper formation (ii) My copy of the reporter's transcript in computer-received (iii) My copy of the reporter's transcript in paper formation (iii) my copy of the reporter's transcript in paper formation 	eadable format.
OR	
b. Transcript From Official Electronic Recording. The appellant ele electronic recording as the record of the oral proceedings in the trial copy of this transcript. (Check and complete (1) or (2).):	_
(1) I will pay the trial court clerk for this transcript myself when I re the transcript.	eceive the clerk's estimate of the cost of
(2) I am asking that the transcript be provided at no cost to me beca have submitted the following document with this notice designa submit the appropriate document):	
(a) An order granting a waiver of the cost under rules 3.50–3.53	8.
(b) An application for a waiver of court fees and costs under rule Court Fees (form FW-001). The court will review this form waiver.)	
OR	
c. Copy of Official Electronic Recording. The appellant and I have a recording itself as the record of the oral proceedings in the trial cour this recording. (Check and complete (1) or (2).):	
(1) \(\subseteq \) I will pay the trial court clerk for this copy of the recording mys of the costs of this copy.	self when I receive the clerk's estimate
(2) I am asking that the transcript be provided at no cost to me became have submitted the following document with this notice designate submit the appropriate document):	
(a) An order granting a waiver of the cost under rules 3.50–3.58	
(b) An application for a waiver of court fees and costs under rule Court Fees (form FW-001). The court will review this form waiver.)	
Date:	
L	
Type or print your name Signature of	f respondent or attorney

Trial Court Case Number:

Information on Writ Proceedings in Misdemeanor, Infraction, and Limited Civil Cases

GENERAL INFORMATION

1

What does this information sheet cover?

This information sheet tells you about **writ proceedings**—proceedings in which a person is asking for a writ of mandate, prohibition, or review—in misdemeanor, infraction, and limited civil cases, and in certain small claims cases. Please read this information sheet before you fill out *Petition for Writ (Misdemeanor, Infraction, or Limited Civil Case)* (form APP-151). This information sheet does not cover everything you may need to know about writ proceedings. It is only meant to give you a general idea of the writ process. To learn more, you should read rules 8.930–8.936 of the California Rules of Court, which set out the procedures for writ proceedings in the appellate division. You can get these rules at any courthouse or county law library or online at *www.courts.ca.gov/rules*.

This information sheet does NOT provide information about appeals or proceedings for writs of supersedeas or habeas corpus, or for writs in certain small claims cases.

- For information about appeals, please see the box on the right side of this page.
- For information about writs of habeas corpus, please see rules 4.550–4.552 of the California Rules of Court and *Petition for Writ of Habeas Corpus* (form MC-275).
- For information about writs of supersedeas, please see rule 8.824 of the California Rules of Court. This information sheet applies to writs relating to postjudgment enforcement actions of the small claims division. For information about writs relating to other actions by the small claims division, see rules 8.930–8.936 of the California Rules of Court and Petition for Writ (Small Claims) (form SC-300).
- For information about writs relating to actions of the superior court on small claims appeals, see rules 8.485–8.493 of the California Rules of Court.

You can get these rules and forms at any courthouse or county law library or online at www.courts.ca.gov/rules for the rules or www.courts.ca.gov/forms for the forms.

(2)

What is a writ?

A writ is an order from a higher court telling a lower court to do something the law says the lower court must do or not to do something the law says the lower court does not have the power to do. In writ proceedings in the appellate division, the lower court is the superior court that took the action or issued the order being challenged.

For information about appeal procedures, see:

- Information on Appeal Procedures for Misdemeanors (form CR-131-INFO)
- Information on Appeal Procedures for Infractions (form CR-141-INFO)
- Information on Appeal Procedures for Limited Civil Cases (form APP-101-INFO)

You can get these forms at any courthouse or county law library or online at www.courts.ca.gov/forms.

In this information sheet, we call the lower court the "trial court."



Are there different kinds of writs?

Yes. There are three main kinds of writs:

- Writs of mandate (sometimes called "mandamus"), which are orders telling the trial court to do something.
- Writs of prohibition, which are orders telling the trial court not to do something.
- Writs of review (sometimes called "certiorari"), which are orders telling the trial court that the appellate division will review certain kinds of actions already taken by the trial court.

There are laws (statutes) that you should read concerning each type of writ: see California Code of Civil Procedure sections 1084–1097 about writs of mandate, sections 1102–1105 about writs of prohibition, and sections 1067–1077 about writs of review. You can get copies of these statutes at any county law library or online at leginfo.legislature.ca.gov/faces/codes.xhtml.

Information on Writ Proceedings in Misdemeanor, Infraction, and Limited Civil Cases

4

Is a writ proceeding the same as an appeal?

No. In an **appeal**, the appellate division *must* consider the parties' arguments and decide whether the trial court made the legal error claimed by the appealing party and whether the trial court's decision should be overturned based on that error (this is called a "decision on the merits"). In a **writ proceeding**, the appellate division is not required to make a decision on the merits; even if the trial court made a legal error, the appellate division can decide not to consider that error now, but to wait and consider the error as part of any appeal from the final judgment. Most requests for writs are denied without a decision on the merits (this is called a "summary denial"). Because of this, appeals are the ordinary way that decisions made by a trial court are reviewed and writ proceedings are often called proceedings for "extraordinary" relief.

Appeals and writ proceedings are also used to review different kinds of decisions by the trial court. Appeals can be used only to review a trial court's final judgment and a few kinds of orders. Most rulings made by a trial court before it issues its final judgment cannot be appealed right away; they can only be appealed after the trial court case is over, as part of an appeal of the final judgment. Unlike appeals, writ proceedings can be used to ask for review of certain kinds of important rulings made by a trial court before it issues its final judgment.

5

Is a writ proceeding a new trial?

No. A writ proceeding is NOT a new trial. The appellate division will not consider new evidence, such as the testimony of new witnesses. Instead, if it does not summarily deny the request for a writ, the appellate division reviews a record of what happened in the trial court and the trial court's ruling to see if the trial court made the legal error claimed by the person asking for the writ. When it conducts its review, the appellate division presumes that the trial court's ruling is correct; the person who requests the writ must show the appellate division that the trial court made the legal error the person is claiming.



Can a writ be used to address *any* errors made by a trial court?

No.

Writs can only address certain legal errors. Writs can only address the following types of legal errors made by a trial court:

- The trial court has a legal duty to act but:
 - o Refuses to act
 - o Has not done what the law says it must do
 - Has acted in a way the law says it does not have the power to act
- The trial court has performed or says it is going to perform a judicial function (like deciding a person's rights under law in a particular case) in a way that the court does not have the legal power to do.

There must be no other adequate remedy. The trial court's error must also be something that can be fixed only with a writ. The person asking for the writ must show the appellate division that there is no adequate way to address the trial court's error other than with the writ (this is called having "no adequate remedy at law"). As mentioned above, appeals are the ordinary way that trial court decisions are reviewed. If the trial court's ruling can be appealed, the appellate division will generally consider an appeal to be good enough (an "adequate remedy") unless the person asking for the writ can show the appellate division that he or she will be harmed in a way that cannot be fixed by the appeal if the appellate division does not issue the writ (this is called "irreparable" injury or harm).

Statutory writs: There are laws (statutes) that provide that certain kinds of rulings can or must be challenged using a writ proceeding. These are called "statutory writs." Here is a list of some of the most common rulings that a statute says can or must be challenged using a writ:

- A ruling on a motion to disqualify a judge (see California Code of Civil Procedure section 170.3(d))
- Denial of a motion for summary judgment (see California Code of Civil Procedure section 437c(m)(l))
- A ruling on a motion for summary adjudication of issues (see California Code of Civil Procedure section 437c(m)(l))

Information on Writ Proceedings in Misdemeanor, Infraction, and Limited Civil Cases

- Denial of a stay in an unlawful detainer matter (see California Code of Civil Procedure section 1176)
- An order disqualifying the prosecuting attorney (see California Penal Code section 1424)

You can get copies of these statutes at any county law library or online at *leginfo.legislature.ca.gov/faces* /codes.xhtml. You will need to check whether there is a statute providing that the specific ruling you want to challenge can or must be reviewed using a writ proceeding. (Note that just because there is a statute requiring or allowing you to ask for a writ to challenge a ruling does not mean that the court must grant your request; the appellate division can still deny a request for a statutory writ.)

Common law writs: Even if there is not a statute specifically providing for a writ proceeding to challenge a particular ruling, most trial court rulings other than the final judgment can potentially be challenged using a writ proceeding if the trial court made the type of legal error described above and the petitioner has no other adequate remedy at law. These writs are called "common law" writs.

7

Can the appellate division consider a request for a writ in any case?

No. Different courts have the power (called "jurisdiction") to consider requests for writs in different types of cases. The appellate division can only consider requests for writs in limited civil, misdemeanor, and infraction cases, and certain small claims cases. A limited civil case is a civil case in which the amount claimed is \$25,000 or less (see California Code of Civil Procedure sections 85 and 88). Misdemeanor cases are cases in which a person has been charged with or convicted of a crime for which the punishment can include jail time of up to one year but not time in state prison (see California Penal Code sections 17 and 19.2). (If the person was also charged with or convicted of a felony in the same case, it is considered a felony case, not a misdemeanor case.) Infraction cases are cases in which a person has been charged with or convicted of a crime for which the punishment can be a fine, traffic school, or some form of community service but cannot include any time in jail or prison (see California Penal Code sections 17 and 19.8). Examples of infractions include traffic tickets or citations for violations of some

city or county ordinances. (If a person was also charged with or convicted of a misdemeanor in the same case, it is considered a misdemeanor case, not an infraction case.) You can get copies of these statutes at any county law library or online at *leginfo.legislature.ca.gov/faces/codes.xhtml*. The appellate division can consider requests for writs in small claims actions relating to postjudgment enforcement orders.

The appellate division does NOT have jurisdiction to consider requests for writs in either unlimited civil cases (civil cases in which the amount claimed is more than \$25,000) or felony cases (cases in which a person has been charged with or convicted of a crime for which the punishment can include time in state prison). Requests for writs in these cases can be made in the Court of Appeal. The appellate division also does NOT have jurisdiction to consider requests for writs of habeas corpus; requests for these writs can be made in the superior court.

Requests for writs relating to actions of the small claims division *other* than postjudgment enforcement orders are considered by a single judge in the appellate division. (See form SC-300-INFO.) Requests for writs relating to superior court actions in small claims cases on appeal may be made to the Court of Appeal.

8

Who are the parties in a writ proceeding?

If you are asking for the writ, you are called the PETITIONER. You should read "Information for the Petitioner," beginning on page 4.

The court the petitioner is asking to be ordered to do or not to do something is called the RESPONDENT. In appellate division writ proceedings, the trial court is the respondent.

Any other party in the trial court case who would be affected by a ruling regarding the request for a writ is a REAL PARTY IN INTEREST. If you are a real party in interest, you should read "Information for a Real Party in Interest," beginning on page 10.



Do I need a lawyer to represent me in a writ proceeding?

You do not *have* to have a lawyer; you are allowed to represent yourself in a writ proceeding in the appellate division. But writ proceedings can be very complicated



Information on Writ Proceedings in Misdemeanor, Infraction, and Limited Civil Cases

and you will have to follow the same rules that lawyers have to follow. If you have any questions about the writ procedures, you should talk to a lawyer. In limited civil cases and infraction cases, you must hire a lawyer at your own expense if you want one (the court cannot provide one). You can get information about finding a lawyer on the California Courts Online Self-Help Center at www.courts.ca.gov/selfhelp-lowcosthelp.htm.

INFORMATION FOR THE PETITIONER

This part of the information sheet is written for the petitioner—the party asking for the writ. It explains some of the rules and procedures relating to asking for a writ. The information may also be helpful to a real party in interest. There is more information for a real party in interest starting on page 10 of this information sheet.

(10) Who can ask for a writ?

Only a party in the trial court proceeding—the plaintiff or defendant in a civil case or the defendant or prosecuting agency in a misdemeanor or infraction case—can ask for a writ challenging a ruling on a motion to disqualify a judge (see California Code of Civil Procedure section 170.3(d)). Parties are also usually the only ones that ask for writs challenging other kinds of trial court rulings. However, in most cases, a person who was not a party does have the legal right to ask for a writ if that person has a "beneficial interest" in the trial court's ruling. A "beneficial interest" means that the person has a specific right or interest affected by the ruling that goes beyond the general rights or interests the public may have in the ruling.

(11) How do I ask for a writ?

Revised January 1, 2017

To ask for a writ you must serve and file a petition for a writ (see below for an explanation of how to "serve and file" a petition). A petition is a formal request that the appellate division issue a writ. A petition for a writ explains to the appellate division what happened in the trial court, what legal error you (the petitioner) believe the trial court made, why you have no other adequate

remedy at law, and what order you are requesting the appellate division to make.

How do I prepare a writ petition?

If you are represented by a lawyer, your lawyer will prepare your petition for a writ. If you are not represented by a lawyer, you must use *Petition for Writ (Misdemeanor, Infraction, or Limited Civil Case)* (form APP-151) to prepare your petition. You can get form APP-151 at any courthouse or county law library or online at *www.courts.ca.gov/forms*. This form asks you to fill in the information that needs to be in a writ petition.

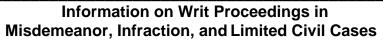
a. Description of your interest in the trial court's ruling

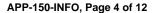
Your petition needs to tell the appellate division why you have a right to ask for a writ in the case. As discussed above, usually only a person who was a party in the trial court case—the plaintiff or defendant in a civil case or the defendant or prosecuting agency in a misdemeanor or infraction case—asks for a writ challenging a ruling in that case. If you were a party in the trial court case, say that in your petition. If you were not a party, you will need to describe what "beneficial interest" you have in the trial court's ruling. A "beneficial interest" means that you have a specific right or interest affected by the ruling that goes beyond the general rights or interests the public may have in the ruling. To show the appellate division that you have a beneficial interest in the ruling you want to challenge, you must describe how the ruling will affect you in a direct and negative way.

b. Description of the legal error you believe the trial court made

Your petition will need to tell the appellate division what legal error you believe the trial court made. Not every mistake a trial court might make can be addressed by a writ. You must show that the trial court made one of the following types of legal errors:

- The trial court has a legal duty to act but:
 - o Refuses to act
 - O Has not done what the law says it must do







Information on Writ Proceedings in Misdemeanor, Infraction, and Limited Civil Cases

- Has acted in a way the law says it does not have the power to act
- The trial court has performed or says it is going to perform a judicial function (like deciding a person's rights under law in a particular case) in a way that the court does not have the legal power to do.

To show the appellate division that the trial court made one of these legal errors, you will need to:

- Show that the trial court has the legal duty or the power to act or not act in a particular way. You will need to tell the appellate division what legal authority—what constitutional provision, statute, rule, or published court decision—establishes the trial court's legal duty or power to act or not act in that way.
- Show the appellate division that the trial court has
 not acted in the way that this legal authority says the
 court is required to act. You will need to tell the
 appellate division exactly where in the record of
 what happened in the trial court it shows that the
 trial court did not act in the way it was required to.

c. Description of why you need the writ

One of the most important parts of your petition is explaining to the appellate division why you need the writ you have requested. Remember, the appellate division does not have to grant your petition just because the trial court made an error. You must convince the appellate division that it is important for it to issue the writ.

Your petition needs to show that a writ is the only way to fix the trial court's error. To convince the court you need the writ, you will need to show the appellate division that you have no way to fix the trial court's error other than through a writ (this is called having "no adequate remedy at law").

This will be hard if the trial court's ruling can be appealed. If the ruling you are challenging can be appealed, either immediately or as part of an appeal of the final judgment in your case, the appellate division will generally consider this appeal to be a good enough way to fix the trial court's ruling (an "adequate remedy"). To be able to explain to the appellate division why you do not have an adequate remedy at law, you will need to find out if the ruling you want to challenge

can be appealed, either immediately or as part of an appeal of the final judgment.

Here are some trial court rulings that can be appealed. There are laws (statutes) that say that certain kinds of trial court rulings ("orders") can be appealed immediately. In limited civil cases, California Code of Civil Procedure section 904.2 lists orders that can be appealed immediately, including orders:

- Changing or refusing to change the place of trial (venue)
- Granting a motion to quash service of summons
- Granting a motion to stay or dismiss the action on the ground of inconvenient forum
- Granting a new trial
- Denying a motion for judgment notwithstanding the verdict
- Granting or dissolving an injunction or refusing to grant or dissolve an injunction
- Appointing a receiver
- Made after final judgment in the case

In misdemeanor and infraction cases, orders made after the final judgment that affect the substantial rights of the defendant can be appealed immediately (California Penal Code section 1466).

In misdemeanor cases, orders granting or denying a motion to suppress evidence can also be appealed immediately (California Penal Code section 1538.5(j)).

You can get copies of these statutes at any county law library or online at *leginfo.legislature.ca.gov/faces* /codes.xhtml. You should also check to see if there are published court decisions that indicate whether you can or must use an appeal or a writ petition to challenge the type of ruling you want to challenge in your case.

If the ruling can be appealed, you will need to show that an appeal will not fix the trial court's error. If the trial court ruling you want to challenge can be appealed, you will need to show the appellate division why that appeal is not good enough to fix the trial court's error. To do that, you will need to show the appellate division how you will be harmed by the trial court's error in a way that cannot be fixed by the appeal if the appellate division does not issue the writ (this is called "irreparable" injury or harm). For example, because of

Information on Writ Proceedings in Misdemeanor, Infraction, and Limited Civil Cases

the time it takes for an appeal, the harm you want to prevent may happen before an appeal can be finished.

d. Description of the order you want the appellate division to make

Your petition needs to describe what you are asking the appellate division to order the trial court to do or not do. Writ petitions usually ask that the trial court be ordered to cancel ("vacate") its ruling, issue a new ruling, or not take any steps to enforce its ruling.

If you want the appellate division to order the trial court not to do anything more until the appellate division decides whether to grant the writ you are requesting, you must ask for a "stay." If you want a stay, you should first ask the trial court for a stay. You should tell the appellate division whether you asked the trial court for a stay. If you did not ask the trial court for a stay, you should tell the appellate division why you did not do this.

If you ask the appellate division for a stay, make sure you also fill out the "Stay requested" box on the first page of the *Petition for Writ (Misdemeanor, Infraction, or Limited Civil Case)* (form APP-151).

e. Verifying the petition

Petitions for writs must be "verified." This means that either the petitioner or the petitioner's attorney must declare under penalty of perjury that the facts stated in the petition are true and correct, must sign the petition, and must indicate the date that the petition was signed. On the last page of the *Petition for Writ (Misdemeanor, Infraction, or Limited Civil Case)* (form APP-151), there is a place for you to verify your petition.

ls there anything else that I need to serve and file with my petition?

Yes. Along with the petition, you must serve and file a record of what happened in the trial court (see below for an explanation of how to serve and file the petition). Since the appellate division judges were not there in the trial court, a record of what happened must be sent to the appellate division for its review. The materials that make up this record are called "supporting documents."

What needs to be in the supporting documents. The supporting documents must include:

Revised January 1, 2017

- A record of what was said in the trial court about the ruling that you are challenging (this is called the "oral proceedings") and
- Copies of certain important documents from the trial court.

Read below for more information about these two parts of the supporting documents.

Record of the oral proceedings. There are several ways a record of what was said in the trial court may be provided to the appellate division:

- A transcript—A transcript is a written record (often called the "verbatim" record) of the oral proceedings in the trial court. If a court reporter was in the trial court and made a record of the oral proceedings, you can have the court reporter prepare a transcript of those oral proceedings, called a "reporter's transcript," for the appellate division. If a reporter was not there, but the oral proceedings were officially recorded on approved electronic recording equipment, you can have a transcript prepared for the appellate division from the official electronic recording of these proceedings. You (the petitioner) must pay for preparing a transcript, unless the court orders otherwise.
- A copy of an electronic recording—If the oral proceedings were officially recorded on approved electronic recording equipment, the court has a local rule for the appellate division permitting this recording to be used as the record of the oral proceedings, and all the parties agree ("stipulate"), a copy of the official electronic recording itself can be used as the record of the oral proceedings instead of a transcript. You (the petitioner) must pay for preparing a copy of the official electronic recording, unless the court orders otherwise.
- A summary—If a transcript or official electronic recording of what was said in the trial court is not available, your petition must include a declaration (a statement signed by the petitioner under penalty of perjury) either:
 - Explaining why the transcript or official electronic recording is not available and providing a fair summary of the proceedings, including the petitioner's arguments and any statement by the court supporting its ruling or



Information on Writ Proceedings in Misdemeanor, Infraction, and Limited Civil Cases

 Stating that the transcript or electronic recording has been ordered, the date it was ordered, and the date it is expected to be filed.

Copies of documents from the trial court. Copies of the following documents from the trial court must also be included in the supporting documents:

- The trial court ruling being challenged in the petition
- All documents and exhibits submitted to the trial court supporting and opposing the petitioner's position
- Any other documents or portions of documents submitted to the trial court that are necessary for a complete understanding of the case and of the ruling being challenged

What if I cannot get copies of the documents from the trial court because of an emergency? Rule 8.931 of the California Rules of Court provides that in extraordinary circumstances the petition may be filed without copies of the documents from the trial court. If the petition is filed without these documents, you must explain in your petition the urgency and the circumstances making the documents available.

Format of the supporting documents. Supporting documents must be put in the format required by rule 8.931 of the California Rules of Court. Among other things, there must be a tab for each document and an index listing the documents that are included. You should carefully read rule 8.931. You can get a copy of rule 8.931 at any courthouse or county law library or online at www.courts.ca.gov/rules.

(14) Is there a deadline to ask for a writ?

Yes. For statutory writs, the statute usually sets the deadline for serving and filing the petition. Here is a list of the deadlines for filing petitions for some of the most common statutory writs (you can get copies of these statutes at any county law library or online at *leginfo.legislature.ca.gov/faces/codes.xhtml*).

Statutory Writ	Filing Deadline
Writ challenging a ruling on a motion to disqualify a judge (see California Code of Civil Procedure section 170.3(d))	10 days after notice to the parties of the decision
Writ challenging the denial of a motion for summary judgment (see California Code of Civil Procedure section 437c(m)(l))	20 days after service of written notice of entry of the order
Writ challenging a ruling on a motion for summary adjudication of issues (see California Code of Civil Procedure section 437c(m)(1))	20 days after service of written notice of entry of the order

For common law writs or statutory writs where the statute does not set a deadline, you should file the petition as soon as possible and not later than 30 days after the court makes the ruling that you are challenging in the petition. While there is no absolute deadline for filing these petitions, writ petitions are usually used when it is urgent that the trial court's error be fixed. Remember, the court is not required to grant your petition even if the trial court made an error. If you delay in filing your petition, it may make the appellate division think that it is not really urgent that the trial court's error be fixed and the appellate division may deny your petition. If there are extraordinary circumstances that delayed the filing of your petition, you should explain these circumstances to the appellate division in your petition.

(15) How do I "serve" my petition?

Rule 8.931(d) requires that the petition and one set of supporting documents be served on any named real party in interest and that just the petition be served on the respondent trial court. "Serving" a petition on a party means that you must:

Have somebody over 18 years old mail, deliver, or electronically send ("serve") the petition to the real party in interest and the respondent court in the way required by law. If the petition is mailed or

Information on Writ Proceedings in Misdemeanor, Infraction, and Limited Civil Cases

APP-150-INFO, Page 7 of 12



Information on Writ Proceedings in Misdemeanor, Infraction, and Limited Civil Cases

personally delivered, it must be by someone who is not a party to the case—so not you.

• Make a record that the petition has been served. This record is called a "proof of service." *Proof of Service (Appellate Division)* (form APP-109) or *Proof of Electronic Service (Appellate Division)* (form APP-109E) can be used to make this record. The proof of service must show who served the petition, who was served with the petition, how the petition was served (by mail, in person, or electronically), and the date the petition was served.

You can get more information about how to serve court documents and proof of service from *What Is Proof of Service?* (form APP-109-INFO) and on the California Courts Online Self-Help Center at www.courts.ca.gov/selfhelp-serving.htm.

(16) How do I file my petition?

To file a petition for a writ in the appellate division, you must bring or mail the original petition, including the supporting documents, and the proof of service to the clerk for the appellate division of the superior court that made the ruling you are challenging. If the superior court has more than one courthouse location, you should call the clerk at the courthouse where the ruling you are challenging was made to ask where to file your petition.

You should make a copy of all the documents you are planning to file for your own records before you file them with the court. It is a good idea to bring or mail an extra copy of the petition to the clerk when you file your original and ask the clerk to stamp this copy to show that the original has been filed.

17) Do I have to pay to file a petition?

There is no fee to file a petition for a writ in a misdemeanor or infraction case, but there is a fee to file a petition for a writ in a limited civil case. You should ask the clerk for the appellate division where you are filing the petition what this fee is. If you cannot afford to pay this filing fee, you can ask the court to waive this fee. To do this, you must fill out a *Request to Waive Court Fees* (form FW-001). You can get form FW-001 at any courthouse or county law library or online at www.courts.ca.gov/forms. You can file this application

either before you file your petition or with your petition. The court will review this application and decide whether to waive the filing fee.

(18) What happens after I file my petition?

Within 10 days after you serve and file your petition, the respondent or any real party in interest can serve and file preliminary opposition to the petition. Within 10 days after an opposition is filed, you may serve and file a reply to that opposition.

The appellate division does not have to wait for an opposition or reply before it can act on a petition for a writ, however. Without waiting, the appellate division can:

- a. Issue a stay
- b. Summarily deny the petition
- c. Issue an alternative writ or order to show cause
- d. Notify the parties that it is considering issuing a preemptory writ in the first instance
- e. Issue a peremptory writ in the first instance if such relief was expressly requested in the petition.

Read below for more information about these options.

a. Stay of trial court proceedings

A stay is an order from the appellate division telling the trial court not to do anything more until the appellate division decides whether to grant your petition. A stay puts the trial court proceedings on temporary hold.

b. Summary denial

A "summary denial" means that the appellate division denies the petition without deciding whether the trial court made the legal error claimed by the petitioner or whether the writ requested by the petitioner should be issued based on that error. Remember, even if the trial court made a legal error, the appellate division can decide not to consider that error now but to wait and consider the error as part of any appeal from the final judgment. No reasons need to be given for a summary denial. Most petitions for writs are denied in this way.

Information on Writ Proceedings in Misdemeanor, Infraction, and Limited Civil Cases

c. Alternative writ or order to show cause

An "alternative writ" is an order telling the trial court either to do what the petitioner has requested in the petition (or some modified form of what the petitioner requested) or to show the appellate division why the trial court should not be ordered to do what the petitioner requested. An "order to show cause" is similar; it is an order telling the trial court to show the appellate division why the trial court should not be ordered to do what the petitioner requested in the petition (or some modified form of what the petitioner requested). The appellate division will issue an alternative writ or an order to show cause only if the petitioner has shown that he or she has no adequate remedy at law and the appellate division has decided that the petitioner may have shown that the trial court made a legal error that needs to be fixed.

If the appellate division issues an alternative writ and the trial court does what the petitioner requested (or a modified form of what the petitioner requested as ordered by the appellate division), then no further action by the appellate division is needed and the appellate division may dismiss the petition.

If the trial court does not comply with an alternative writ, however, or if the appellate division issues an order to show cause, then the respondent court or a real party in interest can file a response to the appellate division's order (called a "return") that explains why the trial court should not be ordered to do what the petitioner requested. The return must be served and filed within the time specified by the appellate division or, if no time is specified, within 30 days from the date the alternative writ or order to show cause was issued. The petitioner will then have an opportunity to serve and file a reply within 15 days after the return is filed. The appellate division may set the matter for oral argument. When all the papers have been served and filed (or the time to serve and file them has passed) and oral argument is completed, the appellate division will decide the case.

d. Peremptory writ in the first instance

A "peremptory writ in the first instance" is an order telling the trial court to do what the petitioner has requested (or some modified form of what the petitioner requested) that is issued without the appellate division first issuing an alternative writ or order to show cause. It is very rare for the appellate division to issue a peremptory writ in the first instance, and it will not do so

unless the respondent and real parties in interest have received notice that the court might do so, either through the petitioner expressly asking for such relief in the petition, or by the court first notifying the parties and giving the respondent court and any real party in interest a chance to file an opposition.

The respondent court or a real party in interest can file a response to the appellate division's notice (called an "opposition") that explains why the trial court should not be ordered to do what the petitioner has requested. The opposition must be served and filed within the time specified by the appellate division or, if no time is specified, within 30 days from the date the notice was issued. The petitioner will then have a chance to serve and file a reply within 15 days after the opposition is filed. The appellate division may then set the matter for oral argument. When all the papers have been served and filed (or the time to serve and file them has passed) and oral argument is completed, the appellate division will decide the case.

(19) What should I do if the court denies my petition?

If the court denies your petition, it may be helpful to talk to a lawyer. In a limited civil or infraction case, you must hire a lawyer at your own expense if you want one (the court cannot provide one). You can get information about finding an attorney on the California Courts Online Self-Help Center at www.courts.ca.gov/selfhelp-lowcosthelp.htm.

INFORMATION FOR A REAL PARTY IN INTEREST

This part of the information sheet is written for a real party in interest—a party from the trial court case other than the petitioner who will be affected by a ruling on a petition for a writ. It explains some of the rules and procedures relating to responding to a petition for a writ. The information may also be helpful to the petitioner.



Information on Writ Proceedings in Misdemeanor, Infraction, and Limited Civil Cases



I have received a copy of a petition for a writ in a case in which I am a party. Do I need to do anything?

You do not *have* to do anything. The California Rules of Court give you the right to file a preliminary opposition to a petition for a writ within 10 days after the petition is served and filed, but you are not required to do this. The appellate division can take certain actions without waiting for any opposition, including:

- Summarily denying the petition
- Issuing an alternative writ or order to show cause
- Notifying the parties that it is considering issuing a peremptory writ in the first instance
- Issuing a peremptory writ in the first instance if such relief was expressly requested in the petition.

Read the response to question (18) for more information about these options.

Most petitions for writs are summarily denied, often within a few days after they are filed. If you have not already received something from the appellate division saying what action it is taking on the petition, it is a good idea to call the appellate division to see if the petition has been denied before you decide whether and how to respond.

This would be a good time to talk to a lawyer. You do not *have* to have a lawyer; you are allowed to represent yourself in a writ proceeding in the appellate division. But writ proceedings can be very complicated and you will have to follow the same rules that lawyers have to follow. If you have any questions about writ proceedings or about whether and how you should respond to a writ petition, you should talk to a lawyer. In a limited civil case or infraction case, you must hire a lawyer at your own expense if you want one (the court cannot provide one). You can get information about finding an attorney on the California Courts Online Self-Help Center at *www.courts.ca.gov/selfhelp-lowcosthelp.htm*.

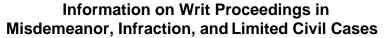
If the petition has not already been summarily denied, you may, but are not required to, serve and file a preliminary opposition to the petition within 10 days after the petition was served and filed. In general, it is a good idea to consider filing a preliminary opposition if the petition misstates the facts or if you think the petition shows that the trial court made a legal error that may

need to be fixed. However, the appellate division will seldom grant a writ without first issuing an alternative writ, an order to show cause, or a notice that it is considering issuing a peremptory writ. In all these circumstances, you will get notice from the court and have a chance to file a response. Note that the appellate division may issue a peremptory writ without notice if the petitioner expressly asked the court, in the petition, to issue a peremptory writ in the first instance. If the petitioner did that, you may want to consider whether to file a preliminary opposition, to explain why you believe the small claims court made no legal error and why the petitioner is not entitled to a writ.

If you decide to file a preliminary opposition, you must serve that preliminary opposition on all the other parties to the writ proceeding. "Serving and filing" an opposition means that you must:

- Have somebody over 18 years old mail, deliver, or electronically send ("serve") the preliminary opposition to the other parties in the way required by law. If the preliminary opposition is mailed or personally delivered, it must be by someone who is not a party to the case—so not you.
- Make a record that the preliminary opposition has been served. This record is called a "proof of service." *Proof of Service (Appellate Division)* (form APP-109) or *Proof of Electronic Service* (*Appellate Division*) (form APP-109E) can be used to make this record. The proof of service must show who served the preliminary opposition, who was served with the preliminary opposition, how the preliminary opposition was served (by mail, in person, or electronically), and the date the preliminary opposition was served.
- File the original preliminary opposition and the proof of service with the appellate division. You should make a copy of the preliminary opposition for your own records before you file it with the court. It is a good idea to bring or mail an extra copy of the preliminary opposition to the clerk when you file your original and ask the clerk to stamp this copy to show that the original has been filed.

You can get more information about how to serve court documents and proof of service from *What Is Proof of Service?* (form APP-109-INFO) and on the California





Revised January 1, 2017

Information on Writ Proceedings in Misdemeanor, Infraction, and Limited Civil Cases

Courts Online Self-Help Center at www.courts.ca.gov/selfhelp-serving.htm.



I have received a copy of an alternative writ or an order to show cause issued by the appellate division. Do I need to do anything?

Yes. Unless the trial court has already done what the alternative writ told it to do, you should serve and file a response called a "return."

As explained above, the appellate division will issue an alternative writ or an order to show cause if the appellate division has decided that the petitioner may have shown that the trial court made a legal error that needs to be fixed. An "alternative writ" is an order telling the trial court either to do what the petitioner has requested in the petition (or some modified form of what the petitioner requested) or to show the appellate division why the trial court should not be ordered to do what the petitioner requested. An "order to show cause" is similar; it is an order telling the trial court to show the appellate division why the trial court should not be ordered to do what the petitioner requested in the petition (or some modified form of what the petitioner requested).

If the appellate division issues an alternative writ and the trial court does what the petitioner requested (or a modified form of what the petitioner requested as ordered by the appellate division), then no further action by the appellate division is needed and the appellate division may dismiss the petition. If the trial court does not comply with an alternative writ, however, or if the appellate division issues an order to show cause, then the respondent court or the real party in interest may serve and file a response to the appellate division's order, called a "return."

A return is your argument to the appellate division about why the trial court should not be ordered to do what the petitioner has requested. If you are represented by a lawyer in the writ proceeding, your lawyer will prepare your return. If you are not represented by a lawyer, you will need to prepare your own return. A return is usually a legal response called an "answer." An answer is used to admit or deny the facts alleged in the petition, to add to or correct the facts, and to explain any legal defenses to the legal arguments made by the petitioner. You

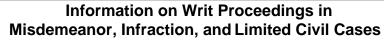
should read California Code of Civil Procedure sections 430.10–430.80 for more information about answers. You can get copies of these statutes at any county law library or online at *leginfo.legislature.ca.gov/faces/codes.xhtml*. A return can also include additional supporting documents not already filed by the petitioner.

If you do not file a return when the appellate division issues an alternative writ or order to show cause, it does not mean that the appellate division is required to issue the writ requested by the petitioner. However, the appellate division will treat the facts stated by the petitioner in the petition as true, which makes it more likely the appellate division will issue the requested writ.

Unless the appellate division sets a different filing deadline in its alternative writ or order to show cause, you must serve and file your return within 30 days after the appellate division issues the alternative writ or order to show cause. The return must be served on all the other parties to the writ proceeding. "Serving and filing" the return means that you must:

- Have somebody over 18 years old mail, deliver, or electronically send ("serve") the return to the other parties in the way required by law. If the return is mailed or personally delivered, it must be by someone who is not a party to the case—so not you.
- Make a record that the return has been served. This record is called a "proof of service." *Proof of Service* (*Appellate Division*) (form APP-109) or *Proof of Electronic Service* (*Appellate Division*) (form APP-109E) can be used to make this record. The proof of service must show who served the return, who was served with the return, how the return was served (by mail, in person, or electronically), and the date the return was served.
- File the original return and the proof of service with the appellate division. You should make a copy of the return you are planning to file for your own records before you file it with the court. It is a good idea to bring or mail an extra copy of the return to the clerk when you file your original and ask the clerk to stamp this copy to show that the original has been filed.

You can get more information about how to serve court documents and proof of service from *What Is Proof of Service?* (form APP-109-INFO) and on the California



Information on Writ Proceedings in Misdemeanor, Infraction, and Limited Civil Cases

Courts Online Self-Help Center at www.courts.ca.gov/selfhelp-serving.htm.



I have received a copy of a notice from the appellate division indicating it is considering issuing a peremptory writ in the first instance. Do I need to do anything?

Yes. You should serve and file a response called an "opposition."

As explained in the answer to question 18, a "peremptory writ in the first instance" is an order telling the trial court to do what the petitioner has requested (or some form of what the petitioner requested as ordered by the appellate division) that is issued without the appellate division first issuing an alternative writ or order to show cause. The appellate division will not issue a peremptory writ in the first instance without first giving the parties notice and a chance to file an opposition. However, when the appellate division issues such a notice, it means that the appellate division is strongly considering granting the writ requested by the petitioner.

An opposition is your argument to the appellate division about why the trial court should not be ordered to do what the petitioner has requested. If you are represented by a lawyer in the writ proceeding, your lawyer will prepare your opposition. If you are not represented by a lawyer, you will need to prepare your own opposition. Like a return discussed above, an opposition is usually a legal response called an "answer." An answer is used to admit or deny the facts alleged in the petition, to add to or correct the facts, and to explain any legal defenses to the legal arguments made by the petitioner. You should read California Code of Civil Procedure sections 430.10–430.80 for more information about answers. You can get copies of these statutes at any county law library or online at *leginfo.legislature.ca.gov/faces/codes.xhtml*.

Unless the appellate division sets a different deadline in its notice that it is considering issuing a peremptory writ, you must serve and file your opposition within 30 days after the appellate division issues the notice. The opposition must be served on all the other parties to the writ proceeding. "Serving and filing" the opposition means that you must:

• Have somebody over 18 years old mail, deliver, or electronically send ("serve") the opposition to the

- other parties in the way required by law. If the opposition is mailed or personally delivered, it must be by someone who is not a party to the case—so not you.
- Make a record that the opposition has been served. This record is called a "proof of service." *Proof of Service (Appellate Division)* (form APP-109) or *Proof of Electronic Service (Appellate Division)* (form APP-109E) can be used to make this record. The proof of service must show who served the opposition, who was served with the opposition, how the opposition was served (by mail, in person, or electronically), and the date the opposition was served.
- File the original opposition and the proof of service with the appellate division. You should make a copy of the opposition you are planning to file for your own records before you file it with the court. It is a good idea to bring or mail an extra copy of the opposition to the clerk when you file your original, and ask the clerk to stamp this copy to show that the original has been filed.

You can get more information about how to serve court documents and proof of service from *What Is Proof of Service?* (form APP-109-INFO) and on the California Courts Online Self-Help Center at www.courts.ca.gov/selfhelp-serving.htm.



What happens after I serve and file my return or opposition?

After you file a return or opposition, the petitioner has 15 days to serve and file a reply. The appellate division may also set the matter for oral argument. When all the papers have been filed (or the time to file them has passed) and oral argument is completed, the appellate division will decide the case.

_			
Λ	D	$D_{-}1$	51
А			ЭΙ

Petition for Writ (Misdemeanor, Infraction, or Limited Civil Case)

	Petitioner
	(fill in the name of the person asking for the writ)
	v.
Superior Cou	ırt of California, County of
	Respondent
(fill in t	Respondent he name of the court whose action or ruling you are challenging)
(fill in t	•
(fill in t	•
(fill in t	•

lerk will fill in the number below:	

☐ Stay requested

(see item (12) c. on page 6)

Instructions

- This form is only for requesting a **writ** in a misdemeanor, infraction, or limited civil case, or a writ challenging a postjudgment enforcement order in a small claims case (see below*).
- Do *not* use this form for other writs and for appeals. You can get forms to use for those at any courthouse or county law library or online at *www.courts.ca.gov/forms*.
- Before you fill out this form, read *Information on Writ Proceedings in Misdemeanor, Infraction, and Limited Civil Cases* (form APP-150-INFO) to know your rights and responsibilities. You can get form APP-150-INFO at any courthouse or county law library or online at www.courts.ca.gov/forms.
- Unless a special statute sets an earlier deadline, you should file this form no later than **30 days** after the date the trial court took the action or issued the ruling you are challenging in this petition (see form APP-150-INFO, page 7, for more information about the deadline for filing a writ petition). It is your responsibility to find out if a special statute sets an earlier deadline. If your petition is filed late, the appellate division may deny it.
- Fill out this form and make a copy of the completed form for your records and for the respondent (the trial court whose action or ruling you are challenging) and each of the real parties in interest (the other party or parties in the trial court case).
- Serve a copy of the completed form on the respondent and on each real party in interest and keep proof of this service. *Proof of Service (Appellate Division)* (form APP-109) or *Proof of Electronic Service (Appellate Division)* (form APP-109E) can be used to make this record. You can get information about how to serve court papers and proof of service from *What Is Proof of Service?* (form APP-109-INFO) and on the California Courts Online Self-Help Center at www.courts.ca.gov/selfhelp-serving.htm.
- Take or mail the completed form and your proof of service on the respondent and each real party in interest to the clerk's office for the appellate division of the superior court that took the action or issued the ruling you are challenging.
- * Small Claims cases. If you are a party in a small claims case, this form is only to be used for requesting a writ relating to a postjudgment enforcement order of a small claims division. For writs relating to other acts of a small claims division, the form to use is the *Petition for Writ (Small Claims)* (form SC-300). See also Cal. Rules of Court, rules 8.970–8.977. For writs relating to acts of a superior court in a small claims appeal, see Cal. Rules of Court, rules 8.485–8.493.

Appellate Di	vision
Case Name	

Appellate Division Case Number:

State

State

State Zip

(1) Your Information	1	Your	Information
----------------------	----------	------	-------------

a. Petitioner (the party who is asking for the	e writ):
--	----------

Name:
Street address:
Street

City

Mailing address (if different): _______Street

Phone: E-mail:

b. Petitioner's lawyer (skip this if the petitioner does not have a lawyer for this petition):

Name: ______Street address:

Street

Mailing address (if different): Street

Phone: E-mail:

Fax:

The Trial Court Action or Ruling You Are Challenging

2 I am/My client is filing this petition to challenge an action taken or ruling made by the trial court in the following case:

State Bar number:

- a. Case name (fill in the trial court case name):
- b. Case number (fill in the trial court case number):
- The trial court action or ruling I am/my client is challenging is (describe the action taken or ruling made by the trial court):

- The trial court took this action or made this ruling on the following date (fill in the date):
- 5 If you are filing this petition more than 30 days after the date that you listed in 4, explain the extraordinary circumstances that caused the delay in filing this petition:

	ellate Division Name:	Appellate Division Case Number:	
6	The Parties in the Trial Court Case I/My client (check and fill in a or b): a. □ was a party in the case identified in ②. b. □ was not a party in the case identified in ② but will be direct by the action taken or ruling made by the trial court (describen negatively affected by the trial court's action or ruling):		
7	The other party or parties in the case identified in 2 was/were (<i>fill</i>	in the names of the parties):	
8	Appeals or Other Petitions for Writs in This Case Did you or anyone else file an appeal about the same trial court action (Check and fill in a or b): a. \(\subseteq \) No b. \(\subseteq \) Yes (fill in the appellate division case number of the appeals)		
9	Have you filed a previous petition for a writ challenging this trial coa. No b. Yes (Please provide the following information about this provide the following information about this provide the petition): (2) Date petition filed (fill in the date you filed this petition): (3) Case number (fill in the case number of the petition): If you/your client filed more than one previous petition, attach an additional petition. At the top of each page, write "APP-151, items	revious petition). nother page providing this information for each	
10	Reasons for This Petition The trial court made the following legal error or errors when it took (check and fill in at least one): a. The trial court has not done or has refused to do something to the court was a says the trial court must be says to the says the trial court must be says the trial court must be says the trial court must be says to the says the trial court must be says to the says	that the law says it <i>must</i> do.	

U)		and fill in at least one):
	a. 🗌	The trial court has not done or has refused to do something that the law says it must do.
	(1)	Describe what you believe the law says the trial court must do:
	(2)	Identify the law (the section of the Constitution or statute, published court decision, or other legal authority) that says the trial court must do this:

Appellate	Division
Case Nam	e:

٩p	pellate	Division	Case	Number:
'n	ponato	D. 1 101011	- u	I TUILIDOI .

Identify where in the supporting documents (the record of what was said in the trial court and the documents from the trial court) it shows that the court did not do or refused to do this: Check here if you need more space to describe the reason for your petition and attach a separate page or pages describing it. At the top of each page, write "APP-151, item 10a." The trial court has done something that the law says the court cannot or must not do. Describe what the trial court did: Identify where in the supporting documents (the record of what was said in the trial court and the documents from the trial court) it shows that the court did this: Identify the law (the section of the Constitution or statute, published court decision, or other legal authority) that says the trial court cannot or must not do this:
or pages describing it. At the top of each page, write "APP-151, item 10a." The trial court has done something that the law says the court cannot or must not do. Describe what the trial court did: Identify where in the supporting documents (the record of what was said in the trial court and the documents from the trial court) it shows that the court did this: Identify the law (the section of the Constitution or statute, published court decision, or other legal
The trial court has done something that the law says the court cannot or must not do. Describe what the trial court did: Identify where in the supporting documents (the record of what was said in the trial court and the documents from the trial court) it shows that the court did this: Identify the law (the section of the Constitution or statute, published court decision, or other legal
Describe what the trial court did: Identify where in the supporting documents (the record of what was said in the trial court and the documents from the trial court) it shows that the court did this: Identify the law (the section of the Constitution or statute, published court decision, or other legal
Identify the law (the section of the Constitution or statute, published court decision, or other legal
Identify the law (the section of the Constitution or statute, published court decision, or other legal
☐ Check here if you need more space to describe the reason for your petition and attach a separate poor pages describing it. At the top of each page, write "APP-151, item 10b."
The trial court has performed or said it is going to perform a judicial function (like deciding a person's rights under law in a particular situation) in a way the court does not have the legal power to do.
Describe what the trial court did or said it is going to do:
L

Appellate Division Case Name:	Appellate Division Case Number:
(10) (continued)	

10)	(co	ntın	ued)				
		(3)	Identify the law (the section of the Constitution or statute, published court decision, or other legal authority) that says the trial court does not have the power to do this:				
			Check here if you need more space to describe this reason for your petition and attach a separate page or pages describing it. At the top of each page, write "APP-151, item 10c."				
			☐ Check here if there are more reasons for this petition and attach an additional page or pages describing these reasons. At the top of each page, write "APP-151, item 10d."				
11)		_	etition will be granted only if there is no other adequate way to address the trial court's action or ruling other issuing the requested writ.				
		-	lain why there is no way other than through this petition for a writ—through an appeal, for example—for r arguments to be adequately presented to the appellate division:				
	b.	_	plain how you/your client will be irreparably harmed if the appellate division does not issue the writ you are uesting:				
	0-		. Van Ana Aalden (ka Annallata Disdalan ta Mala				
12		Order You Are Asking the Appellate Division to Make I request that this court (check and fill in all that apply):					
·•	a.		order the trial court to do the following (describe what, if anything, you want the trial court to be ordered to do):				
	b.		order the trial court not to do the following (describe what, if anything, you want the trial court to be ordered NOT to do):				

	ellate D Name		n 	Appellate Division Case Number:
12	(cont	nued)	
	c	to		rther action in this case until this court decides whether action that the trial court not take any further action (rm):
		_		
	I/I	My cl	ient:	
	(1) 🗆	asked the trial court to stay these proceedings, bu supporting documents a copy of the trial court's of	t the trial court denied this request (include in your order denying your request for a stay).
	(2) 🗆	did not ask the trial court to stay these proceeding did not ask the trial court to stay these proceeding	gs for the following reasons (describe below why you gs):
	d	tak	te other action (describe):	
	e	gra	ant any additional relief that the appellate division	danidas in fair and ammuniate

	Is a record of what was said in the trial court about the action or ruling you are challenging attached as required by
\bigcirc	rule 8.931(b)(1)(D) of the California Rules of Court?

a. \square Yes, a transcript or an official electronic recording of what was said in the trial court is attached.

b. \(\subseteq \) No, a transcript or official electronic recording is not attached, but I have attached a declaration (a statement signed under penalty of perjury) (Check (1) or (2):

(1) stating the transcript or electronic recording has been ordered, the date it was ordered, and the date it is expected to be filed.

(2) a explaining why the transcript or official electronic recording is not available and providing a fair summary of what was said in the trial court, including the petitioner's arguments and any statement by the trial court supporting its ruling.

Appellate Division Case Name:	Appellate Division Case Number:
 Are the following documents attached as required by rule 8.931(b)(1)(A)–(C) The trial court ruling being challenged in this petition All documents and exhibits submitted to the trial court supporting and opposition. Any other documents or portions of documents submitted to the trial court understanding of the case and the ruling being challenged? (Check a or b) a. Yes, these documents are attached. b. No, these documents are not attached for the following reasons (explanatached and give a fair summary of the substance of these document extraordinary circumstances, the petition may be filed without these dexplain the urgency and the circumstances making the documents under the supposition. 	posing the petitioner's position It that are necessary for a complete It is: It is a complete It i
Verification I declare under penalty of perjury under the laws of the State of California that the	foregoing is true and correct.
Date:	

Type or print your name

Signature of petitioner or attorney

COURT OF APPEAL APPELLATE DISTRICT, DIVISION	COURT OF APPEAL CASE NUMBER:
ATTORNEY OR PARTY WITHOUT ATTORNEY: STATE BAR NO.: NAME: FIRM NAME:	SUPERIOR COURT CASE NUMBER:
STREET ADDRESS: CITY: STATE: ZIP CODE: TELEPHONE NO.: E-MAIL ADDRESS: ATTORNEY FOR (name):	
APPELLANT: RESPONDENT:	
APPLICATION FOR EXTENSION OF TIME TO FILE BRIEF (CRIMINAL CASE)	
I (name):	8.216)
appellant's reply brief (ARB) now due on (date): be extended to (date): 2. I have have not received a rule 8.360(c)(5) notice.	
3. I have received no previous extensions to file this brief. the following previous extensions: (number of extensions): extensions from the court totaling (total number)	
Did the court mark any previous extension "no further?" Yes 4. The last brief filed by any party was: AOB RB RB and AOB filed on (date):	No ARB and RB
5. The record in this case is: Volumes (#) Pages (#) Date filed Clerk's Transcript: Reporter's Transcript: Augmentation/Other:	
6. Defendant was convicted of (specify):	
7. The conviction is based on a <i>(check one):</i> jury verdict plea of guilty or no contest	

Page 1 of 2

Date:

(SIGNATURE OF PRESIDING JUSTICE)

	CR-120
ATTORNEY OR PARTY WITHOUT ATTORNEY: STATE BAR NO.:	FOR COURT USE ONLY
NAME:	
FIRM NAME: STREET ADDRESS:	
CITY: STATE: ZIP CODE:	
TELEPHONE NO.: FAX NO.:	
E-MAIL ADDRESS:	
ATTORNEY FOR (name):	
SUPERIOR COURT OF CALIFORNIA, COUNTY OF	=
PEOPLE OF THE STATE OF CALIFORNIA	_
VS.	
Defendant:	
Date of birth:	
Cal. Dept. of Corrections and Rehabilitation No. (if any):	-
NOTICE OF APPEAL—FELONY (DEFENDANT) (Pen. Code, §§ 1237, 1237.5, 1538.5(m); Cal. Rules of Court, rule 8.304)	CASE NUMBER:
NOTICE	
 You must file this form in the SUPERIOR COURT WITHIN 60 DAYS after the coorder you are appealing. 	ourt rendered the judgment or made the
IMPORTANT: If your appeal challenges the validity of a guilty plea, a no-contest p you must also complete the Request for Certificate of Probable Cause on page 2 or	
 Defendant appeals from a judgment rendered or an order made by the superior court NAME of defendant: 	
DATE of the order or judgment:	
2. Complete either item a. or item b. Do not complete both.	
a. If this appeal is after entry of a plea of guilty or no contest or an admission of a pr	obation violation, check all that apply:
(1) This appeal is based on the sentence or other matters occurring after t plea. (Cal. Rules of Court, rule 8.304(b).)	he plea that do not affect the validity of the
(2) This appeal is based on the denial of a motion to suppress evidence un	nder Penal Code section 1538.5.
(3) This appeal challenges the validity of the plea or admission. (You mus Probable Cause on page 2 of this form and submit it to the court for its	
(4) Other basis for this appeal (you must complete the Request for Certific and submit it to the court for its signature) (specify):	cate of Probable Cause on page 2 of this form
 b. For all other appeals, check one: (1) This appeal is after a jury or court trial. (Pen. Code, § 1237(a).) (2) This appeal is after a contested violation of probation. (Pen. Code, § 1: (3) Other (specify): 	237(b).)
3. Defendant requests that the court appoint an attorney for this appeal. Defendant represented by an appointed attorney in the superior court.	nt was was not
4. Defendant's mailing address is: same as in attorney box above.as follows:	
Date:	
_	
(TYPE OR PRINT NAME) (S	IGNATURE OF DEFENDANT OR ATTORNEY) Page 1 of 2

PEOPLE OF THE STATE OF CALIFORNIA vs.	1	
	CASE NUMBER:	
fendant:		
REQUEST FOR CERTIFICATE OF PR	OBABLE CAUSE	
equest a certificate of probable cause. The reasonable constitutional, jurisdict a, no-contest plea, or probation violation admission proceeding are (specify).		ality of the guilty
s, no contest plac, or probation violation duminosism processing are (opcomy).	•	

I declare under penalty of perjury under the laws of the State of California that the foregoing is true and correct.

Date:	
(TYPE OR PRINT NAME)	(SIGNATURE OF DEFENDANT OR ATTORNEY)
COURT ORDER	₹
This Request for Certificate of Probable Cause is (check one): gr	anted denied.
Date:	JUDGE

CR-120 [Rev. January 1, 2017]

CR-132

Notice of Appeal (Misdemeanor)

Instructions

- This form is only for appealing in a **misdemeanor case.** You can get other forms for appealing in a civil or infraction case at any courthouse or county law library or online at www.courts.ca.gov/forms.
- Before you fill out this form, read *Information on Appeal Procedures for* Misdemeanors (form CR-131-INFO) to know your rights and responsibilities. You can get form CR-131-INFO at any courthouse or county law library or online at www.courts.ca.gov/forms.
- You must file this form no later than 30 days after the trial court issued the judgment or order you are appealing (see rule 8.853(b) of the California Rules of Court for very limited exceptions). If your notice of appeal is late, the court will not take your appeal.
- Fill out this form and make a copy of the completed form for your records.
- Take or mail the completed form to the clerk's office for the same trial court that issued the judgment or order you are appealing. It is a good idea to take or mail an extra copy to the clerk and ask the clerk to stamp it to show that the original has been filed.

Clerk stamps date here when form is filed.

You fill in the name and street address of the court that issued the judgment or order you are appealing:

Superior Court of California, County of

You fill in the number and name of the trial court case in which you are appealing the judgment or order:

Trial Court Case Number: Trial Court Case Name:

You fill in the appellate division case number (if you know it):

State

State

Zip

Appellate Division Case Number:

Your Information

a. Name of Appellant (the party who is filing this appeal):

Name: Street address:

Street Mailing address (if different):

Street

Phone:

b. Appellant's lawyer (skip this if the appellant is filling out this form):

The lawyer filling out this form is (check (1) or (2)):

(1) was the appellant's lawyer in the trial court. (2) is the appellant's lawyer for this appeal.

Name: _____ State Bar number: _____ Street address: Street

Mailing address (if different): Street

E-mail:

Phone: E-mail:

Trial	Court Case Name:
2	Judgment or Order You Are Appealing I am/My client is appealing (check one): a. ☐ The final judgment of conviction in this case (Penal Code section 1466(b)(1)). ☐ I am/My client is contesting only the conditions of the probation. b. ☐ The following order made after the judgment in this case that affects an important right of mine/my client (for example, an order after a probation violation) (Penal Code section 1466(b)(1)). ☐ An order modifying the conditions of probation. ☐ Other(describe the action you are appealing and give the date the trial court took the action):
	 c. The trial court has not yet issued a final judgment in this case. I am appealing before final judgment an order that denied a motion to suppress evidence in this case (Penal Code section 1538.5(j)). d. Other action (describe the action you are appealing and give the date the trial court took the action):
3	Record on Appeal See form CR-131-INFO for information about the record on appeal.) a. I have attached a completed Notice Regarding Record on Appeal (Misdemeanor) (form CR-134). b. I have not attached a Notice Regarding Record on Appeal (Misdemeanor) (form CR-134). I understand that I must file this notice in the trial court within either: (1) 20 days after I file this notice of appeal; or, if it is later, (2) 10 days after the court appoints a lawyer for me (if I file a request for a court-appointed lawyer within 20 days after I file my notice of appeal). I also understand that if I do not file the notice on time, the court will not be able to consider what was said in the trial court in deciding whether an error was made in he trial court proceedings.
4	Court-Appointed Lawyer
	a. I/My client was was not represented by the public defender or another court-appointed lawyer in the trial court.
	b. I am/My client is (<i>check</i> (1) <i>or</i> (2)):
	(1) asking the court to appoint a lawyer to represent me/my client in this appeal. I have completed <i>Request</i> for Court-Appointed Lawyer in Misdemeanor Appeal (form CR-133) and attached it to this notice of appeal.
	(2) not asking the court to appoint a lawyer to represent me/my client in this appeal.
form in ye	IINDER—Except in the very limited circumstances listed in rule 8.853, you must file this no later than 30 days after the trial court issued the judgment or order you are appealing our case. If your notice of appeal is late, the court will not take your appeal.
2410.	
Type	or print your name Signature of appellant or attorney

Trial Court Case Number:

CR-133

Request for Court-Appointed **Lawyer in Misdemeanor Appeal**

Instructions

- This form is only for requesting that the court appoint a lawyer to represent a person appealing in a **misdemeanor** case.
- Before you fill out this form, read *Information on Appeal Procedures for* Misdemeanors (form CR-131-INFO) to know your rights and responsibilities. You can get form CR-131-INFO at any courthouse or county law library or online at www.courts.ca.gov/forms.
- The court is required to appoint a lawyer to represent you on appeal only if you cannot afford to hire a lawyer and
 - (1) your punishment includes going to jail or paying a fine of more than \$500 (including penalty and other assessments), or
 - (2) you are likely to suffer other significant harm as a result of being convicted.
- This form can be filed at the same time as your notice of appeal.
- Fill out this form and make a copy of the completed form for your records.
- Take or mail the completed form to the clerk's office for the same trial court where you filed your notice of appeal. It is a good idea to take or mail an extra copy to the clerk and ask the clerk to stamp it to show that the original has been filed.

Clerk stamps date here when form is filed.

You fill in the name and street address of the court that issued the judgment or order you are appealing:

Superior Court of California, County of

You fill in the number and name of the trial court case in which you are appealing the judgment or

Trial Court Case Number:

Trial Court Case Name:

You fill in the appellate division case number (if you know it):

Appellate Division Case Number:

Your Information

a. Name of A	ppellant (the party who is filing this appe	eal):		
Name:				
Street addr	ress:			
	Street	City	State Zip	
Mailing ad	dress (if different):			
	Street	City	State Zip	
Phone:	E-mail:			
	s lawyer (skip this if the appellant is fillin		umber:	
Street addr				
	Street	City	State Zip	
Mailing ad	dress (if different):			
	Street	City	State Zip	
Phone:	E-mail:			
Fax:				



Trial	Court C	Case Name:			
Info	rmati	on About Your Ca	se		
2	Were		presented by the public	defender or another co	ourt-appointed lawyer in the trial court
	a. \Box	Yes	,		
	ь. 🗆	No (Complete and atta Reimbursement and R	Record on Appeal at Pu a lawyer. You can get f	iblic Expense (form Mo	ibility for Appointment of Counsel and C-210) showing that you/your client ourthouse or county law library or online
3		ibe the punishment the nation):	trial court gave you/yo	our client in this case (a	check all that apply and fill in any requirea
	a. 🗌	Jail time			
	b. 🗌	A fine (including pena	alty and other assessme	ents) (fill in the amoun	t of the fine): \$
	c. 🗌	Restitution (fill in the	amount of the restitut	ion): \$	
	d. 🗌	Probation (fill in the a	amount of time on prob	pation):	
	e. 🗌	Other punishment(des	scribe any other punish	nment that the trial cou	urt gave you/your client in this case):
4	Descri	ibe any significant harn	n that you are/your cli	ent is likely to suffer bo	ecause of this conviction:
find proc of th are	s that ceedin ne cos at that	you are able to pay gs, the court may al t of any attorney ap time able to pay, th	all or part of the co lso determine after pointed to represe ne court will order y	est of that counsel, a hearing whether nt you in this appearou to pay all or par	in the trial court and the trial court at the conclusion of the you are able to pay all or a portion al. If the court determines that you of such cost. Such orders will will be subject to enforcement.
Date					
Daic	•			100	
		<i>T</i> .		<u>)</u>	
		Type or print nan	me	S	Signature of appellant or attorney

Trial Court Case Number:

CR-134

Notice Regarding Record on Appeal (Misdemeanor)

Instructions

- This form is only for giving the court notice about the record on appeal in a misdemeanor case.
- Before you fill out this form, read *Information on Appeal Procedures for* Misdemeanors (form CR-131-INFO) to know your rights and responsibilities. You can get form CR-131-INFO at any courthouse or county law library or online at www.courts.ca.gov/forms.
- This form can be filed with your notice of appeal. If it is not filed with your notice of appeal, this form must be filed within either:
 - (1) 20 days after you file your notice of appeal, or, if it is later
 - (2) 10 days after the court appoints a lawyer to represent you on appeal (if you file a request for a court-appointed lawyer within 20 days after you file your notice of appeal).
- Fill out this form and make a copy of the completed form for your records.
- Take or mail the completed form to the clerk's office for the same trial court where you filed your notice of appeal. It is a good idea to take or mail an extra copy to the clerk and ask the clerk to stamp it to show that the original has been filed.

You fill in the name and street address of the court

Clerk stamps date here when form is filed.

that issued the judgment or order you are appealing:

Superior Court of California, County of

You fill in the number and name of the trial court case in which you are appealing the judgment or order.

order.	
Trial Court Case Number:	
Trial Court Case Name:	

You fill in the appellate division case number (if vou know it):

Appellate Division Case Number:

State

Zip

Your Information

Phone:

Mailing address (if different): _

a. Name of Appellant (the party who is filing this appeal):

Name: Street address: Street

b. Appellant's lawyer (skip this if the appellant is filling out this form):

E-mail:

The lawyer filling out this form is (check (1) or (2)):

(1)		was the appellant's lawyer in the trial court
` '	_	TT

(2)		is the appellant	's lawver for	this appeal.
(2)	ш	is the appendin	5 law yer 101	uns appear.

City

Name:	State Bar	State Bar number:		
Street address:				
Street	City	State	Zip	
Mailing address (if different):				
Stroot	City	Stato	Zin	

Phone: E-mail:

Trial Court Case Name:		Trial Court Case Number:
Information About Your Appeal		
On (fill in the date): in the box on page 1 of this form.	I/my client filed a notice o	of appeal in the trial court case identified
Your Choices About the Record on A	ppeal	
Stipulation for Limited Record		
The respondent and I/my client have a appeal are not required for proper dete of the record that are not required is at	ermination of this appeal. A copy o	60 that parts of the normal record on f our stipulation identifying those parts
Record of Oral Proceedings		
You do not have to provide the appellate division of the "oral proceedings"). But, if you do not, the trial court proceedings in deciding whether a least	he appellate division will not be al	ble to consider what was said during the
(4) I elect (choose)/My client elects to procee	ed (check a or b):	
	at a record of the oral proceedings,	em (5); sign and date this form). I the appellate division will not be able to deciding whether a legal error was made
	(Wri	te initials here):
want to use and take the actions de	d of the oral proceeding in the trial escribed below to make sure this renot take the actions described below	court, I have to choose the record I
	(Wri	te initials here):



	Trial Court Case Number:
Trial Court Case Name:	

)				the following record of what was said in the trail court proceedings in my case (check and complete c, or d):
made a record of what was said in court. Check with the trial court to see if there was a court re your case before choosing this option. Some courts also have local rules that establish procedur determining whether only a portion of a reporter's transcript or a different form of the record w			ining whether only a portion of a reporter's transcript or a different form of the record will be nt for an effective appeal. Check with the trial court to see if it has such a local rule. (Check and	
	(1)		est	vill pay the trial court clerk's office for this transcript myself when I receive the court reporter's cimate of the costs of this transcript. I understand that if I do not pay for this transcript, it will not be epared and provided to the appellate division.
	(2)		I a	m asking that this transcript be prepared at no cost to me because I cannot afford to pay this cost.
		(a)		I was represented by the public defender or another court-appointed lawyer in the trial court proceedings in this case.
		(b)		I was not represented by the public defender or another court-appointed lawyer in the trial court proceedings in this case, but I have completed and attached <i>Defendant's Financial Statement on Eligibility for Appointment of Counsel and Reimbursement and Record on Appeal at Public Expense (form MC-210). (You can get form MC-210 at any courthouse or county law library or online at www.courts.ca.gov/forms. The court will review this form to decide if you are eligible for a free reporter's transcript.)</i>
				OR
	b. 🗆	reco elec that reco	ordi etroi t est ord	eript From Official Electronic Recording. This option is available only if an official electronic ing was made of what was said in the trial court. Check with the trial court to see if an official nic recording was made in your case before choosing this option. Some courts also have local rules tablish procedures for determining whether only a portion of a transcript or a different form of the will be sufficient for an effective appeal. Check with the trial court to see if it has such a local rule, and complete (1) or (2).):
	(1)			vill pay the trial court clerk's office for this transcript myself. I understand that if I do not pay for this nscript, it will not be prepared and provided to the appellate division.
	(2)		I a	m asking that this transcript be provided at no cost to me because I cannot afford to pay this cost.
		(a)		I was represented by the public defender or another court-appointed lawyer in the trial court proceedings in this case.
		(b)		I was not represented by the public defender or another court-appointed lawyer in the trial court proceedings in this case, but I have completed and attached <i>Defendant's Financial Statement on Eligibility for Appointment of Counsel and Reimbursement and Record on Appeal at Public Expense (form MC-210). (You can get form MC-210 at any courthouse or county law library or online at www.courts.ca.gov/forms. The court will review this form to decide if you are eligible for a free reporter's transcript.)</i>
				OR

CR-134, Page 3 of 4

Trial	Court	Case	Name:
5	(cont	inuea	
	c. [ma use res rec ma	py of Official Electronic Recording. This option is available only if an official electronic recording was de of what was said in the trial court, the court has a local rule for the appellate division permitting the of the official electronic recording itself as the record of the court proceedings, and you and the pondent (the prosecuting agency) have agreed (stipulated) that you want to use the recording itself as the ord of what was said in your case. Check with the trial court to see if an official electronic recording was de in your case before choosing this option. You must attach a copy of your agreement (stipulation) with respondent to this notice. (Check and complete (1) or (2).):
	(1	.) 🗆	I will pay the trial court clerk's office for this official electronic recording myself. I understand that if I do not pay for this recording, it will not be prepared and provided to the appellate division.
	(2	2) 🗆	I am asking that this official electronic recording be provided at no cost to me because I cannot afford to pay this cost.
		(a)	☐ I was represented by the public defender or another court-appointed lawyer in the trial court proceedings in this case.
		(b)	□ I was not represented by the public defender or another court-appointed lawyer in the trial court proceedings in this case, but I have completed and attached <i>Defendant's Financial Statement on Eligibility for Appointment of Counsel and Reimbursement and Record on Appeal at Public Expense</i> (form MC-210). (You can get form MC-210 at any courthouse or county law library or online at www.courts.ca.gov/forms. The court will review this form to decide if you are eligible for a free reporter's transcript.)
			OR
	d. [tria	Itement on Appeal. A statement on appeal is a summary of the trial court proceedings approved by the cluster. See form CR-131-INFO for information about preparing a proposed statement. (<i>Check and applete (1) or (2).)</i> :
	(1	a) 🗆	I have attached my proposed statement on appeal to this notice. (If you are not represented by a lawyer in this appeal, you must use Proposed Statement on Appeal (Misdemeanor) (form CR-135) to prepare and file this proposed statement. You can get a copy of form CR-135 at any courthouse or county law library or online at www.courts.ca.gov/forms.)
	(2	2) 🗆	I have NOT attached my proposed statement on appeal to this notice. I understand that I must serve and file this proposed statement in the trial court within 20 days of the date I file this notice and that if I do not file the proposed statement on time, the court may dismiss my appeal.
Date:			
		Ty	pe or print your name Signature of appellant or attorney

Trial Court Case Number:

CR-135

Proposed Statement on Appeal (Misdemeanor)

Instructions

- This form is only for preparing a proposed statement on appeal in an **misdemeanor** case.
- Before you fill out this form, read *Information on Appeal Procedures for Misdemeanors* (form CR-131-INFO) to know your rights and responsibilities. You can get form CR-131-INFO at any courthouse or county law library or online at www.courts.ca.gov/forms.
- This form can be attached to your *Notice Regarding Record on Appeal (Misdemeanor)* (form CR-134). If it is not attached to that notice, this form must be filed **no later than 20 days after you file that notice. If you have chosen to prepare a statement on appeal and do not file this form on time, the court may dismiss your appeal.**
- Fill out this form and make a copy of the completed form for your records and for each of the other parties.
- Serve a copy of the completed form on each of the other parties and keep proof of this service. You can get information about how to serve court papers and proof of service from *What Is Proof of Service?* (form APP-109-INFO) and on the California Courts Online Self-Help Center at *www.courts.ca.gov/selfhelp-serving.htm.*
- Take or mail the completed form and proof of service on each of the other parties to the clerk's office for the same court that issued the judgment or order you are appealing. It is a good idea to take or mail an extra copy to the clerk and ask the clerk to stamp it to show that the original has been filed.

Clerk stamps date here when form is filed.			

You fill in the name and street address of the court that issued the judgment or order you are appealing:

Superior Court of California, County of

You fill in the number and name of the trial court case in which you are appealing the judgment or order:

Trial Court Case Number:

Trial Court Case Name:

The People of the State of California v.

You fill in the appellate division case number (if you know it):

Appellate Division Case Number:

1 Your Information

nt (the party who is filing th	is appeal):					
Name:						
ddress:						
Street		City	State	Zip		
address (if different):						
Street	E-mail:	City	State	Zip		
Appellant's lawyer (skip this if the appellant is filling out this form):						
The lawyer filling out this form $(check (1) or (2))$:						
(1) ☐ was the appellant's lawyer in the trial court. (2) ☐ is the appellant's lawyer for this appeal.						
		State Bar	number:			
ddress:						
Street		City	State	Zip		
address (if different):						
Street		City	State	Zip		
	E-mail:					
	ddress: Street saddress (if different): ant's lawyer (skip this if the average filling out this form (chewas the appellant's lawyer ddress: Street saddress (if different):	ddress: Street g address (if different): E-mail: unt's lawyer (skip this if the appellant is filling out yer filling out this form (check (1) or (2)): was the appellant's lawyer in the trial court. (2) ddress: Street g address (if different): Street	ddress: Street City saddress (if different): Street City E-mail: was the appellant's lawyer in the trial court. (2) is the appellant's State Bar Street City City	ddress: Street City State saddress (if different): Street City State E-mail: out this form (skip this if the appellant is filling out this form): out this form (check (1) or (2)): was the appellant's lawyer in the trial court. (2) is the appellant's lawyer for this State Bar number: ddress: street City State state City State out this form (check (1) or (2)): out this form (check		

		The People of the State of Ca	alifornia v.	Trial Court Case Number:		
Trial	Court Case Na	me:				
Info	rmation Ab	out Your Appeal				
2		date):page 1 of this form.	, I/my client filed a notice of	appeal in the trial court case identified		
3	On (fill in the date):, I/my client filed a Notice Regarding Record on Appeal, choosing to use a statement on appeal as the record of what was said in this case.			egarding Record on Appeal, choosing		
Pro	posed Sta	atement				
4	Reasons fo	or Your Appeal				
		an appeal, the appellate division the trial court proceedings (rea	•	hether certain kinds of legal errors about these legal errors):		
	• There was	not "substantial evidence" supp	porting the judgment, order, or	other decision you are appealing.		
	• A "prejudi	cial error" was made during the	e trial court proceedings.			
	The appellate	division:				
	• Cannot ret	ry your case or take new eviden	ce.			
	• Cannot con	nsider whether witnesses were te	elling the truth or lying.			
	• Cannot consider whether there was more or stronger evidence supporting your position than there was supporting the trial court's decision.					
(Check all that apply and describe in detail the legal error or enthis appeal.)			he legal error or errors you beli	ieve were made that are the reason for		
	indica		s being appealed in this case. (E	r, or other decision that I/my client Explain why you think the judgment,		
	harm t	o me/my client. (Describe each	_	was/were made that caused substantial elient was harmed by that error.)		
	Descr	ibe how this error harmed you/y	our client:			

	The People of the State of California v.	Trial Court Case Number:
lame:		

4	b. ((conti	nued)
		(2) 1	Describe the error:
		_	
		-	
		I	Describe how this error harmed you/your client:
		_	
		-	
		(3) 1	Describe the error:
		_	
		_	
		I	Describe how this error harmed you/your client:
		-	
			k here if you need more space to describe these or other errors and attach a separate page or pages ribing the errors. At the top of each page, write "CR-135, item 4."
(5)	Th	ne Cl	narges Against Me/My Client
		The	charges against me/my client were (list all of the charges indicated on the citation or complaint filed with ourt by the prosecutor):
	b.	I/My	client (check (1), (2), or (3))
		(1)	pleaded not guilty to all of the charges.
		(2)	pleaded guilty to only the following charges:
		(3)	pleaded guilty to all of these charges.
		(3) L	_ preduce guilty to all of these charges.

Trial	Court	Casa	Name
Triai	Court	Case	manne

6 Summary of Any Motions and the Court's Order on the Motion						
	a.	Were any motions (requests for the trial court to issue an order) made in this case that are relevant to the reasons you gave in 4 for this appeal?				
		\square Yes (fill out b) \square No (skip to item \bigcirc)				
	b.	In the spaces below, describe any motions (requests for orders) that were made in the trial court that are relevant to the reasons you gave in 4 for this appeal. Write a complete and accurate summary of what was said at any hearings on these motions and indicate how the trial court ruled on these motions:				
		(1) Describe the first motion:				
		The motion was filed by the prosecutor. defendant.				
		There \(\square\) was not a hearing on this motion.				
		If there was a hearing on this motion, write a complete and accurate summary of what was said at this hearing:				
		The trial court granted this motion. did not grant this motion.				
		Other (describe any other action the trial court took concerning this motion):				
		Check here if you need more space to describe this motion and attach a separate page or pages describing it. At the top of each page, write "CR-135, Item 6b(1)."				
		(2) Describe the second motion:				
		The motion was filed by the prosecutor. defendant.				
		There \(\square\) was not a hearing on this motion.				
		If there was a hearing on this motion, write a complete and accurate summary of what was said at this hearing:				
		The trial court granted this motion. did not grant this motion.				
		Other (describe any other action the trial court took concerning this motion):				
		☐ Check here if you need more space to describe this motion and attach a separate page or pages describing this motion. At the top of each page, write "CR-135, item 6b(2)."				

Trial	Co	The People of the State of California v.	Trial Court Case Number:
		(3) Check here if any other motions were filed that are relevant to the appeal, and attach a separate page or pages describing each motion, and whether there was a hearing on the motion, summarizing whe motion, and indicating whether the trial court granted or denied write CR-135, item 6b(3)."	tion, identifying who made the motion at was said at the hearing on the
(7)	Sı	ummary of Testimony and Other Evidence	
	a.	Was there a trial in your case?	
		\square No (skip items b, c, d, e, and f, and go to item \bigcirc 8)	
		\square Yes (complete items b, c, d, e, and f)	
		(1) Jury trial	
		(2) Trial by judge only	
	b.	Did you/your client testify at the trial?	
		□ No	
		Yes (Write a complete and accurate summary of the testimony you/you reasons you gave in 4 for this appeal. Include only what you actual opinion about what you said. Please indicate whether any objections client's testimony or any exhibits you/your client asked to present and sustained.):	ly said; do not comment on or give your were made concerning your/your
		Check here if you need more space to summarize your/your client or pages summarizing this testimony. At the top of each page, write	
	c.	Did an officer from the police department, sheriff's office, or other gover client testify at the trial? (<i>Check one</i>):	rnment agency that charged you/your
		☐ No	
		\square Yes (complete (1) and (2)):	
		(1) The name of the officer who testified is (fill in the officer's name):	
		(2) This officer testified that (Write a complete and accurate summary of to the reasons you gave in 4 for this appeal. Include only what the on or give your opinion about what the officer said. Please indicate v concerning the officer's testimony or any exhibits the officer asked to were sustained.):	officer actually said; do not comment whether any objections were made present and whether these objections



pages summarizing this testimony. At the top of each page, write "CR-135, Item 7c."

☐ Check here if you need more space to summarize the officer's testimony and attach a separate page or

The People of the State of California v.	Trial Court Case Number:

)	(continued)					
	d.		Were there any other witnesses at the trial whose testimony is relevant to the reasons you gave in 4 for this appeal?			
			□ No			
			☐ Yes (fill out (1)–(4)):			
		(1)	The witness's name is (fill in the witness's name):			
		(2)	The witness $\ \ \ \ \ \ \ \ \ \ \ \ \ $			
		(3)	The witness testified on behalf of me/my client the prosecution.			
		This witness testified that (Write a complete and accurate summary of the witness's testimony that is relevant to the reasons you gave in 4 for this appeal. Include only what the witness actually said; do not comment on or give your opinion about what the witness said. Please indicate whether any objections were made concerning the witness's testimony or any exhibits the witness asked to present and whether these objections were sustained.):				
			☐ Check here if you need more space to summarize this witness's testimony and attach a separate page or pages summarizing this testimony. At the top of each page, write "CR-135, Item 7d."			
	e.		Check here if any other witnesses gave testimony at the trial that is relevant to the reasons you gave in 4 for this appeal. Attach a separate page or pages identifying each witness, whether the witness testified on your/your client's behalf or the prosecution's behalf, summarizing what that witness said in his or her testimony that is relevant to the reasons you gave in 4 for this appeal, and indicating whether any objections were made concerning the witness's testimony or any exhibits the witness asked to present and whether these objections were sustained. At the top of each page, write "CR-135, item 7e."			
	f.	you	mmarize the evidence, other than the testimony, that was given during the trial that is relevant to the reasons a gave in 3 for this appeal (Write a complete and accurate summary of the evidence given by both you and respondent. Include only the evidence; do not comment or give your opinion about this evidence.):			
			Check here if you need more space to summarize the evidence and attach a separate page or pages summarizing this evidence. At the top of each page, write "CR-135, Item 7f."			

Trial	Court C	Case Name:				
8	The	Trial Court's Findings				
	a. 🗌	I/My client was found guilty of the following offenses (list all of the offenses for which you were/your client was found guilty):				
	b. 🗌	I/My client was found not guilty of the following offenses (list all of the offenses for which you were/your client was found not guilty):				
9	The S	Sentence				
The trial court imposed the following fine or other punishment on me/my client (check all that apply and fill in a required information):						
	a. 🗌	Jail time (fill in the amount of time you are/your client is required to spend in jail):				
 b. A fine (including penalty and other assessments) (fill in the amount of the fine): \$						
	d. 🗌	Probation (fill in the amount of time you are/your client is required to be on probation):				
	e. 🗌	Other punishment(describe any other punishment that the trial court imposed in this case):				
rega	arding	ER: You must serve and file this form no later than 20 days after you file your notice g the oral proceedings. If you do not file this form on time, the court may dismiss your				
app	eai.					
Date	:					
		Type or print name Signature of appellant or attorney				

Trial Court Case Number:

The People of the State of California v.

Abandonment of Appeal (Misdemeanor)

Clerk stamps date here when form is filed.

Instructions

- This form is only for abandoning (giving up) an appeal in a **misdemeanor** case.
- Before you fill out this form, read Information on Appeal Procedures for Misdemeanors (form CR-131-INFO) to know your rights and responsibilities. You can get form CR-131-INFO at any courthouse or county law library or online at www.courts.ca.gov/forms.
- Fill out this form and make a copy of the completed form for your records.
- Take or mail the completed form to the appellate division clerk's office. It is a good idea to take or mail an extra copy to the clerk and ask the clerk to stamp it to show that the original has been filed.

You fill in the name and street address of the court that issued the judgment or order you are appealing:

Superior Court of California, County of

You fill in the number and name of the trial court case in which you are appealing the judgment or

Trial Court Case Number:

Trial Court Case Name:

The People of the State of California v.

You fill in the appellate division case number (if you know it):

Appellate Division Case Number:

Your Information

Street address:

a. Name of appellant (the party who is filing this appeal):

Phone:

E-mail:

b. Appellant's lawyer (skip this if the appellant does not have a lawyer for this appeal):

Name: Street address: State Bar number:

Street

Mailing address (if different):

Mailing address (if different):

Street

Phone:

E-mail:

Fax:

Zip

State

Appellate Division Case Name:	Appellate Division Case Number:
On (fill in the date): in the box on page 1 of this form.	I/my client filed a notice of appeal in the trial court case identified
3 By signing and filing this form, I aban	don/my client abandons that appeal.
Date:	

Type or print your name

Signature of appellant or attorney

Information on Appeal Procedures for Infractions

1

What does this information sheet cover?

This information sheet tells you about appeals in infraction cases. It is only meant to give you a general idea of the appeal process, so it does not cover everything you may need to know about appeals in infraction cases. To learn more, you should read rules 8.900–8.929 of the California Rules of Court, which set out the procedures for infraction appeals. You can get these rules at any courthouse or county law library or online at www.courts.ca.gov/rules.

(2)

What is an infraction?

Infractions are crimes that can be punished by a fine, traffic school, or some form of community service but not by time in jail or prison. (See Penal Code sections 17, 19.6, and 19.8. You can get a copy of these laws at http://leginfo.legislature.ca.gov/faces/codes.xhtml.) Examples of infractions are many traffic violations for which you can get a ticket or violations of some city or county ordinances for which you can get a citation. If you were also charged with or convicted of a misdemeanor, then your case is a misdemeanor case, not an infraction case.

(3)

What is an appeal?

An appeal is a request to a higher court to review a ruling or decision made by a lower court. In an infraction case, the court hearing the appeal is the appellate division of the superior court, and the lower court—called the "trial court" in this information sheet—is the superior court.

It is important to understand that **an appeal is NOT a new trial**. The appellate division will not consider new evidence, such as the testimony of new witnesses or new exhibits. The appellate division's job is to review a record of what happened in the trial court and the trial court's decision to see if certain kinds of legal errors were made in the case:

 Prejudicial error: The party that appeals (called the "appellant") may ask the appellate division to determine if an error was made about either the law or court procedures in the case that caused substantial harm to the appellant (this is called For information about appeal procedures in other cases, see:

- Information on Appeal Procedures for Misdemeanors (form CR-131-INFO)
- Information on Appeal Procedures for Limited Civil Cases (form APP-101-INFO)

You can get these forms at any courthouse or county law library or online at www.courts.ca.gov/forms.

"prejudicial error"). Prejudicial error can include things like errors made by the judge about the law or errors or misconduct by the lawyers that harmed the appellant. When it conducts its review, the appellate division presumes that the judgment, order, or other decision being appealed is correct. It is the responsibility of the appellant to show the appellate division that an error was made and that the error was harmful.

• No substantial evidence: The appellant may also ask the appellate division to determine if there was substantial evidence supporting the judgment, order, or other decision being appealed. When it conducts its review, the appellate division only looks to see if there was evidence that reasonably supports the decision. The appellate division generally will not reconsider the trial court's conclusion about which side had more or stronger evidence or whether witnesses were telling the truth or lying.

The appellate division generally will not overturn the judgment, order, or other decision being appealed unless the record clearly shows that one of these legal errors was made.



Do I need a lawyer to appeal?

You do not *have* to have a lawyer; you are allowed to represent yourself in an appeal in an infraction case. But appeals can be complicated, and you will have to follow the same rules that lawyers have to follow. If you have any questions about the appeal procedures, you should talk to a lawyer. You will need to hire a lawyer yourself if you want one. You can get information about finding a lawyer on the California Courts Online Self-Help Center at *www.courts.ca.gov/selfhelp-lowcosthelp.htm*.



Information on Appeal Procedures for Infractions

If you are representing yourself, you must put your address, telephone number, fax number (if available), and e-mail address (if available) on the cover of every document you file with the court and let the court know if this contact information changes so that the court can contact you if needed.

Who can appeal?

Only a party in the trial court case can appeal a decision in that case. You may not appeal on behalf of a friend, a spouse, a child, or another relative.

The party that is appealing is called the APPELLANT; in an infraction case, this is usually the party convicted of committing the infraction. The other party is called the RESPONDENT; in an infraction case, this is usually the government agency that filed the criminal charges (on court papers, this party is called the People of the State of California).

Can I appeal any decision that the trial court made?

No. Generally, you may appeal only a final judgment of the trial court—the decision at the end that decides the whole case. The final judgment includes the punishment that the court imposed. Other rulings made by the trial court before final judgment cannot be separately appealed, but can be reviewed only later as part of an appeal of the final judgment. In an infraction case, the party that was convicted of committing an infraction usually appeals that conviction or the sentence (the fine or other punishment) ordered by the trial court. In an infraction case, a party can also appeal from an order made by the trial court after judgment that affects a substantial right of the appellant (Penal Code section 1466(2)(B). You can get a copy of this law at http://leginfo.legislature.ca.gov/faces/codes.xhtml.)

How do I start my appeal?

First, you must file a notice of appeal. The notice of appeal tells the other party in the case and the trial court that you are appealing the trial court's decision. You may use Notice of Appeal and Record on Appeal (Infraction) (form CR-142) to prepare and file a notice of appeal in an infraction case. You can get

form CR-142 at any courthouse or county law library or online at www.courts.ca.gov/forms.htm.



Is there a deadline for filing my notice of appeal?

Yes. In an infraction case, you must file your notice of appeal within 30 days after the trial court makes ("renders") its judgment in your case or issues the order you are appealing. The date the trial court makes its judgment is normally the date the trial court orders you to pay a fine or orders other punishment in your case (sentences you). This deadline for filing the notice of appeal cannot be extended. If your notice of appeal is late, the appellate division will not be able to consider your appeal.



How do I file my notice of appeal?

To file the notice of appeal in an infraction case, you must bring or mail the original notice of appeal to the clerk of the trial court in which you were convicted of the infraction. It is a good idea to bring or mail an extra copy to the clerk and ask the clerk to stamp it to show that the original has been filed.

There is no fee for filing the notice of appeal in an infraction case. You can ask the clerk of that court if there are any other requirements for filing your notice of appeal.

After you file your notice of appeal, the clerk will send a copy of your notice to the office of the prosecuting attorney (for example, the district attorney, county counsel, city attorney, or state Attorney General).



(10) If I file a notice of appeal, do I still have to pay my fine or complete other parts of my punishment?

Filing the notice of appeal does NOT automatically postpone the deadline for paying your fine or completing any other part of your sentence. To postpone your sentence, you must ask the trial court for a "stay" of the judgment. If you want a stay, you must first ask the trial court for a stay. You can also apply to the appellate division for a stay, but you must show in your application to the appellate division that you first asked the trial court for a stay and that the trial court



Information on Appeal Procedures for Infractions

unjustifiably denied your request. Your fine or other parts of your punishment will not be postponed unless the trial court or appellate division grants a stay. If you do not get a stay and you do not pay your fine or satisfy another part of your sentence by the date ordered by the court, a warrant may be issued for your arrest or a civil collections process may be started against you, which could result in a civil penalty being added to your fine.

Is there anything else I need to do when I file my notice of appeal?

Yes. When you file your notice of appeal, you must tell the trial court (1) whether you have agreed with the respondent ("stipulated") that you do not need parts of the normal record on appeal, and (2) whether you want a record of what was said in the trial court (this is called a record of the "oral proceedings") sent to the appellate division and, if so, what form of that record you want to use. *Notice of Appeal and Record on Appeal (Infraction)* (form CR-142) includes boxes you can check to tell the court whether and how you want to provide this record.

12) In what cases does the appellate division need a record of the oral proceedings?

You do not *have* to send the appellate division a record of what was said in the trial court. But if you want to raise any issue in your appeal that would require the appellate division to consider what was said in the trial court, the appellate division will need a record of these oral proceedings. For example, if you are claiming that there was not substantial evidence supporting the judgment, order, or other decision you are appealing, the appellate division will need a record of the oral proceedings. Since the appellate division judges were not there for the proceedings in the trial court, an official record of these proceedings must be prepared and sent to the appellate court for its review.

Depending on what form of the record you choose to use, you will be responsible for paying to have the official record of the oral proceedings prepared (unless you are indigent) or for preparing an initial draft of the record yourself. If you do not take care of these responsibilities, a record of the oral proceedings in the trial court will not be prepared and sent to the appellate division. If the appellate division does not receive the

record, it will not be able to consider what was said in the trial court in deciding whether a legal error was made and it may dismiss your appeal.

(13) What are the different forms of the

There are three ways a record of the oral proceedings in a trial court can be prepared and provided to the appellate division in an infraction case:

- You can use a *statement on appeal*.
- If the proceedings were officially electronically recorded, the trial court can have a transcript prepared from the recording or, if the court has a local rule permitting this and all the parties agree ("stipulate"), you can use the official electronic recording itself as the record, instead of a transcript.
- c. If a court reporter was there during the trial court proceedings, the reporter can prepare a record called a "reporter's transcript."

Read below for more information about these options.

a. Statement on appeal

Description: A statement on appeal is a summary of the trial court proceedings approved by the trial court judge who conducted the trial court proceedings (the term "judge" includes commissioners and temporary judges).

When available: If the trial court proceedings were not recorded either by a court reporter or by official electronic recording equipment or if you do not want to use either of these forms of the record, you can choose ("elect") to use a statement on appeal as the record of the oral proceedings in the trial court (please note that it may take more of your time to prepare a statement on appeal than to use either a reporter's transcript or electronic recording, if they are available).

Contents: A statement on appeal must include:

- A statement of the points you (the appellant) are raising on appeal;
- A summary of the trial court's rulings and judgment; and



Information on Appeal Procedures for Infractions

A summary of the testimony of each witness and other evidence that is relevant to the issues you are raising on appeal.

(See rule 8.916 of the California Rules of Court for more information about what must be included in a statement on appeal and the procedures for preparing a statement. You can get a copy of this rule at any courthouse or county law library or online at www.courts.ca.gov/rules.)

Preparing a proposed statement: If you choose to use a statement on appeal, you must prepare a proposed statement. If you are not represented by a lawyer, you must use Proposed Statement on Appeal (Infraction) (form CR-143) to prepare your proposed statement. You can get form CR-143 at any courthouse or county law library or online at www.courts.ca.gov/forms.

Serving and filing a proposed statement: You must serve and file your proposed statement within 20 days after you file your notice of appeal. "Serve and file" means that you must:

- Have somebody over 18 years old mail, deliver, or electronically send ("serve") the proposed statement to the prosecuting attorney and any other party in the way required by law. If the proposed statement is mailed or personally delivered, it must be by someone who is not a party to the case—so not you. If the prosecuting attorney did not appear in your case, you do not need to serve the prosecuting attorney.
- Make a record that the proposed statement has been served. This record is called a "proof of service." Proof of Service (Appellate Division) (form APP-109) or Proof of Electronic Service (Appellate Division) (form APP-109E) can be used to make this record. The proof of service must show who served the proposed statement, who was served with the proposed statement, how the proposed statement was served (by mail, in person, or electronically), and the date the proposed statement was served.
- File the original proposed statement and the proof of service with the trial court. You should make a copy of the proposed statement you are planning to file for your own records before you file it with the court. It is a good idea to bring or mail an extra copy of the proposed statement to the clerk when you file your original and ask the

clerk to stamp this copy to show that the original has been filed.

You can get more information about how to serve court papers and proof of service from What Is Proof of Service? (form APP-109-INFO) and on the California Courts Online Self-Help Center at www.courts.ca.gov/selfhelp-serving.htm.

Review and modifications: The prosecuting attorney and any other party have 10 days from the date you serve your proposed statement to serve and file proposed changes (called "amendments") to this statement. The trial judge then reviews both your proposed statement and any proposed amendments filed by the prosecuting attorney and any other party. The judge will then make or order you to make any corrections or modifications to the proposed statement that are needed to make sure that the statement provides a complete and accurate summary of the relevant testimony and other evidence.

Completion and certification: If the judge makes or orders you to make any corrections or modifications to the proposed statement, the corrected or modified statement will be sent to you, the prosecuting attorney, and any other party for your review. If you disagree with anything in the judge's statement, you will have 10 days from the date the statement is sent to you to serve and file objections to the statement. The judge then reviews any objections, makes any additional corrections to the statement, and certifies the statement as a complete and accurate summary of the relevant testimony and other evidence.

Sending the statement to the appellate division: Once the trial judge certifies the statement on appeal, the trial court clerk will send the statement to the appellate division along with the clerk's transcript.

b. Official electronic recording or transcript from official recording

When available: In some infraction cases, the trial court proceedings are officially recorded on approved electronic recording equipment. If your case was officially recorded, you can ask to have a transcript prepared for the appellate division from the official electronic recording of the proceedings. You should check with the trial court to see if your case was officially electronically recorded before you choose this option. Some courts also have local



Information on Appeal Procedures for Infractions

rules that establish procedures for deciding whether a statement on appeal or a transcript of only some of the oral proceedings will be a good enough record to consider the issues you are raising on appeal. You should check whether the court has such a local rule.

If the court has a local rule for the appellate division permitting this and all the parties agree ("stipulate"), a copy of the official electronic recording itself can be used as the record of these oral proceedings instead of preparing a transcript. You should check with the trial court to see if your case was officially electronically recorded and check to make sure that there is a local rule permitting the use of the recording itself before choosing this option. If you choose this option, you must attach a copy of your agreement with the other parties (called a "stipulation") to your notice regarding the oral proceedings.

Cost: Ordinarily, the appellant must pay for preparing the transcript or making a copy of the official electronic recording. The court will send you an estimate of the cost for this transcript or the copy of the electronic recording. If you still want this transcript or recording, you must deposit this amount with the court. However, you can also choose to use a statement on appeal instead, or take one of the other actions listed in rule 8.917.

If, however, you are indigent (you cannot afford to pay the cost of the transcript or electronic recording), you may be able to get a free transcript or official electronic recording. You can complete and file Defendant's Financial Statement on Eligibility for Appointment of Counsel and Reimbursement and Record on Appeal at Public Expense (form MC-210) to show that you are indigent. You can get form MC-210 at any courthouse or county law library or online at www.courts.ca.gov/forms. The court will review this form to decide whether you are indigent.

If you are indigent, an official electronic recording of your case was made, and you show that you need a transcript, the court must provide you with a free transcript. Whether you need a transcript depends on the issues you are raising on appeal. If the issues you are raising on appeal include that there was not substantial evidence supporting the judgment, order, or other decision you are appealing or that there was

misconduct in your case that harmed you, that is generally enough to show that you need a transcript. If you ask for a transcript, the court may ask you what issues you are raising on appeal and may decide that a statement on appeal or a transcript of only some of the oral proceedings will be a good enough record to consider the issues you are raising.

If the court finds that you are not indigent, it will send you a notice and you will have a chance to use a statement on appeal instead or take one of the other actions listed in rule 8.917.

Completion and delivery: Once you deposit the estimated cost of the transcript or official electronic recording with the clerk or show the court you are indigent and need a transcript, the clerk will have the transcript or copy of the recording prepared. When the transcript is completed or the copy of the official electronic recording is prepared, the clerk will send the transcript or recording to the appellate division along with the clerk's transcript.

c. Reporter's transcript

When available: In some infraction cases, a court reporter is there in the trial court and makes a record of the oral proceedings. If a court reporter made a record of your case, you can ask to have the court reporter prepare a transcript of those oral proceedings, called a "reporter's transcript." You should check with the trial court to see if a court reporter made a record of your case before you choose this option. Some courts also have local rules that establish procedures for deciding whether a statement on appeal or a transcript of only some of the oral proceedings will be a good enough record to consider the issues you are raising on appeal. You should check whether the court has such a local rule.

Cost: Ordinarily, the appellant must pay for preparing a reporter's transcript. The court reporter will provide the clerk of the trial court with an estimate of the cost of preparing the transcript, and the clerk will notify you of this estimate. If you want the reporter to prepare a transcript, you must deposit this estimated amount or one of the substitutes allowed under rule 8.919 with the clerk within 10 days after the clerk sends you the estimate. However, under rule 8.919 you can decide to use a different form of the record or take other action instead of proceeding with a reporter's transcript.

CR-141-INFO, Page 5 of 8

Information on Appeal Procedures for Infractions

If, however, you are indigent (you cannot afford to pay the cost of the reporter's transcript), you may be able to get a free transcript. You can complete and file *Defendant's Financial Statement on Eligibility for Appointment of Counsel and Reimbursement and Record on Appeal at Public Expense* (form MC-210) to show that you are indigent. You can get form MC-210 at any courthouse or county law library or online at *www.courts.ca.gov/forms*. The court will review this form to decide whether you are indigent.

If the court finds that you are indigent, a court reporter made a record of your case, and you show that you need a transcript, the court must provide you with a free transcript. Whether you need a transcript depends on the issues you are raising on appeal. If the issues you are raising on appeal include that there was not substantial evidence supporting the judgment, order, or other decision you are appealing or that there was misconduct in your case that harmed you, that is generally enough to show that you need a transcript. If you ask for a reporter's transcript, the court may ask you what issues you are raising on appeal and may decide that a statement on appeal or a transcript of only some of the oral proceedings will be a good enough record to consider the issues you are raising.

If the court finds that you are not indigent, it will send you a notice and you will have a chance to pick another form of the record or take other actions listed in rule 8.919.

Completion and delivery: Once you deposit the estimated cost of the transcript or one of the substitutes allowed under rule 8.919 or show the court you are indigent and need a transcript, the clerk will notify the reporter to prepare the transcript. When the reporter completes the transcript, the clerk will send both the reporter's transcript and clerk's transcript to the appellate division.

14) Is there any other part of the record that needs to be sent to the appellate division?

Yes. There are two other parts of the official record that need to be sent to the appellate division:

Revised January 1, 2017

- Documents filed in the trial court: The trial court clerk is responsible for preparing a record of the written documents filed in your case, called a "clerk's transcript," and sending this to the appellate division. (The documents the clerk must include in this transcript are listed in rule 8.912 of the California Rules of Court. You can get a copy of this rule at any courthouse or county law library or online at www.courts.ca.gov/rules.)
- Exhibits submitted during trial: Exhibits, such as photographs or maps, that were admitted in evidence, refused, or lodged (temporarily placed with the court) in the trial court are considered part of the record on appeal. If you want the appellate division to consider an exhibit, however, you must ask the trial court clerk to send the original exhibit to the appellate division within 10 days after the last respondent's brief is filed in the appellate division. (See rule 8.921 of the California Rules of Court for more information about this procedure. You can get a copy of this rule at any courthouse or county law library or online at www.courts.ca.gov/rules.)

Sometimes, the trial court returns an exhibit to a party at the end of the trial. If the trial court returned an exhibit to you or another party and you or the other party ask for the exhibit to be sent to the appellate division, the party who has the exhibit must deliver that exhibit to the appellate division as soon as possible.

(15) What happens after the record is prepared?

As soon as the record of the oral proceeding is ready, the clerk of the trial court will send it to the appellate division along with the clerk's transcript. When the appellate division receives this record, it will send you a notice telling you when you must file your brief in the appellate division.

(16) What is a brief?

A brief is a party's written description of the facts in the case, the law that applies, and the party's argument about the issues being appealed. If you are represented by a lawyer in your appeal, your lawyer will prepare your





CR-141-INFO, Page 6 of 8

Information on Appeal Procedures for Infractions

brief. If you are not represented by a lawyer in your appeal, you will have to prepare your brief yourself. You

should read rules 8.927–8.928 of the California Rules of Court, which set out the requirements for preparing, serving, and filing briefs in infraction appeals, including requirements for the format and length of these briefs. You can get these rules at any courthouse or county law library or online at www.courts.ca.gov/rules.

Contents: If you are the appellant (the party who is appealing), your brief, called the "appellant's opening brief," must clearly explain what you believe are the legal errors made in the trial court. Your brief must refer to the exact places in the clerk's transcript and the statement on appeal (or other record of the oral proceedings) that support your argument. Remember that an appeal is not a new trial. The appellate division will not consider new evidence, such as the testimony of new witnesses or new exhibits, so do not include any new evidence in your brief.

Serving and filing: You must serve and file your brief in the appellate division by the deadline the court set in the notice it sent you, which is usually 30 days after the record is filed in the appellate division. If you do not file your brief by the deadline set by the appellate division, the court may dismiss your appeal.

"Serve and file" means that you must:

- Have somebody over 18 years old mail, deliver, or electronically send ("serve") the brief to the respondent (the prosecuting agency) and any other party in the way required by law. If the brief is mailed or personally delivered, it must be by someone who is not a party to the case—so not you.
- Make a record that the brief has been served. This record is called a "proof of service." *Proof of Service* (Appellate Division) (form APP-109) or *Proof of Electronic Service* (Appellate Division) (form APP-109E) can be used to make this record. The proof of service must show who served the brief, who was served with the brief, how the brief was served (by mail, in person, or electronically), and the date the brief was served.
- File the original brief and the proof of service with the appellate division. You should make a copy of the brief you are planning to file for your own records before you file it with the court. It is a good idea to bring or mail an extra copy of the brief to the clerk when you file your original and ask the clerk to

stamp this copy to show that the original has been filed

You can get more information about how to serve court papers and proof of service from *What Is Proof of Service?* (form APP-109-INFO) and at www.courts.ca.gov/selfhelp-serving.htm.

(17

What happens after I file my brief?

Within 30 days after you serve and file your brief, the respondent (the prosecuting agency) may, but is not required to, respond by serving and filing a respondent's brief. If the respondent does not file a brief, the appellant does not automatically win the appeal. The court will decide the appeal on the record, the appellant's brief, and any oral argument by the appellant.

If the respondent serves and files a brief, within 20 days after the respondent's brief was served, you may, but are not required to, serve and file another brief replying to the respondent's brief. This is called a "reply brief."

18

What happens after all the briefs have been filed?

Once all the briefs have been served and filed or the time to serve and file them has passed, the court will notify you of the date for oral argument in your case.

(19)

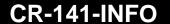
What is oral argument?

"Oral argument" is the parties' chance to explain their arguments to the appellate division judges in person.

You do not have to participate in oral argument, if you do not want to; you can notify the appellate division that you want to "waive" oral argument. If all parties waive oral argument, the judges will decide your appeal based on the briefs and the record that were submitted. But if one party waives oral argument and another party or parties does not, the appellate division will hold oral argument with the party or parties who did not waive it.

If you do choose to participate in oral argument, you will have up to five minutes for your argument, unless the court orders otherwise. Remember that the judges will already have read the briefs, so you do not need to read your brief to the judges. It is more helpful to tell the judges what you think is most important in your appeal





Information on Appeal Procedures for Infractions

or ask the judges if they have any questions you could answer.

20

What happens after oral argument?

After oral argument is held (or the date it was scheduled passes if all the parties waive oral argument), the judges of the appellate division will make a decision about your appeal. The appellate division has 90 days after the date scheduled for oral argument to decide the appeal. The clerk of the court will mail you a notice of that decision.

21

What should I do if I want to give up my appeal?

If you decide you do not want to continue with your appeal, you must file a written document with the appellate division notifying it that you are giving up (this is called "abandoning") your appeal. You can use *Abandonment of Appeal (Infraction)* (form CR-145) to file this notice in an infraction case. You can get form CR-145 at any courthouse or county law library or online at *www.courts.ca.gov/forms*.

If you decide not to continue your appeal and it is dismissed, you will (with only very rare exceptions) permanently give up the chance to raise any objections to your conviction, sentence, or other matter that you could have raised in the appeal. If your punishment was stayed during the appeal, you may be required to start complying with your punishment immediately after your appeal is dismissed.

CR-142

Notice of Appeal and Record on **Appeal (Infraction)**

Instructions

- This form is only for appealing in an **infraction** case, such as a case about a traffic ticket. You can get other forms for appealing in a civil or misdemeanor case at any courthouse or county law library or online at www. courts.ca.gov/forms.
- Before you fill out this form, read *Information on Appeal Procedures for* Infractions (form CR-141-INFO) to know your rights and responsibilities. You can get form CR-141-INFO at any courthouse or county law library or online at www.courts.ca.gov/forms.
- You must file this form no later than 30 days after the trial court issued the judgment or order you are appealing (see rule 8.902(b) of the California Rules of Court for very limited exceptions). If your notice of appeal is late, the court will not take your appeal.
- Fill out this form and make a copy of the completed form for your records.
- Take or mail the completed form to the clerk's office for the same trial court that issued the judgment or order you are appealing. It is a good idea to take or mail an extra copy to the clerk and ask the clerk to stamp it to show that the original has been filed.

Clerk stamps date here when form is filed.

You fill in the name and street address of the court that issued the judgment or order you are appealing:

Superior Court of California, County of

You fill in the number and name of the trial court case in which you are appealing the judgment or

Trial Court Case Number:

Trial Court Case Name:

The clark will fill in the number below:

1110	OIOIN	vv 1111 111	, ,,, ,,,	o mann	יסוסט וסכ	· · ·
Αp	pella	ate D	ivisio	on Ca	se Num	ber:

a. Name of Appellant (the party who is filing this appeal):

Street address:

Street Mailing address (if different):

b. Appellant's lawyer (*skip this if the appellant is filling out this form*):

The lawyer filling out this form is (check (1) or (2)):

(1) was the appellant's lawyer in the trial court. (2) is the appellant's lawyer for this appeal.

State Bar number: Street address:

Street Zip Mailing address (if different):

State Phone: E-mail:

Name:

Your Information

Phone:

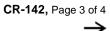
Trial	Court (Case Name:						
2	Judg	gment or Order You Are Appealing						
	I am/N	My client is appealing (check a, b, or c):						
	a. \square	the final judgment of conviction in the case (Pen. Code § 1466(2)(A)). ne trial court issued (rendered) this judgment on (fill in the date):						
	b. 🗆	an order made by the trail court after judgment that affects an important (substantial) right of mine/my client (Pen. Code § 1466(20(B)).						
	Th	ne trial court issued (rendered) this order on (fill in the date):						
	c. 🗌	Other (Describe the action you are appealing and indicate the date the trial court took the action.):						
Υοι	ır Cho	pices About the Record on Appeal						
Stip	oulatio	on for Limited Record						
3	ap	ne respondent and I/my client have agreed ("stipulated") under rule 8.910 that parts of the normal record on speal are not required for proper determination of this appeal. A copy of our stipulation identifying those part the record that are not required is attached. At the top of each page write "CR-142, item 3."	ts					
Red	ord o	of Oral Proceedings						
of th	e "oral	have to provide the appellate division with a record of what was said in the trial court (this is called a record of what was said in the trial court (this is called a record proceedings"). But, if you do not, the appellate division will not be able to consider what was said during to proceedings in deciding whether an error was made in those proceedings.						
4	I elect	t (choose)/My client elects to proceed (check a or b):						
	a. 🗌	WITHOUT a record of the oral proceedings in the trial court (<i>skip item</i> (5); <i>sign and date this form</i>). I understand that if I proceed without a record of the oral proceedings, the appellate division will not be able consider what was said in the trial court during those proceedings in deciding whether a legal error was made to the constant of the oral proceedings in deciding whether a legal error was made to the constant of the oral proceedings.						
		(Write initials here):						
	b. 🗆	WITH a record of the oral proceedings in the trial court (complete item (5) below). I understand that if I el (choose) to proceed WITH a record of the oral proceedings in the trial court, I have to choose the record I want to use and take the actions described below to make sure this record is provided to the appellate division. I understand that if I do not take the actions described below and the appellate division does not receive this record, I am not likely to succeed in my appeal.	ect					
		(Write initials here):						
5		t to use the following record of what was said in the trial court proceedings in my case (check and complete one–a, b, c, or d):						
	a. 🗌	Statement on Appeal. A statement on appeal is a summary of the trial court proceedings approved by the trial court. See form CR-141-INFO for information about preparing a proposed statement. (Check and complete (1) or (2).):	?					



Trial Court Case Number:

Trial Court Case Name:	Trial Court Case Number:
(5) (continued)	

(c	ontinued	
	(1)	I have attached my proposed statement on appeal to this notice. (If you are not represented by a lawyer in this appeal, you must use Proposed Statement on Appeal (Infraction) (form CR-143) to prepare and file this proposed statement. You can get form CR-143 at any courthouse or county law library or online at www.courts.ca.gov/forms.)
	(2)	I have NOT attached my proposed statement on appeal to this notice. I understand that I must serve and file this proposed statement in the trial court within 20 days of the date I file this notice and that if I do not file the proposed statement on time, the court may dismiss my appeal.
		OR
b.	rec elec tha rec	anscript From Official Electronic Recording. This option is available only if an official electronic ording was made of what was said in the trial court. Check with the trial court to see if an official etronic recording was made in your case before choosing this option. Some courts also have local rules the establish procedures for determining whether only a portion of a transcript or a different form of the ford will be sufficient for an effective appeal. Check with the trial court to see if it has such a local rule. Leck and (1) or (2).):
	(1)	I will pay the trial court clerk's office for this transcript myself. I understand that if I do not pay for this transcript, it will not be prepared and provided to the appellate division.
	(2)	I am asking that this transcript be provided at no cost to me because I cannot afford to pay this cost. I have completed and attached <i>Defendant's Financial Statement on Eligibility for Appointment of Counsel and Reimbursement and Record on Appeal at Public Expense</i> (form MC-210). (You can get form MC-210 at any courthouse or county law library or online at www.courts.ca.gov/forms. The court will review this form to decide if you are eligible for a free transcript.)
		OR
c.	mad use res _t rec mad	by of Official Electronic Recording. This option is available only if an official electronic recording was the of what was said in the trial court, the court has a local rule for the appellate division permitting the of the official electronic recording itself as the record of the court proceedings, and you and the condent (the prosecuting agency) have agreed (stipulated) that you want to use the recording itself as the cord of what was said in your case. Check with the trial court to see if an official electronic recording was the in your case before choosing this option. You must attach a copy of your agreement (stipulation) with respondent to this notice. (Check and complete (1) or (2).):
	(1)	I will pay the trial court clerk's office for this official electronic recording myself. I understand that if I do not pay for this recording, it will not be provided to the appellate division.
	(2)	I am asking that this official electronic recording be provided at no cost to me because I cannot afford to pay this cost. I have completed and attached <i>Defendant's Financial Statement on Eligibility for Appointment of Counsel and Reimbursement and Record on Appeal at Public Expense</i> (form MC-210). (You can get form MC-210 at any courthouse or county law library or online at www.courts.ca.gov/forms. The court will review this form to decide if you are eligible for a free copy of the official electronic recording.)



Trial	Court C	ase	Name:	Trial Court Case Number:
IIIai	Jourt	ast	nume.	
5	(contin	nued		
			OR	
	d. 🗆	mad you dete	Poorter's Transcript. This option is available only if there was a code a record of what was said in court. Check with the trial court to rease before choosing this option. Some courts also have local rule rmining whether only a portion of the reporter's transcript or a difficient for an effective appeal. Check with the trial court to see if it is:	o see if there was a court reporter in ules that establish procedures for lifferent form of the record will be
	(1)		I will pay the trial court clerk's office for this transcript myself we estimate of the cost of the transcript. I understand that if I do not prepared and provided to the appellate division.	_
	(2)		I am asking that this transcript be provided at no cost to me became have completed and attached <i>Defendant's Financial Statement of and Reimbursement and Record on Appeal at Public Expense</i> (for MC-210 at any courthouse or county law library or online at www review this form to decide if you are eligible for a free reporter's	n Eligibility for Appointment of Counsel orm MC-210). (You can get form ww.courts.ca.gov/forms. The court will
Date:	:			
			<u> </u>	
		Тур	pe or print your name Signature of a	ppellant or attorney

CR-143

Proposed Statement on Appeal (Infraction)

Instructions

- This form is only for preparing a statement on appeal in an **infraction** case, such as a case about a traffic ticket.
- Before you fill out this form, read *Information on Appeal Procedures for Infractions* (form CR-141-INFO) to know your rights and responsibilities.
 You can get form CR-141-INFO at any courthouse or county law library or online at www.courts.ca.gov/forms.
- This form can be filed at the same time as your notice of appeal. If it is not filed with your notice of appeal, this form must be filed **no later than 20** days after you file your notice of appeal. If you have chosen to use a statement on appeal and do not file this form on time, the court may dismiss your appeal.
- Fill out this form and make a copy of the completed form for your records and for each of the other parties.
- You must serve a copy of the completed form on each of the other parties in the case and keep proof of this service. You can get information about how to serve court papers and proof of service from What Is Proof of Service? (form APP-109-INFO) and on the California Courts Online Self-Help Center at www.courts.ca.gov/selfhelp-serving.htm.
- Take or mail the completed form and proof of service on each of the other
 parties to the clerk's office for the same trial court that issued the judgment
 or order you are appealing. It is a good idea to take or mail an extra copy to
 the clerk and ask the clerk to stamp it to show that the original has been
 filed.

Clerk stamps date here when form is filed.	

You fill in the name and street address of the court that issued the judgment or order you are appealing:

Superior Court of California, County of

You fill in the number and name of the trial court case in which you are appealing the judgment or order:

Trial Court Case Number: Trial Court Case Name:

The People of the State of California v.

You fill in the appellate division case number (if you know it):

Appellate Division Case Number:

1 Your Information

a. Appellant (the p	earty who is filing this appeal):					
Name:						
Street address:						
;	Street	City	State Zip			
Mailing address	(if different):					
TO!	Street	City	State Zip			
Phone:	E-mail:					
•	The lawyer filling out this form $(check (1) \text{ or } (2))$: (1) \square was the appellant's lawyer in the trial court. (2) \square is the appellant's lawyer for this appeal.					
Name:		State Bar	• • • • • • • • • • • • • • • • • • • •			
Name:Street address:		State Bar	• • • • • • • • • • • • • • • • • • • •			
Street address:	Street	State Bar City	• • • • • • • • • • • • • • • • • • • •			
Street address:	Street (if different):	City	number:			
Street address:	Street		number:			

Fax:

		The People of the State of California v.	Trial Court Case Number:
Trial (Court C	ase Name:	Thai Gourt Gase Number.
Info	rmatio	on About Your Appeal	
		l in the date):, I/my client filed a Notice of tion), choosing to use a statement on appeal as the record of what wa	of Appeal and Record on Appeal s said in this case.
Pro	pose	d Statement	
3	Reas	ons for Your Appeal	
	Remen	aber, in an appeal, the appellate division can only review a case for value in the trial court proceedings (read form CR-141-INFO to learn	į č
	• The	re was not "substantial evidence" supporting the judgment, order, or	other decision you are appealing.
	• A "p	prejudicial error" was made during the trial court proceedings.	
	The ap	pellate division:	
	• Can	not retry your case or take new evidence.	
		not consider whether witnesses were telling the truth or lying.	
		not consider whether there was more or stronger evidence supporting porting the trial court's decision.	g your position than there was
		all that apply and describe the legal error or errors you believe wer	e made that are the reason for this
	appeal		
	a. 📙	There was not substantial evidence that supported the judgment, order indicated in the notice of appeal is being appealed in this case. (Explor other decision was not supported by substantial evidence):	· · · · · · · · · · · · · · · · · · ·
		The following error or errors about either the law or court procedure harm to me/my client. (Describe each error and how you were/your Describe the error:	client was harmed by that error.)
		Describe how this amonth amond you how a disert.	
		Describe how this error harmed you/your client:	
	(2)	Describe the error:	

Describe how this error harmed you/your client:

CR-143, Page 3 of 7

There \square was \square was not a hearing on this motion.

Trial Court Case Name:

	there was a hearing on this motion, write a complete and accurate summary of what was said at thi. aring:
——————————————————————————————————————	uring.
Th	ne court did did not accept the photographs.
	Check here if you need more space to describe the motion and attach a separate page or pages describing it. At the top of each page write "CR-143, item 5b(1)(a)."
(b)	To submit a map or maps as evidence (describe the maps):
Tł	nere was was not a hearing on this motion.
_	there was a hearing on this motion, write a complete and accurate summary of what was said at the earing:
 	ne court did did not accept the maps.
	Check here if you need more space to describe the motion and attach a separate page or pages describing it. At the top of each page write "CR-143, item 5b(1)(b)."
(c) [To submit other material as evidence (describe what you asked to submit as evidence):
Tì	nere was was not a hearing on this motion.
_	there was a hearing on this motion, write a complete and accurate summary of what was said at the earing:
_	
	ne court did did not accept this material. Check here if you need more space to describe the motion and attach a separate page or pages describing it. At the top of each page write "CR-143, item 5b(1)(c)."
(d) [Other (describe any other request you made in the trial court and whether the court granted or denied this request):
	Check here if you need more space to describe the motion and attach a separate page or pages

5	b. (cont	
	(2)	The prosecutor made the following request (motion) in the trial court (describe any request the prosecutor made in the trial court and whether the court granted or denied this request):
		There was was not a hearing on this motion.
		If there was a hearing on this motion, write a complete and accurate summary of what was said at this hearing:
		The court did did not grant this motion.
		Other (describe any other action the trial court took on this motion):
		☐ Check here if you need more space to describe the motion and attach a separate page or pages describing it. At the top of each page write "CR-143, item 5b(2)."
	(3)	Check here if other motions were filed that are relevant to the reasons you gave in 3 for this appeal, and attach a separate page or pages describing these other motions, identifying who made them and whether there was a hearing on the motion, summarizing what was said at the hearing on the motion, and indicating whether the trial court granted or denied the motion. At the top of each page, write CR-143, item 5b(3).
6	Sumn	nary of Testimony and Other Evidence
	a. Was	there a trial in your case?
	No	\square (skip items b, c, d, e, and f, and go to item \bigcirc)
	Yes	\Box (complete items b, c, d, e, and f)
	b. Did	you/your client testify at the trial?
		No
	- 1 0	(es (Write a complete and accurate summary of the testimony you/your client gave that is relevant to the easons you gave in (3) for this appeal. Include only what you actually said; do not comment on or give your epinion about what you said. Please indicate whether any objections were made concerning your/your client's testimony or any exhibits you/your client asked to present and whether these objections were ustained.):
	_	
	_	
	_	
		Check here if you need more space to summarize your/your client's testimony and attach a separate page or pages summarizing this testimony. At the top of each page, write "CR-143, Item 6b."

Trial Court Case Name:

6

(c	onti	nued	
c.	clie		officer from the police department, sheriff's office, or other government agency that charged you/your estify at the trial? (<i>Check one</i>):
			(complete (1) and (2)):
	ш		The name of the officer who testified is (fill in the officer's name):
			This officer testified that (Write a complete and accurate summary of the officer's testimony that is relevant to the reasons you gave in 3 for this appeal. Include only what the officer actually said; do not comment on or give your opinion about what the officer said. Please indicate whether any objections were made concerning the officer's testimony or any exhibits the officer asked to present and whether these objections were sustained.):
d.		We	☐ Check here if you need more space to summarize the officer's testimony and attach a separate page or pages summarizing this testimony. At the top of each page, write "CR-143, Item 6c." re there any other witnesses at the trial?
			No
			Yes (fill out (1)–(4)):
		(1)	The witness's name is (fill in the witness's name):
		(2)	The witness \(\subseteq \text{was not an officer from the government agency that charged me/my client.} \)
		(3)	The witness testified on behalf of me/my client the prosecution.
			This witness testified that (Write a complete and accurate summary of the witness's testimony that is relevant to the reasons you gave in 3 for this appeal. Include only what the witness actually said; do not comment on or give your opinion about what the witness said. Please indicate whether any objections were made concerning the witness's testimony or any exhibits the witness asked to present and whether these objections were sustained.):
e.		appe whe with indi-	ck here if other witnesses gave testimony at the trial that is relevant to the reasons you gave in 3 for this eal. Attach a separate page or pages identifying each other witness that testified at your trial, stating ther that witness testified on your/your client's behalf or the prosecution's behalf, summarizing what that less said in his or her testimony that is relevant to the reasons you gave in 3 for this appeal, and cating whether any objections were made concerning the witness's testimony or any exhibits the witness ad to present and whether these objections were sustained. At the top of each page, write "CR-143, item

Trial	Co	urt Case Name:
6)	(ce	ontinued)
	f.	Summarize the evidence, other than the testimony, that was given during the trial that is relevant to the reasons you gave in (3) for this appeal (Write a complete and accurate summary of the evidence given by both you and the respondent. Include only the evidence; do not comment or give your opinion about this evidence.):
		☐ Check here if you need more space to summarize the evidence and attach a separate page or pages summarizing this evidence. At the top of each page, write "CR-143, Item 6f."
(7)	TI	he Trial Court's Findings
		I/My client was found guilty of the following offenses (list all of the offenses for which you were/your client was found guilty):
	b.	I/My client was found not guilty of the following offenses (list all of the offenses for which you were/your client was found not guilty):
	c.	The following charges were dismissed after proof of correction was shown to the judge (list all of the charges that were dismissed):
8		he Sentence ne trial court imposed the following fine or other punishment on me/my client (check all that apply and fill in any
	re	quired information):
	a.	
	b. c.	
	d.	
		NDER: You must serve and file this form no later than 20 days after you file your notice leal. If you do not file this form on time, the court may dismiss your appeal.
Date		
		Type or print name Signature of appellant or attorney

Trial Court Case Number:

The People of the State of California v.

Abandonment of Appeal (Infraction)

Clerk stamps date here when form is filed.

Instructions

- This form is only for abandoning (giving up) an appeal in an **infraction** case, such as a case about a traffic ticket.
- Before you fill out this form, read *Information on Appeal Procedures for* Infractions (form CR-141-INFO) to know your rights and responsibilities. You can get form CR-141-INFO at any courthouse or county law library or online at www.courts.ca.gov/forms.
- Fill out this form and make a copy of the completed form for your records.
- Take or mail the completed form to the appellate division clerk's office. It is a good idea to take or mail an extra copy to the clerk and ask the clerk to stamp it to show that the original has been filed.

You fill in the name and street address of the court that issued the judgment or order you are appealing:

Superior Court of California, County of

You fill in the number and name of the trial court case in which you are appealing the judgment or

Trial Court Case Number:

Trial Court Case Name:

The People of the State of California v.

You fill in the appellate division case number (if you know it):

State

n
ı

a. Name of appellant (the party who is filing this appeal):

Appellate Division Case Number:

Street address:

Phone:

Street

Mailing address (if different):

Street

E-mail:

E-mail:

b. Appellant's lawyer (skip this if the appellant does not have a lawyer for this appeal):

Name: Street address:

Street

Mailing address (if different):

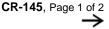
Phone:

State Bar number:

Zip

State

154



Appellate Division Case Name:	Appellate Division Case Number:
On (fill in the date): in the box on page 1 of this form.	I/my client filed a notice of appeal in the trial court case identified
3 By signing and filing this form, I abandon/my	varient abandons that appeal.
Date:	

Type or print your name

Signature of appellant or attorney

TO BE FILED IN THE COURT OF APPEAL

COURT OF APPEAL	APPELLATE DISTRICT	, DIVISION	COURT OF APPEAL CASE NUMBER:
ATTORNEY OR PARTY WITHOUT ATTORNEY:	STATE BAR NO:		SUPERIOR COURT CASE NUMBER:
NAME:			GOVERNORM OF THE TRANSPORM
FIRM NAME:			
STREET ADDRESS:			
CITY:	STATE:	ZIP CODE:	FOR COURT USE ONLY
TELEPHONE NO.:	FAX NO.:		
E-MAIL ADDRESS:			
ATTORNEY FOR (name):			
APPELLANT:			
RESPONDENT:			
APPELLATE	ION FOR APPOINTME ATTORNEY FOR CHIL ules of Court, Rule 5.661	.D	

INSTRUCTIONS—READ CAREFULLY

- · Read the entire form before completing any items.
- · This form must be clearly handprinted in ink or typed.
- Complete all applicable items in the proper spaces. If you need additional space, add an extra page and check the "Additional pages attached" box on page 2.
- If you are filing this form in the Court of Appeal, file the original and 4 copies.
- · If you are filing this form in the California Supreme Court, file the original and 10 copies.
- · A copy must be served on the local district appellate project.
- · Notify the clerk of the court in writing if you change your address after filing your form.

Individual Courts of Appeal or the Supreme Court may require documents other than or in addition to this form. Contact the clerk of the reviewing court for local requirements.

ΑF	PPELLATE CASE TITLE:	COURT OF APPEAL CASE NUMBER:
1.	Trial counsel, court-appointed guardian ad litem for the child under rule 5.662, or the child a. Name: b. I am the trial counsel guardian ad litem child c. Address:	ld in the above-captioned case:
	o. Address.	
	d. Telephone number:	
2.	I recommend that an appellate attorney be appointed for the child in this case.	
3.	The child's best interests cannot be protected without the appointment of counsel on app that apply):	peal for the following reasons (check all
	 a An actual or potential conflict exists between the interests of the child and the i b The child did not have an attorney serving as his or her guardian ad litem in the 	-
	c. The child is of a sufficient age or development such that he or she is able to ur and	
	(1) The child expresses a desire to participate in the appeal; or	
	 (2) The child's wishes differ from his or her trial counsel's position. d. The child took a legal position in the trial court adverse to that of one of his or legal position in the child took a legal position in the trial court adverse to that of one of his or legal position. 	her siblings, and an issue has been raised
	in an appellant's opening brief regarding the siblings' adverse positions. e The appeal involves a legal issue regarding a determination of parentage, the	
	rights, privileges identified in division 8 of the Evidence Code, consent to treatr f. Postjudgment evidence completely undermines the legal underpinnings of the	juvenile court's judgment under review,
	and all parties recognize this and express a willingness to stipulate to reversal	
	g The child's trial counsel or guardian ad litem, after reviewing the appellate brie contained in the respondents' briefs do not adequately represent or protect the	
	h. The existence of any other factors relevant to the child's best interests (specify	<i>(</i>):
₽.	State the facts that support your recommendation:	
		Additional pages attached
	eclare under penalty of perjury under the laws of the State of California that the foregoing e stated on my information and belief, and as to those matters, I believe them to be true.	is true and correct, except for matters that
Dat	te:	
	(TYPE OR PRINT NAME)	(SIGNATURE OF APPLICANT)

APPELLATE CASE TITLE:	COURT OF APPEAL CASE NUMBER:

PROOF OF SERVICE

I served a copy of the foregoing *Recommendation for Appointment of Appellate Attorney for Child* on the following by personally delivering a copy to the person served, OR by delivering a copy to a competent adult at the usual place of residence or business of the person served and thereafter mailing a copy by first-class mail to the person served at the place where the copy was delivered, OR by placing a copy in a sealed envelope and depositing the envelope directly in the United States mail with postage prepaid or at my place of business for same-day collection and mailing with the United States mail, following our ordinary business practices with which I am readily familiar:

- 1. District appellate project
 - a. Name and address:
 - b. Date of service:
 - c. Method of service:
- 2. Other
 - a. Name and address:
 - b. Date of service:
 - c. Method of service:

(California Rules of Court, Rule 5.661)

_	TO DE FIELD IN THE GOOK! OF ALL EACH	- 01-01
С	OURT OF APPEAL APPELLATE DISTRICT, DIVISION	COURT OF APPEAL CASE NUMBER:
NA FIF ST CIT TE	TORNEY OR PARTY WITHOUT ATTORNEY: STATE BAR NO.: ME: RM NAME: REET ADDRESS: TY: STATE: FAX NO.: MAIL ADDRESS: TORNEY FOR (name):	SUPERIOR COURT CASE NUMBER(S):
С	case Name: In re , person(s), coming under the juvenile court law	
	APPELLANT: RESPONDENT:	
	APPLICATION FOR EXTENSION OF TIME TO FILE BRIEF (JUVENILE DELINQUENCY CASE)	
 2. 3. 	I (name): request that the time to file (check appellant's opening brief (AOB) respondent's brief (RB) combined respondent's brief (RB) and appellant's opening brief (AOB) (see rule combined appellant's reply brief (ARB) and respondent's brief (RB) (see rule 8. appellant's reply brief (ARB) now due on (date): have	e 8.216) 216)
4.	The last brief filed by any party was: AOB RB RB and AO filed on (date):	B ARB and RB
5.	The record in this case is: Volumes (#) Pages (#) Date filed Clerk's Transcript: Reporter's Transcript: Augmentation/Other:	
6.	The juvenile was adjudicated a ward of the court based on commission of the following	g offense(s):
7.	The disposition followed <i>(check one):</i> a contested hearing an admission	

APPELLANT:	COURT OF APPEAL CASE NUMBER:
RESPONDENT:	
8. The court imposed the following disposition:	
9. The reasons that I need an extension to file this brief are stated below.	
on a separate declaration. You may use <i>Attached Declaration</i>	ion (Court of Appeal) (form APP-031) for this purpose.
(Please specify; see Cal. Rules of Court, rule 8.63, for factors us	
(Frease specify, see Gal. Traies of Goart, rule 6.65, for factors as	ed in determining whether to grant extensions).
10. A proof of service of this application on all other parties is attached	ed (see Cal. Rules of Court, rule 8.412(e)). You may use <i>Proof of</i>
Service (Court of Appeal) (form APP-009) or Proof of Electronic	
I declare under penalty of perjury under the laws of the State of Calif	ornia that the information above is true and correct.
Date:	
	•
(TYPE OR PRINT NAME)	(SIGNATURE OF PARTY OR ATTORNEY)
Order on Application is below	On a concrete decument
Order on Application is below	on a separate document
ORE	DER
EXTENSION OF TIME IS:	
Granted to (date):	
Date:	
	(SICNATURE OF RESIDING HISTORY
	(SIGNATURE OF PRESIDING JUSTICE)

COURT OF APPEAL	APPELLATE DISTRICT, DIVISION	COURT OF APPEAL CASE NUMBER:
NAME: FIRM NAME:	STATE BAR NO.:	SUPERIOR COURT CASE NUMBER(S):
STREET ADDRESS: CITY: TELEPHONE NO.: E-MAIL ADDRESS: ATTORNEY FOR (name):	STATE: ZIP CODE: FAX NO.:	
Case Name: In re	, person(s), coming under the juvenile court law	
APPELLANT: RESPONDENT:		
I .	(TENSION OF TIME TO FILE BRIEF E DEPENDENCY CASE)	
	of (RB) and appellant's opening brief (AOB) (see rule brief (ARB) and respondent's brief (RB) (see rule 8.2	8.216)
 I have have not I have received no previous extensions to fil the following previous exten 		
(number of extensions):	extensions from the court totaling (total number	er of days):
Did the court mark any prev 4. The last brief filed by any party wa filed on (date):		No ARB and RB
5. The record in this case is: Clerk's Transcript: Reporter's Transcrip Augmentation/Other		
a. section 360 (declaration	ion 300 jurisdictional findings	

	APPELLANT:	COURT OF APPEAL CASE NUMBER:			
R	ESPONDENT:				
6. c	. Section 366.28				
6. c d					
7. Ţ ┌	The reasons that I need an extension to file this brief are stated:				
	below. on a separate declaration. You may use <i>Attached Declaration (Court of Appeal)</i> (form APP-031) for this purpose.				
L	on a separate declaration. For may use Attached Declaration (Court of Appeal)	nominal outplot the purpose.			
	Please specify; see Cal. Rules of Court, rule 8.63, for factors used in determining when xceptional showing of good cause is required in cases subject to rule 8.416.)	ther to grant extensions. Note that an			
	proof of service of this application on all other parties is attached (see Cal. Rules of C				
S	Service (Court of Appeal) (form APP-009) or Proof of Electronic Service (Court of Appe	eal) (form APP-009E) for this purpose.			
l decl	lare under penalty of perjury under the laws of the State of California that the informati	on above is true and correct.			
		2 2 2 2 2 2 2 2			
Date:	·				
	<u> </u>				
	(TYPE OR PRINT NAME)	SIGNATURE OF PARTY OR ATTORNEY)			
	Order on Application is below on a separate docur	ment			
	ORDER				
UNDEN					
EXTE	ENSION OF TIME IS:				
	Granted to (date):				
	Denied				
Date:	r				
	(SIGNAT	URE OF PRESIDING JUSTICE)			

ATTOR	RNEY OR PARTY WITHOUT ATTORNEY:	STATE BAR NO.:		FOR COURT USE ONLY	
NAME	:				
FIRM I	NAME:				
STREE	ET ADDRESS:				
CITY:		STATE:	ZIP CODE:		
TELEF	PHONE NO.:	FAX NO.:			
E-MAII	L ADDRESS:				
ATTO	RNEY FOR (name):				
SUP	ERIOR COURT OF CALIFORNIA, COUN	ITY OF			
	EET ADDRESS:				
MAILI	ING ADDRESS:				
CITY A	AND ZIP CODE:				
В	RANCH NAME:				
CAS	E NAME:				
то	FICE OF INTENT TO FILE WRIT REVIEW ORDER DESIGNATIN A DEPENDENT CHILD AFTER (California Rule	G OR DENYING SI	PECIFIC PLACEMENT PARENTAL RIGHTS	CASE NUMBER:	
1	NOTICE The juvenile court has ordered or denied a specific placement for this child. If you want an appeals court to review the juvenile court's decision, you must first tell the juvenile court by filing a Notice of Intent. You may use this form as your Notice of Intent. In most cases, you have only 7 days from the court's placement decision to file a Notice of Intent. Please see page 2 for your specific deadline for filing this form.				
1. P	etitioner's name:				
2. P	etitioner's address:				
3. P	etitioner's phone number:				
4. P	Petitioner is				
а	. child's caretaker (specify dat	es in your care):			
b	=	,			
С					
d					
е		hild or interest in the c	ase):		
5. C	Child's name:		Child's date of birth:		
6. a	. On <i>(date):</i> section 366.26.	the juvenile	e court terminated parental	rights under Welfare and Institutions Code	
b		e in, be retained in, or acement order or the	be removed from a specific	der or denied a specific placement request c placement. Petitioner intends to file a writ ent request made by the court on that date	
Date					
Date	•				
	(TYPE OR PRINT NAME)		(SIGNATURE C	F PETITIONER CHILD'S ATTORNEY)	
	The <i>Notice of Intent to File Writ Pe</i> filed on behalf of the child, by the c			to file the writ petition, or, if it is to be form for more information.	
	PLEASE READ THE BA	ACK OF THIS FORM	FOR IMPORTANT INFORI	MATION AND DEADLINES	

Form Adopted for Optional Use Judicial Council of California JV-822 [Rev. January 1, 2017]

NOTICE OF INTENT TO FILE WRIT PETITION AND REQUEST FOR RECORD TO REVIEW ORDER DESIGNATING OR DENYING SPECIFIC PLACEMENT OF A DEPENDENT CHILD AFTER TERMINATION OF PARENTAL RIGHTS

Welfare and Institutions Code, § 366.28 Cal. Rules of Court, rule 8.454; www.courts.ca.gov

HOW DO I CHALLENGE THE COURT'S PLACEMENT DECISION AFTER TERMINATION OF PARENTAL RIGHTS?

- File this *Notice of Intent to File Writ Petition and Request for Record* in the juvenile court within the time listed below in the next box. This will let the court know you intend to file a writ petition, and the court will prepare the record.
- You will be notified after the record is filed in the Court of Appeal, and you will get a copy of the record. You have 10 days after the record is filed in the Court of Appeal to file and serve your writ petition.
- You may use the optional Judicial Council form JV-825 to complete your writ petition, or, if you have an attorney, your attorney can write the writ petition for you.
- After you file a writ petition in the Court of Appeal you must send a copy of the petition to all of the parties in the case, to the child's CASA volunteer, to the child's present caregiver, and to any de facto parent who has standing to participate in the juvenile court proceedings.

SEE CAL. RULES OF COURT, RULES 8.454-8.456

WHEN DO I HAVE TO FILE MY NOTICE OF INTENT TO FILE WRIT PETITION AND REQUEST FOR RECORD?

- If you were present when the court granted or denied the specified placement, you must file the *Notice of Intent* within 7 days from the date the court granted or denied the specified placement.
- If you were not present in court but were given notice by mail of the court's decision to grant or deny the specified placement, you must file the *Notice of Intent* within 12 days from the date the clerk mailed the notification.
- If the order granting or denying the specific placement was made by a referee not acting as a temporary judge, you must file the *Notice of Intent* within 17 days from the date the court set the hearing.

SIGNATURE ON NOTICE OF INTENT

- Must be signed by the person who intends to file the writ petition, or
- If petition will be filed on behalf of a child, by the child's attorney, or
- The reviewing court may waive this requirement for good cause on the basis of a declaration by the attorney of record explaining why the party could not sign the notice. (Cal. Rules of Court, rule 8.450(e)(3).)

COURT OF APPEAL	APPELLATE DISTRICT, DI	VISION COURT OF APPEAL CASE NUMBER (Court will provide):
		FILE STAMP
In re the Matter of:		
(Name and date of birth of s	ubject child or children)	
Petition		
v. Superior Court of California,		
		Superior Court No.
		Superior Court No.
Respond	dent	Related Appeal Pending
Real Party in	Interest	Appellate Court No.
		PETITION FOR EXTRAORDINARY WRIT (California Rules of Court, Rules 8.452, 8.456)
STAY REQUESTED (s	ee item 11).	

INSTRUCTIONS—READ CAREFULLY

- · Read the entire form before completing any items.
- This petition must be clearly handprinted in ink or typed.
- Complete all applicable items in the proper spaces. If you need additional space, add an extra page and mark the additional page box.
- If you are filing this petition in the Court of Appeal, file the original and 4 copies.
- If you are filing this petition in the California Supreme Court, file the original and 10 copies.
- · Notify the clerk of the court in writing if you change your address after filing your petition.

Individual Courts of Appeal or the Supreme Court may require documents other than or in addition to this form. Contact the clerk of the reviewing court for local requirements.

C	ASE NAME:	CASE NUMBER:
1.	This Petition for Extraordinary Writ (Juvenile Dependency) is filed on behalf of petitioner a. Name: b. Address:	r.
	c. Phone number: d. E-mail:	
2.	Petitioner is the a child	nent o to child or interest in the case):
3.	The Petition for Extraordinary Writ (Juvenile Dependency) pertains to the following child (specify number of children): a. Name of child: Child's date of birth: b. Name of child: Child's date of birth: c. Name of child: Child's date of birth: d. Name of child: Child's date of birth:	l or children
4.	Continued in Attachment 3. This petition seeks extraordinary relief from the order of (name):	
	 a. setting a hearing under Welfare and Institutions Code section 366.26 to conside guardianship, or another planned permanent living arrangement. OR b. designating a specific placement after a placement order under Welfare and In OR c. other (specify): 	
5.	The challenged order was made on (date of hearing):	
6.	The order was erroneous on the following grounds (specify):	
7.	 a. Supporting documents are attached. b. Because of exigent circumstances, supporting documents are not attached (existence). 	explain):
8.	Summary of factual basis for petition (Petitioner need not repeat facts as they appear in specific portion of the record, its significance to the grounds alleged, and disputed aspection of the record, its significance to the grounds alleged, and disputed aspection of the record, its significance to the grounds alleged, and disputed aspection of the record, its significance to the grounds alleged, and disputed aspection of the record, its significance to the grounds alleged, and disputed aspection of the record, its significance to the grounds alleged, and disputed aspection of the record, its significance to the grounds alleged, and disputed aspection of the record, its significance to the grounds alleged, and disputed aspection of the record, its significance to the grounds alleged, and disputed aspection of the record, its significance to the grounds alleged, and disputed aspection of the record, its significance to the grounds alleged aspection of the record, its significance to the grounds alleged aspection of the record of the reco	
		Additional pages attached.

CASE NAME:	CASE NUMBER:
 9. Points and authorities in support of the petition are attached (number of pages attached) 10. Petitioner requests that this court direct the trial court to (check all that apply): a Vacate the order for hearing under section 366.26. b Vacate the order designating a specific placement after termination of paren 	
c. Remand for hearing. d. Order that reunification services be provided continued. e. Order visitation between the child and petitioner. f. Return or grant custody of the child to petitioner. g. Terminate dependency. h. Other (specify):	tal rights under section 500.25.
 Petitioner requests a temporary stay pending the granting or denial of the petitiona. Hearing date (must specify): Reasons for stay (specify): 	on for extraordinary writ.
	Additional pages attached.
12. Total number of pages attached: 13. I am the petitioner attorney for petitioner.	
declare under penalty of perjury under the laws of the State of California that the foregoing are stated on my information and belief, and as to those matters, I believe them to be true	
Date:	
(TYPE OR PRINT NAME) (SIGNATUR	RE OF PETITIONER ATTORNEY)
Address:	

Name:	MC-	-275
Address:		
CDC or ID Number:		
	(Court)	

Petitioner		_
	VS.	
Respondent		

PETITION FOR WRIT OF HABEAS CORPUS

No.

(To be supplied by the Clerk of the Court)

INSTRUCTIONS—READ CAREFULLY

- If you are challenging an order of commitment or a criminal conviction and are filing this petition in the Superior Court, you should file it in the county that made the order.
- If you are challenging the conditions of your confinement and are filing this petition in the Superior Court, you should file it in the county in which you are confined.
- Read the entire form before answering any questions.
- This petition must be clearly handwritten in ink or typed. You should exercise care to make sure all answers are true and correct. Because the petition includes a verification, the making of a statement that you know is false may result in a conviction for perjury.
- Answer all applicable questions in the proper spaces. If you need additional space, add an extra page and indicate that your answer is "continued on additional page."
- If you are filing this petition in the superior court, you only need to file the original unless local rules require additional copies. Many courts require more copies.
- If you are filing this petition in the Court of Appeal in paper form and you are an attorney, file the original and 4 copies of the petition and, if separately bound, 1 set of any supporting documents (unless the court orders otherwise by local rule or in a specific case). If you are filing this petition in the Court of Appeal electronically and you are an attorney, follow the requirements of the local rules of the court for electronically filed documents. If you are filing this petition in the Court of Appeal and you are *not* represented by an attorney, file the original and one set of any supporting documents.
- If you are filing this petition in the California Supreme Court, file the original and 10 copies of the petition and, if separately bound, an original and 2 copies of any supporting documents.
- Notify the Clerk of the Court in writing if you change your address after filing your petition.

Approved by the Judicial Council of California for use under rule 8.380 of the California Rules of Court (as amended effective January 1, 2007). Subsequent amendments to rule 8.380 may change the number of copies to be furnished to the Supreme Court and Court of Appeal.

Th	is petition concerns:
	A conviction Parole
	A sentence Credits
	Jail or prison conditions Prison discipline
	Other (specify):
1.	Your name:
2.	Where are you incarcerated?
3.	Why are you in custody? Criminal conviction Civil commitment
	Answer items a through i to the best of your ability.
	a. State reason for civil commitment or, if criminal conviction, state nature of offense and enhancements (for example, "robbery with use of a deadly weapon").
	b. Penal or other code sections:
	c. Name and location of sentencing or committing court:
	d. Case number:
	e. Date convicted or committed:
	f. Date sentenced:
	g. Length of sentence:
	h. When do you expect to be released?
	i. Were you represented by counsel in the trial court? Yes No If yes, state the attorney's name and address:
1	What was the LAST plea you entered? (Check one):
т.	Not guilty Guilty Nolo contendere Other:
_	
5.	If you pleaded not guilty, what kind of trial did you have?
	Jury Judge without a jury Submitted on transcript Awaiting trial

6	GRO	UNDS	FOR	RFI	IFF

Ground 1: State briefly the ground on which you base your claim for relief. For example, "The trial court imposed an illegal enhancement." (If you have additional grounds for relief, use a separate page for each ground. State ground 2 on page 4. For additional grounds, make copies of page 4 and number the additional grounds in order.)

a. Supporting facts:

Tell your story briefly without citing cases or law. If you are challenging the legality of your conviction, describe the facts on which your conviction is based. *If necessary, attach additional pages*. CAUTION: You must state facts, not conclusions. For example, if you are claiming incompetence of counsel, you must state facts specifically setting forth what your attorney did or failed to do and how that affected your trial. Failure to allege sufficient facts will result in the denial of your petition. (See *In re Swain* (1949) 34 Cal.2d 300, 304.) A rule of thumb to follow is, *who* did exactly *what* to violate your rights at what time *(when)* or place *(where)*. (*If available, attach declarations, relevant records, transcripts, or other documents supporting your claim.)*

Supporting cases, rules, or other authority (optional):
 (Briefly discuss, or list by name and citation, the cases or other authorities that you think are relevant to your claim. If necessary, attach an extra page.)

7.	Ground 2 or Ground	(if applicable):

a. Supporting facts:

b. Supporting cases, rules, or other authority:

8.		you appeal from the conviction, sentence, or commitment? Yes No If yes, give the following information: Name of court ("Court of Appeal" or "Appellate Division of Superior Court"):
	b.	Result: c. Date of decision:
	d.	Case number or citation of opinion, if known:
	e.	Issues raised: (1)
		(2)
		(3)
	f.	Were you represented by counsel on appeal? Yes No If yes, state the attorney's name and address, if known
9.	Dic	you seek review in the California Supreme Court? Yes No If yes, give the following information:
	a.	Result: b. Date of decision:
	c.	Case number or citation of opinion, if known:
	d.	Issues raised: (1)
		(2)
		(3)
10		our petition makes a claim regarding your conviction, sentence, or commitment that you or your attorney did not make on peal, explain why the claim was not made on appeal:
11		ninistrative review: If your petition concerns conditions of confinement or other claims for which there are administrative remedies, failure to exhaus administrative remedies may result in the denial of your petition, even if it is otherwise meritorious. (See <i>In re Muszalski</i> (1975)
		52 Cal.App.3d 500.) Explain what administrative review you sought or explain why you did not seek such review:
	b.	Did you seek the highest level of administrative review available? Yes No Attach documents that show you have exhausted your administrative remedies.

12.			nan direct appea any court?	have you filed any other petitions, applications, or motions with respect to this conviction, commitment, or Yes If yes, continue with number 13. No If no, skip to number 15.
13	a.	(1)	Name of court:	
		(2)	Nature of proce	eding (for example, "habeas corpus petition"):
		(3)	Issues raised:	(a)
				(b)
		(4)	Result (attach o	der or explain why unavailable):
		(5)	Date of decisio	
	b.	(1)	Name of court:	
		(2)	Nature of proce	eding:
		(3)	Issues raised:	(a)
				(b)
		(4)	Result (attach	rder or explain why unavailable):
		(5)	Date of decisio	
	c.	Foi	r additional prior	petitions, applications, or motions, provide the same information on a separate page.
14.	If a	ny of	f the courts liste	in number 13 held a hearing, state name of court, date of hearing, nature of hearing, and result:
15.			any delay in the 2d 300, 304.)	discovery of the claimed grounds for relief and in raising the claims in this petition. (See <i>In re Swain</i> (1949)
16.	Are	e you	presently repre	ented by counsel? Yes No If yes, state the attorney's name and address, if known:
17.	Do	you	have any petitio	, appeal, or other matter pending in any court? Yes No If yes, explain:
18.	lf th	nis pe	etition might law	ally have been made to a lower court, state the circumstances justifying an application to this court:
the	fore	egoir		the petitioner in this action. I declare under penalty of perjury under the laws of the State of California that distatements are true and correct, except as to matters that are stated on my information and belief, and as em to be true.
Dat	e:			
				(SIGNATURE OF PETITIONER)